Singer 42-5

Form 8898—Revised August, 1929 PRINTED IN U. S. A.

LIST of PARTS



MACHINE No. 42-5

水米 A TRADE MARK OF

THE SINGER MANUFACTURING COMPANY

INSTRUCTIONS FOR OILING

To ensure easy running and prevent unnecessary wear of the parts which are in movable contact, the machine requires oiling and when in continuous use, "TYPE B" or "TYPE D" OIL, sold only by Singer Sewing Machine Company, should be a pplied at least twice each day to all oil holes marked "OIL", as instructed in Form 7919.

"TYPE D" OIL is stainless.

COPYRIGHT, U. S. A.,
1917, 1918, 1920, 1921, 1922, 1923 AND 1929
BY THE SINGER MANUFACTURING COMPANY
ALL RIGHTS RESERVED FOR ALL COUNTRIES

INDEX

								PAGI
Accesso	RIES						 	 . 13
BINDER ((Adjust	ABLE) No.	36344			 	 . 1
"	"		"	120061			 	 . 14
"	46	•	"	120247			 	 . 14
"	"		"	120248			 	 . 14
BINDERS	ON SHA	NK.					 	 . 1
Bobbin '	Winder	No.	5762	3			 	 . 13
46	"	"	27549). 			 	 . 18
"	"	"	41449				 	 . 19
CORDER	(Adjust	ABLE	E) No.	28329)		 	 . 10
"			"	120207	7		 	 , 16
For Cov	ERING (CORD	with	THIN I	EATH	ER	 	 . 10
Hemmer	з он Ѕн	ANK.					 	 . 10
Knee Li	FTER P.	ARTS	(Pow	ER TAB	LE)		 	 . 19
44	"	**	(Stan	ъ)			 	 . 20
MACHINI	E No. 42	2-5	` 				 	 . 1
Numeric	CAL LIST	or l	Parts				 	 . 2
OBSOLET								
Piping A	ТТАСНИ	ENTS	3. :1.:				 	 . 1
Presser	FEET		· · · · · ·				 	. 1
Stand (1								
TRIMMIN								

INSTRUCTIONS FOR ORDERING

In ordering from this list, use ONLY the part NUMBER in the FIRST column.

The number stamped on a Sewing Machine part is in every case the number of the single part only.

Every combination of parts sent out as such has its specific number, which, although not stamped on the parts, must be used when ordering the combination.

Each number always indicates the SAME PART in whatever list it appears, or for whatever machine.

The letters after some of the numbers indicate the style of finish only, as follows:

A.—Hardened, Polished, Nickel Plated and Buffed B.—Polished, Nickel Plated and Buffed C.—Hardened Only

D—Polished Only
E—Soft, Not Polished
F—Hardened and Polished

H-Blued

-Nickel Plated Only

K-Hardened and Nickel Plated

L—Brass Plated

M-Oxidized

P—Japanned

R—Merlized

T—Copper Plated

T. A.—Hardened, Polished, Copper and Nickel Plated and Buffed.

and Buffed.

T. B.—Copper and Nickel Plated and Polished.
T. J.—Copper and Nickel Plated Only.
T. K.—Hardened, Copper and Nickel Plated.
T. M.—Copper Plated and Oxidized.
T. L.—Copper and Brass Plated.
U.—Zinc Plated
V. Silvas Plated

V—Silver Plated W—Polished and Nickel Plated

Z—Chromium Plated

These letters MUST BE USED when they appear in the list; and AFTER the number as in the list.

In this series:

1 to 1500 and 50001 to 51500 are Screw Numbers.

1501 to 1800 and 51501 to 51800 are Nut Numbers.

1801 to 2000 and 51801 to 52000 are Roller Numbers.

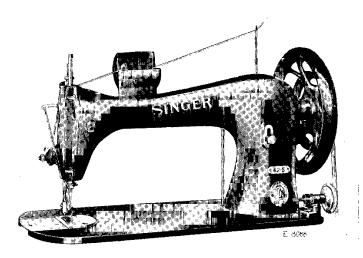
2001 to 50000 and 52001 and upward are numbers of Machine Parts.

The figures in the second column refer only to the plates, illustrating the parts, and are NOT TO BE USED in ordering.

Parts marked with an asterisk (*) are furnished only when repairs are made at factory.

LIST OF PARTS COMPLETE

FOR



MACHINE No. 42-5

CYLINDER SHUTTLE, DROP FEED, ALTERNATING **PRESSERS**

NO.	PLATE		NAME
*5801		Arm	with 4448 and 4449
2002	3636	"	Dowel Pin
4448	695	"	Oil Tube for intermediate bearing
123E	691	"	Screw
6178	3628	"	Shaft for 3011
6179	3628	"	" " 5977
*13257		44	" " 6179 with 3032 and 8184
3005	3629	"	" Bushing (back)
448c	691	"	" " Set Screw
*4449		"	" " (front)
144p	691	44	" Screw
4288	3629	44	Side Cover
286p	692	"	" " Thumb Screw
5811	695	"	Spool Pin and Thread Eyelet
8879	7801	**	" Washer (cloth)

NO.	PLATE	NAME
3011	3628	
3011	0020	Balance Wheel (two speed) 3 in. and 5 in.
5977	2000	pulleys, with two 448c
	3628	Balance Wheel (two speed) for 5981
448c *5992	691	bet berew
		Bed with two 3016 and six 3021
3016	3630	Bed Hinge complete, Nos. 3017, 3018 and 3020
3017		Bed Hinge (half butt) for 5992
3018		" " wood table
3020	3641	" - " Pin
3021	3636	" " Rivet
5969	3630	Crank Connecting Rod with 4349 and
		two 158E
*4349		Crank Connecting Rod Can
158E	691	" " " Screw
565c	7808	" " Hinge Screw
1513л	693	" " " Nut.
5978	3635	Driving Flange with two 435c
5979	3632	" " Latch
136г	691	" " Hinge Screw
5980	3632	" " Spring
330p	692	" " Screw
435c	691	" Set Screw
5993		Driving Flange complete, Nos. 136F, 330D
0000		and 5978 to 5980
13254	7807	Face Plate
13255		" " 13254 with 2105
13256		Face Plate complete, Nos. 448c, 2127,
10200		5797, 5989, 5991, 13255, 56870 and
		two 233b
175p	691	Face Plate Screw
56870	7808	" " Thread Guard
233ъ	691	" " " Carrow
∠აა⊅ 5839	3630	Screw
313c		Feed Bar
	692	Screw Centre
1519ј	693	Nut
3032	3629	Cam with 440c
446c	691	Det Berew
3033	3632	Connecting Link
375c	692	
1518E	693	Nut.
8190	3631	" Dog
8196	3647	"
5840	3647	" 12 teeth, for canvas work
5899	3618	" "
8153	7796	<i>" " </i>
13252	3647	" " 14 teeth (18 teeth to the inch)
		for leather

NO.	PLATE	NAME
191c	691	Feed Dog Screw
3037	3629	" Forked Connection
375c	692	" " Hinge Screw
1518E	693	" Forked Connection Hinge Screw Nut
5996	3630	" Lifting Rock Shaft
5997	3630	" " " Crank Fork with
0001	0000	157E
157E	691	Feed Lifting Rock Shaft Crank Fork Clamping Screw
8154	3630	Feed Lifting Rock Shaft Crank with 1813 and two 1186E
1186E	3636	Feed Lifting Rock Shaft Crank Clamping
1100-		Screw
1813	693	Feed Lifting Rock Shaft Crank Roller and Stud
3039	3632	Feed Regulator
	3632	" " Hinge Screw
, 818n		" " Thumb Screw
3042	3628	" Rock Shaft
56880		Feed Rock Shaft complete, Nos. 3042 and
*		29633
23633	7808	Feed Rock Shaft Crank with 157J
2049	3632	1111
157л		bet belew
3040		" " Screw Centre
1513յ		1140
25868	3637	Guide
7471	3641	" Thumb Screw
3126	3633	" Bar
56752		" " 3126 with 2361 and two 2362
56844		" 56752 with 337p and 3137
4730		Guide Bar complete, Nos. 810p, 810e, 3134, 4723, 4897, 56844 and three 404p
4854	3633	Guide Bar Driving Crank with 1862 and
		3131
1862	3633	
3131	3633	
3094	3633	" " " Wedge
690:	е 691	" " " " Adjusting
		Screw
4723	3633	Guide Bar Lifting Bracket
404		
2058	3630	<u> </u>
3133	3632	
5156	000=	1823
641	е 691	
		Screw

		· ·
NO.	PLAT	E NAME
1823	693	Lifting Presser Bar Bracket Roller and
		Stud
8191	3631	Lifting Presser Bar Lifter
598	c 691	001017
4725	695	" " Lifting Bracket
4726	695	" " " Guide
		Pin
32675	7808	Lifting Presser Bar Spring
2070	3632	" " " Washer
5816	3631	" Foot
1931	b 691	" " Screw
5981		Loose Wheel Attachment complete, Nos.
		5977 and 5993
4264	3630	Needle Bar
*4898	3633	" Connecting Link with 390m
56764		" " " 4898 with
	-	15472
390ı	692	Needle Bar Connecting Link Adjusting
4		Screw
15472	3633	Needle Bar Connecting Stud with 155c
1550	691	" " Set Screw
4265		" Clamp with 196r
4865	3632	Needle Clamp complete, Nos. 651p, 4265
		and 4266
4266	3632	Needle Clamp Thread Guide
651r	692	" " " Screw
196 _F	3632	" " Screw
5778	3629	Oil Cup
5779	695	" " Pad (felt)
211p	692	" " " Screw
7071	695	" " " Washer
135p	691	" " Screw
5780	695	" " Thread Eyelet
5781		Oil Cup complete, Nos. 211p, 5778 to 5780
		and 7071
*5970	3629	Oscillating Rock Shaft with 11165
8163		" " 5970 with 635c.
		1513j and 56812
3052	3629	Oscillating Rock Shaft Hinge Pin
56812		" " " " 3052
		with 1513j
1513л	693	Oscillating Rock Shaft Hinge Pin Nut.
635c	692	" " " " Screw
		Bearing
1513ј	693	Oscillating Rock Shaft Hinge Pin Screw
		Bearing Nut
11165	695	Oscillating Rock Shaft Oil Pad
8166	3630	" Shaft

NO. PLAT	
5917 3634	
453c 692	set screw
5999 —	Crank
6000 3632	453c, 1513j, 1885 and 5999
2049 3632	Oscillating Shaft Crank Pin
453c 692	" " Set Screw
1885 693	" " Roller with 190p,
	1054c and 5968
190р 691	Oscillating Shaft Crank Roller Cap Screw
5968 3632	
	Washer
1054c 3632	Oscillating Shaft Crank Roller Screw Stud
1513л 693	<i>""""""""</i> "
	Nut
262j 692	Pressure Regulating Thumb Screw
14535 685	
13258 7809	" Cylinder
13259 ——	" " 13258 with 773F and
	13264
13266 7808	Shuttle Cylinder Hinge Pin
13261 7808	" " Totab
229р 7808	Laten
13262 7809	ocrew
13263 ——	Shuttle Frame
773F 692	Shuttle Tension Regulating Screw
12004 7000	" " Spring
13265 7809 3 37 6	Shuttle (cylinder) 2½ in. diam., complete,
357 6 ⁸⁰⁹	Nos. 13259, 13263, 13266 and 14535
- ,	
5833 3634 2022 3634	Shuttle Driver
5848 3635	FIII
5939 3635	nace back
5842 3634	Spring
933p 3634	Rest Fin
5965 3634	Screw
5843 3635	Steady Pin
8193	Body
9199	0043 With 5842, 5844.
	5845 and two each 219p, 934j and 5965
5844 3636	Shuttle Race Cap (left)
5845 3636	(right)
219p 691	Screw (large)
934ј 3636	(smail)
5841 ——	Shuttle Race complete, Nos. 933D, 5848,
	5939 and 8193
5943 3635	Shuttle Race Frame with 5944
575E 3636	" " Clamping Screw
8898-2	

NO. PLATE	NAME
5944 3636	Shuttle Race Frame Steady Pin
141p 3636	" " Screw
5945	" Slide
5946 3635	Shuttle Race Slide complete, Nos. 5945,
	5947 and two 725E
5947 3635	Shuttle Race Slide Spring
725E 3636	" " " Screw
1560c 693	Tension Regulating Thumb Nut
2103 685	" Spring
817c 693	" Stud
448c 691	" Set Screw
2105 3636	" Thread Guard
5983 3636	" Washer (felt)
5984 3636	" (steel)
5795 3636	" Wheel with 5796
*5796	" "Flange
5797 ——	Tension complete (wheel) Nos. 817c,
	1560c, 2103, 5795 and two each 5983
	and 5984
12296 3636	Thread Eyelet (side of arm)
2455 685	" Retainer Disc
1562л 693	neguating Indiability.
418р 693	belew blud
10141 685	Spring
5989 ——	Thread Retainer complete, Nos. 418p,
	1562j, 10141 and two 2455
*8184	Thread Take-up Cam
5793 3635	olot willi troc
3012 3636	" " Pin
446c 691	" Lever with 1819
*5758 3635 8159 ——	" " 5758 with 1088c
1088c 3636	" " Hinge Screw
1819 693	" " Roller and Stud
5991 3636	" " Spring
2127 3636	" " Regulator Plate
233р 691	
	Screw
8192 3631	Throat Plate for 8190
8197 —	" " Body
8198 3647	" " Needle Hole Strip
401E 7801	" " " Screw
8199 3647	Throat Plate complete for 8196, Nos. 8197,
	8198 and two 401E
5862 3618	Throat Plate for 5899
5865	" Body
5866 3618	" Needle Hole Strip
	-

NO.	PLATE			NAM	Œ		
401 E	7801	Throat	Plate N	Veedle 1	Hole St	trip Scr	ew
5867	3618	Throat					
		5865,	5866 a	nd two	401E.		
5880		Throat	Plate E	Body			
5853		"	" N	Veedle 1	Hole St	trip	
401 E	7801	"	"	66	44		œw
5881	3647	Throat	Plate	comple	ete for	5840,	Nos.
5759	3640	Throat					
742r	692	Throat :					
3134	3633	Vibratii					
2361	3633	"	· "	"		Brack	
2362	3633	"	46	**	"	44	Rivet
810r	3633	"	"	"	"	Cap S	crew
4897	3633	"	44	"	Liftin	g Bell	
810E	3633	44	"	"	46	"	46
		Cap S	Screw.				
3137	3633	Vibratia					
3371	692	"	· "	44	1 46	Screw	
5890	3631	"	"	Foo	t	<i>.</i> .	
5814	3624	"	44	44		840	
217r	691	"	"	"		v	
5975	3627	Drip Pa	an (stai	nd) wit	h four	wood	screws
		-	•			 .	
5976		Drip Pa					
		-					
			, ,				

ACCESSORIES

NO.	PLATE	NAME
27056	3637	Machine Button with wood screw 134 in.
		No. 14 R. H. B
41400	3637	Machine Rest Pin (wood)
120342	3637	Oiler (copper plated) with 120343
120343	3637	" Spout, 3½ in. long
26026	3637	Screw Driver (large)
26485	3637	" " (small)
4347	3637	Wrench for 1513 and 1518

BINDER (Adjustable)

TO TURN IN UPPER EDGE ONLY FOR LIGHT OR MEDIUM WEIGHT MATERIAL

NO.	PLATE	NAME
120242	7790	Bed with 1036c
120244	7790	Folder (upper)

14		BINDER (ADJUSTABLE)
NO.	PLATE	NAME
120245	7790	Guide (centre)
120246	7790	" (lower)
2860	692	" Thumb Screw
1036c	7790	Leveling Screw
120247	7790	Binder complete, Nos. 286p, 120242 and 120244 to 120246
35364	7796	Lifting Presser Foot
35365		Vibrating Presser Foot

BINDER (Adjustable)

TO TURN IN BOTH EDGES. FOR LIGHT OR MEDIUM WEIGHT MATERIAL

NO.	PLATE	NAME
120242	7791	Bed with 1036c
120243	7791	Folder (lower)
120244	7791	" (upper)
120245	7791	Guide (centre)
286 p	692	" Thumb Screw
1036c	7790	Leveling Screw
120248	7791	Binder complete, Nos. 286p and 120242 to
		120245
35364	7796	Lifting Presser Foot
35365	7796	Vibrating Presser Foot

BINDER (Adjustable)

FOR ½ IN. TO 1½ IN. LEATHER BINDING, FOR SHORT CURVES

NO.	PLATE	NAME
36340	5830	Bed with two each 1036c and 1266c
120058	5830	Edge Guide
181p	5830	" " Screw
41544	5830	" " " Washer
120059	5830	Guide (lower)
120060	5830	" (upper)
286n	5830	" Thumb Screw
1036 c	7790	Leveling Screw (back)
1266c	7801	" " (front)
120061	5830	Binder complete, Nos. 181p, 286p, 36340
		41544 and 120058 to 120060
35364	7796	Lifting Presser Foot
35365	7796	Vibrating Presser Foot

BINDER (Adjustable)

FOR LEATHER BINDING, FOR CANVAS BAGS, LEGGINGS, ETC.

NO.	PLATE	NAME
36340	5807	Bed with two each 1036c and 1266c
36341	5807	Edge Guide
671p	5807	" " Thumb Screw
36342	5807	Guide (lower)
36343	5807	" (upper)
286 D	5807	" Thumb Screw
1036c	7790	Leveling Screw (back)
1266c	7801	" " (front)
36344	5807	Binder complete, Nos. 286D, 671D and
		36340 to 36343
36345	7796	Lifting Presser Foot
36346	7796	Vibrating Presser Foot

BINDERS ON SHANK

NO.	PLATE	NAME
28307	7797	Binder on Shank
28306	7797	Vibrating Presser Foot for 28307
28894	3612	Binder on Shank, for carpets
35144	3624	" " " " 35 1 45
5856	3624	Feed Dog for 35145
5816	3624	Lifting Presser Foot for 35145
5804	3624	Throat Plate for 5856
5814	3624	Vibrating Presser Foot for 35145
35145		Binder complete, for patent leather or
		drill strip, to turn top edge under, for carpets, Nos. 5804, 5814, 5816, 5856 and 35144

$\textbf{CORDER} \,\, (\textbf{Adjustable})$

FOR SHORT TURNS ON CUSHIONS

	PLATE				NAME			
26795	7798	Cord	Guide		<i>.</i> .			
26796								
		603	37					
1044 _D	7798	Cord	Guide	Arm	Hinge	Screw		
120206	7798	44	46	\mathbf{Bed}	with 4	57c		
457c	7798	"	"	46	Leveli	ng Scre	w	

NO.	PLATE	NAME
26798	7798	Cord Guide Bracket
6037	7798	" " Rivet
190r	691	" " Serew
120207	7798	Corder complete, Nos. 190p, 1044p, 26795,
		26796 and 120206
120293	7798	Lifting Presser Foot (grooved)
120294	7798	Vibrating Presser Foot (grooved)

CORDER (Adjustable)

FOR BUGGY CUSHIONS

This Corder is the same as No. 120207 with the following exceptions:

NO.	PLATE	NAME
28328	3608	Cord Guide Bed, in place of 120206
28329	3608	Corder complete, Nos. 190p, 1044p, 26795,
		26796 and 28328
28325	3608	Lifting Presser Foot
28326	3608	Vibrating Presser Foot
No	TE. W	then ordering Nos. 28325 or 28326 send sample of the cord to be used

FOR COVERING CORD WITH THIN LEATHER

NO.	PLATE	NAME
35291	3603	Feed Dog (grooved)
28314	3603	Lifting Presser Foot
28317	3603	Throat Plate (grooved) for 35291
28315	3603	Vibrating Presser Foot

HEMMERS ON SHANK

NO.	PLATE	NAME
28333	7799	Hemmer on Shank
36013	5708	" " for 1/4 in. to 1/2 in.
		hem, for canvas
36014	<u> </u>	Hemmer on Shank, for 5% in. to 2 in. hem,
		for canvas
36015	5 5708	Feed Dog for 36013 and 36014
36016	5708	Throat Plate for 36015

PRESSER FEET

NO.	PLATE			NA	ME			
26996	7796	Lifting	Presser	Foot	with	stitch	set	
28323	7796	"	"	"	"	teeth	on bott	om
		of be	nd of to	e part	i			
28324	7796	Vibrati	ng Pre	sser I	Poot	with	teeth	on
		botto	m of be	end of	forke	ed par	t	

PIPING ATTACHMENTS

NO.	PLATE	NAME		
36111	7797	Piping Attachment		
26800	7797	" on Shank		
120099	7797	Lifting Presser Foot for 26800		
120100	7797	Vibrating Presser Foot for 26800		

BOBBIN WINDER

	NO.	PLATE	NAME
•	5958	3638	Bracket
	159 _D	691	" Screw
	5959	3638	Frame
	5809		Frame complete, Nos. 333D, 5761, 5959
			to 5961 and 5963
	46p	691	Frame Hinge Screw
	5960	3638	Friction Wheel (leather)
	5961	3638	" " Washer
	333D	692	" " Screw
	5761	3638	Spindle
	5963	3638	" Flange
	11114	3638	Spring
	190n	691	" Screw
	5762	3638	Bobbin Winder complete, Nos. 46p, 190p,
			5809, 5958 and 11114

BOBBIN WINDER

(SWINGING AUTOMATIC, RIGHT HAND) FOR 14535

NO.	PLATE	NAME
15072	7801	Bobbin Position Pin
		Base
27527	7800	Frame
50356D	7801	" Hinge Screw
1620j	7801	" " " Nut
27303	7801	" Spring

NO.	PLATE	NAME
27541	7800	Pulley
27330	7800	Spindle with 15072
27306	7800	Spool Pin
27307	7800	" Stand
27308	7800	Spool Stand complete, Nos. 418£, 1562 \mathfrak{z} ,
		2106, 10141, 11241, 27306, 27307 and
		two each 2455 and wood screws 1 in.
		No. 10
11241	7800	Spool Washer (cloth)
27331	7800	Stop Latch
35p	7801	" " Hinge Screw
2455	685	Tension Disc
1562 j	693	" Regulating Thumb Nut
418e	693	" Screw Stud
10141	685	" Spring
2106	7801	" Thread Guide
27649	7800	Bobbin Winder, Nos. 35D, 1620J, 27303,
27549		27330, 27331, 27527, 27540, 27541, 50356b and two wood serews 1 in. No. 7
2.010		hand) complete, Nos. 27308 and 27649

BOBBIN WINDER

(SWINGING AUTOMATIC, RIGHT HAND)

FOR FLAT OR ROUND BELT, FOR 14535

41439 7804 Base with 458c, 27916 and two 28084 41398 3583 Bobbin Carrier Key 27916 3583 Brake (leather) 28084 3583 " Rivet 41440 3581 Frame 41441 3581 " Hinge Pin 458c 3583 " " " Set Screw 4784 3581 " Spring 41442 3581 " Spring 41443 3581 Pulley with 155c 155c 3583 " Set Screw 41444 7804 Spindle with 41398 41445 7804 Stop Latch 41446 7804 " " Hinge Pin 2269 3583 " " Pin 41447 3581 Tripping Arm with 176b 176b 3583 " Clamping Screw	NO.	PLATE	NAME
41398 3583 Bobbin Carrier Key 27916 3583 Brake (leather) 28084 3583 "Rivet 41440 3581 Frame 41441 3581 "Hinge Pin 458c 3583 "Set Serew 4784 3583 "Oil Pad 41442 3581 "Spring 41443 3581 Pulley with 155c 155c 3583 "Set Screw 41444 7804 Spindle with 41398 41445 7804 Stop Latch 41446 7804 "Hinge Pin 2269 3583 "Pin 41447 3581 Tripping Arm with 176b	41439	7804	Base with 458c, 27916 and two 28084
27916 3583 Brake (leather) 28084 3583 " Rivet 41440 3581 Frame 41441 3581 " Hinge Pin 458c 3583 " Set Screw 4784 3581 " Spring 41442 3581 " Spring 41443 3581 Pulley with 155c 155c 3583 " Set Screw 41444 7804 Spindle with 41398 41445 7804 Stop Latch 41446 7804 " Hinge Pin 2269 3583 " Pin 41447 3581 Tripping Arm with 176b	41398	3583	
28084 3583 " Rivet	27916	3583	
41441 3581 " Hinge Pin. 458c 3583 " " " Set Screw. 4784 3583 " Oil Pad. 41442 3581 " Spring. 41443 3581 Pulley with 155c. 155c 3583 " Set Screw. 41444 7804 Spindle with 41398. 41445 7804 Stop Latch. 41446 7804 " " Hinge Pin. 2269 3583 " " Pin. 41447 3581 Tripping Arm with 176b.	28084	3583	
458c 3583 " " Set Screw. 4784 3583 " " Gil Pad. 41442 3581 " Spring. 41443 3581 Pulley with 155c. 155c 3583 " Set Screw. 41444 7804 Spindle with 41398. 41445 7804 Stop Latch. 41446 7804 " " Hinge Pin. 2269 3583 " " Pin. 41447 3581 Tripping Arm with 176b.	41440	3581	Frame
458c 3583	41441	3581	" Hinge Pin
41442 3581 "Spring 41443 3581 Pulley with 155c	4580	3583	
41443 3581 Pulley with 155c. 155c 3583 " Set Screw. 41444 7804 Spindle with 41398. 41445 7804 Stop Latch. 41446 7804 " " Hinge Pin. 2269 3583 " " Pin. 41447 3581 Tripping Arm with 176b.	4784	3583	" Oil Pad
155c 3583 " Set Screw. 41444 7804 Spindle with 41398. 41445 7804 Stop Latch. 41446 7804 " Hinge Pin. 2269 3583 " Pin. 41447 3581 Tripping Arm with 176b.	41442	3581	" Spring
41444 7804 Spindle with 41398. 41445 7804 Stop Latch. 41446 7804 " Hinge Pin. 2269 3583 " Pin. 41447 3581 Tripping Arm with 176b.	41443	3581	Pulley with 155c
41444 7804 Spindle with 41398. 41445 7804 Stop Latch. 41446 7804 " " Hinge Pin. 2269 3583 " " Pin. 41447 3581 Tripping Arm with 176b.	155c	3583	" Set Screw
41446 7804 " " Hinge Pin	41444	7804	
2269 3583 " " Pin	41445	7804	Stop Latch
2269 3583 " Pin	41446	7804	" " Hinge Pin
	2269	3583	
	41447	3581	Tripping Arm with 176p
	176p	3583	

BOBBIN WINDER

NO.	PLATE			NAME			
41448	7804	Bobbin	Winder,	Nos.	2269,	41439	to
		41447,	two 4784	and t	hree w	ood scre	ws
		1 in. I	Vo. 7				

THREAD UNWINDER PARTS

27555	3582	Spool Pin
41450	3582	" Rest
41451		" " 41450 with 138в and 27555
138в	3583	" Set Screw
27557	3582	" Stand with 138B
41514	3582	" Weight, 4 in. diam., with 41515
41515	3583	" Centre Pin
2102	3583	Tension Disc
1560c	3583	" Regulating Thumb Nut
828c	7801	" Serew Stud
2103	3583	" Spring
5769	3583	" Thread Eyelet
17547	7801	" " Guard
60608	3582	Thread Guard
27560	3582	" Rod, 26 in. long
138в	3583	" " Set Screw
330p	3583	" Set Screw
60609		Thread Guard complete, Nos. 330p, 828c, 1560c, 2103, 5769, 17547, 60608 and two 2102
41454	3582	Thread Unwinder complete, for one large spool, Nos. 27557, 27560, 41451, 41514, 60609 and three wood screws 1¼ in. No. 12
41449		Bobbin Winder (swinging automatic, right hand) complete, Nos. 41448 and 41454

KNEE LIFTER PARTS

(POWER TABLE)

NO.	PLATE			NAME
5871	3638	Bell	Crank.	
13253		44	44	5871 with 5599 and 5601
5599	3638	"		Bracket
178e	691	46	"	" Screw
5601	3641	"	"	Hinge Pin
5735	3641	"		Spring
5872	3638	Bell	Crank	complete, Nos. 5735 and
		13	253	

NO.	PLATE				NAMI	Ξ		
4724	3638	Liftin	g Lev	er wit	h 448	c		
4728	3638	44	"	Co	nnecti	ng Ro	d	<i>.</i>
12416	3641	"	"		"		Join	t
76p	691	"	"		44	"	"	Hinge
		Ser	ew					· · · · · ·
1521e	693							k Nut.
802D	691	44						
4727	695	"	"	Pir	i	. .		
448c	691	"	"	"				
5772	3628	Rock	Shaft.	<i></i> .				
7539	3628	"	"					screws
		1 ir	. No.	10				
2765	3628	Rock	Shaft	Knee	Arm			
2768								, Nos.
2766	3628							56c
356c	693	"	"	"	44	" S	let Sci	ew
2767	3628	46	"	"	Plate	with	356c.	
356c	693	46	"	"	"	Set Se	crew.	<i>.</i>
6337	3628	"	"	Liftin	ng Bra			70 356c
12243	3628	44	"	44				
356c	693	46	"	. "		44	"	Set
		Ser	ew					
356c	693							ew
2770	3628	"	44					
356c	693	44	"	"				
5773	3628	Rock	Shaft	con				277b,
5874								802D,
								5872,

KNEE LIFTER PARTS

(STAND)

NO.	PLATE			NAME
5871	3638	Bell	Crank	
13253		"	"	5871 with 5599 and 5601
5599	3638	"	"	Bracket
178E	691	"	"	" Screw
5601	3641	"	"	Hinge Pin
5735	3641	"	"	Spring
5872	3638	Bell	Crank	complete, Nos. 5735 and 13253
4724	3638	Lift	ing Lev	er with 448c
4728	3638		44	Connecting Rod

NO.	PLATE	NAME
12416	3641	Lifting Lever Connecting Rod Joint
76	691	" " " " Hinge
		Screw
1521:	е 693	Lifting Lever Connecting Rod Lock Nut.
802	o 691	" " Hinge Screw
4727	695	" " 'Pin
448	c 691	" " Set Screw
5772	3628	Rock Shaft
7539	3628	" " Hanger with two wood screws
		1 in. No. 10
2765	3628	Rock Shaft Knee Arm
2768		Rock Shaft Knee Arm complete, Nos.
		2765 to 2767
2766	3628	Rock Shaft Knee Arm Hub with 356c
356	c 693	" " " Set Screw
2767	3628	" " Plate with 356c
356	c 693	" " " Set Screw
6337	3628	" " Lifting Bracket with two 356c
2778	3628	" " " Hook
356	c 693	" " " " Set
		Screw
356	c 693	Rock Shaft Lifting Bracket Set Screw
2770	36 28	" Stop Dog with 356c
356	c 693	" " Set Screw
5875		Rock Shaft complete, Nos. 2768, 2770,
		2778, 5772, 6337 and two 7539
5877		Knee Lifter complete, Nos. 76D, 802D,
		1521E, 4724, 4727, 4728, 5872, 5875,
		12416 and two 178E

STAND

ROCKING TREADLE

NO.	PLATE				NAME		
25133	7802	Band	Wheel	(two	speed) 10) in.	and 12 in.
		dia	m., wit	h 2117	7 and 250)10.	
25010	7802	Band	Wheel	Cranl	k		
2117	695	44	"	"	Pin		
2970	692	46	"	"	Screw (Cent	re
46629		44		"	"	"	297c with
		150	7R			.	
1507E	693	Band	Wheel	Cran	k Screw (Cent	re Nut
25136		Belt,	size 5	n., len	gth 62½	in.,	with 25029
25029	695	" 1	Hook				
46667		Brace					
82985	5216	"	46667	with t	three 466	29	

NO.	PLATE	NAME
46662	7803	Brace (sectional) complete, Nos. 46528,
		46663 and three 880R
46528	7803	Brace Section (left) with 46629
46663	7803	" (right) with two 46629
880r	7801	" " Screw
748R	7801	" Screw
82973	5216	Leg
25123		Pitman Adjusting Block
558r	693	" Screw
1570R	693	" " Nut
25075	695	" " Washer
25074	7802	Pitman (adjustable) complete with two
		each 558R; 1570R, 25075 and 25123
7958	695	Pitman Pin
11742	695	" Washer
25082	7802	Treadle
297c	692	" Screw Centre
46629		" " 297c with 1507R
1507 R	693	" " Nut
25086	7802	Wrench for 1507
25287		Stand (iron work) complete, Nos. 7958,
		11742, 25074, 25082, 25086, 25133,
		82985, two 82973 and four 748n
		,

TRIMMINGS FOR END AND BACK LEAF TABLE

NO.	PLATE	NAME
25001	7802	Back Leaf Bracket with two wood screws
		1 in. No. 10
25902	7802	Back Leaf Scroll Bracket with 34 in.
		No. 9 and two 1 in. No. 12 wood screws
25003	7802	Back Leaf Sliding Hinge, Nos. 25149,
		three 25151 and six wood screws 3/4 in.
		No. 8
25151	7802	Back Leaf Sliding Hinge Plate
25149	7802	" " " Rod
25057	7802	End Leaf Support complete, Nos. 25143,
		25168, 25169 and two wood screws 5/8
		in No. 7
25168		End Leaf Support Bracket
25060	7802	" " Button with wood screw
		1½ in. No. 12 R. H. B
25169		End Leaf Support Lever
25143	695	" " " Hinge Pin
124535		Machine Cushion (rubber)
124537	7808	" 124535 with 124536
194536	_	" " Tools

OBSOLETE PARTS

NO.	PLATE	NAME
566c	692	Crank Connecting Rod Hinge Screw, use
		565c
5791	3629	Face Plate for 8174
8174		" 5791 with 2105, for 8178
8178		Face Plate complete, Nos. 233p, 448c,
		2108, 2127, 5797, 5989, 5991 and 8174,
		use 13256
2108	3636	Face Plate Thread Guard for 8178
5994	3639	Feed Bar
5995	3640	" Dog, for leather, 8 teeth
5855	3640	" 8 teeth (10 teeth to the inch).
5891		" " 11 teeth
5895	—	" " 19 teeth
5998	3639	" Lifting Rock Shaft Crank with 1813
F045	0.000	and two 172E Feed Lifting Rock Shaft Crank with 1813
5847	3639	and two 172E, use 8154
172	691	Feed Lifting Rock Shaft Crank Clamping
1/21	9 091	Screw
581	691	Feed Regulator Hinge Screw
3041		Feed Rock Shaft complete, Nos. 3042 and
		3043, use 56880
3043	3632	Feed Rock Shaft Crank with 462c, for
,0010	0002	3041
462	3632	Feed Rock Shaft Crank Set Screw for 3043
3130	3641	Guide Bar Driving Crank with 1862 and
		3131
626	693	Guide Bar Lifting Bracket Guide Screw
		Stud
3054	3639	Lifting Presser Bar
2359	c 695	" " " Lifter
4855	3641	
3100	3630	" " Spring, use 32675
5792	3640	" " Foot
8156	3640	<i>"</i> "
*3098	3641	Needle Bar Connecting Link with 390E
56847		" " " 3098 with
		15472
2305	695	Needle Bar Connecting Stud with 155c,
F00 '	0000	use 15472
5834	3639	Oscillating Shaft
12093	685	Shuttle Cylinder
56514		
12095	685	12095Shuttle Tension Spring
12095	000	Surface Tension Shing

OBSOLETE PARTS

		ODSOLETE TIMES
NO.	PLATE	NAME
5751	685	Shuttle (cylinder) 21/2 in. diam., complete,
		Nos. 8162, 12000, 14535 and 56514,
		use 8189
8187	3634	Shuttle Cylinder for 8194
8194		" " 8187 with 773F and
		8188, for 8189
12000	685	Shuttle Cylinder Hinge Pin for 8162
13260	7808	" " " 13265
12001,	685	" Latch for 8162
12002	685	" " Pin for 8162
11854	3634	" " Spring for 8162.
590r	692	" " " Screw for
		8162
8188	3634	Shuttle Tension Spring for 8194
8189	3634	" (cylinder) 2½ in. diam. complete.
		Nos. 8162, 8194, 12000 and 14535, use
		13265
5751	685	Shuttle (cylinder) $2\frac{1}{2}$ in. diam., complete,
		Nos. 8162, 12000, 14535 and 56514,
	•	use 8189
5938	3639	Shuttle Race Back
741 _D		" " Spring Screw
5755	3639	Body
5760	3641	" " Cap (left)
5756	3641	(right)
5790	3641	Dowel Pin,
5754		Shuttle Race complete, Nos. 741p, 5755,
		5756, 5760, 5938, 5939 and two each
*00		219p, 5790 and 5965, use 5841
129E	691	Shuttle Race Frame Clamping Screw
145p	691	Serew
240p	691	onde opring ocrew
2102	685	Tension Disc.
76c	691	Thread Take-up Lever Hinge Serew
5889		Throat Plate for 5891 and 5895
602p	691	Vibrating Presser Bar Hinge Cap Screw
3135	3641	" " Lifting Bell Crank
602p	691	
5704	2640	Hinge Cap Screw
5794	3640	Vibrating Presser Foot

NUMERICAL LIST OF PARTS

NO. PLATE	NAME
35р 7801	Bobbin Winder Stop Latch Hinge Screw
3 0- 1	for 27649
46p 691	Bobbin Winder Frame Hinge Screw for
	5762
58E 691	Feed Regulator Hinge Screw, obsolete
76p 691	Lifting Lever Connecting Rod Joint
	Hinge Screw for 5874 and 5877
76c 691	Thread Take-up Lever Hinge Screw,
.00	obsolete
123E 691	Arm Screw
129E 691	Shuttle Race Frame Clamping Screw
	obsolete
135p 691	Oil Cup Screw
136г 691	Driving Flange Latch Hinge Screw for
	5993
138в 3583	Thread Unwinder Spool Rest Set Screw
	for 41451
138в 3583	Thread Unwinder Thread Guard Rod
	Set Screw for 27557
141ъ 3636	Shuttle Race Screw
144 _D 691	Arm Shaft Screw
145p 691	Shuttle Race Screw, obsolete
155c 691	Needle Bar Connecting Stud Set Screw
	for 2305 and 15472
155c 3583	Bobbin Winder Pulley Set Screw for 41443
157E 691	
	Clamping Screw for 5997
157л 691	
	29633
158E 691	
159p 691	Bobbin Winder Bracket Screw
172E 691	Feed Lifting Rock Shaft Crank Clamping Screw for 5847 and 5998, obsolete
^^	
175p 691	
176р 3583	Screw for 41447
4E0 601	
178E 691	5877
181p 5830	0 13 0 5 100001
190p 691	
190D 691	
TAOD 091	120207
190р 69:	
100D 00.	for 1885:
191c 69	h
193b 693	
1900 00.	

					THE PROPERTY OF THE PARTY
	PLATE	NAME	~ 3	NO. PLATE	NAME
	3632	Needle Clamp Screw for 4265			Balance Wheel Set Screw for 3011
	692	Oil Cup Pad Screw for 5781		448c 691	Lifting Lever Pin Set Screw for 4724
217F	691	Vibrating Presser Foot Screw	·	448c 691	Tension Stud Set Screw for \$178
Z19D	- 691	Shuttle Race Cap Screw (large) for 5754	•	453c 692	Oscillating Shaft Collar Set Screw for 5917
000-	= 000	and 8193		453c 692	" Crank Set Screw for 6000
229 _D	7808	Shuttle Cylinder Latch Screw for 13263.	•		Corder Cord Guide Bed Leveling Screw
233 _D	691	Face Plate Thread Guard Screw for 13256	•		for 120206.
233р	091	Thread Take-up Spring Regulator Plate		458c 3583	Bobbin Winder Frame Hinge Pin Set
240p	691	Screw for 8178.	•		Screw for 41439
262 _J		Shuttle Race Slide Spring Screw, obsolete		462c 3632	Feed Rock Shaft Crank Set Screw for
286 _D	692	Pressure Regulating Thumb Screw			3043, obsolete
286p	692	Arm Side Cover Thumb Screw.		558r 693	Pitman Adjusting Screw for 25074
2000	092	Binder Guide Thumb Screw for 36344,	• •	565c 7808	Crank Connecting Rod Hinge Screw
297c	692	120061, 120247 and 120248			Crank Connecting Rod Hinge Screw,
297c	692	Band Wheel Crank Screw Centre for 46629		0000 002	obsolete, use 565c
304c		Treadle Screw Centre for 46629 Feed Rock Shaft Screw Centre		575E 3636	Shuttle Race Frame Clamping Screw
313c	692	" Bar Screw Centre	* •	590р 692	" Cylinder Latch Spring Screw for
330p		Driving Flange Latch Spring Screw for			8162, obsolete
OOOD	002	5993		598c 691	Lifting Presser Bar Lifter Screw
330_D	3583	Thread Unwinder Thread Guard Set		602p 691	Vibrating Presser Bar Hinge Cap Screw,
-002	0000	Screw for 60609		0020 001	obsolete
333 _D	692	Bobbin Winder Friction Wheel Washer		602p 691	Vibrating Presser Bar Lifting Bell Crank
		Screw for 5809	:	. 0020 001	Hinge Cap Screw, obsolete
337 _D	692	Vibrating Presser Bar Spring Screw for		626c 693	Guide Bar Lifting Bracket Guide Screw
		56844			Stud, obsolete
356c	693	Rock Shaft Knee Arm Hub Set Screw for		635c 692	Oscillating Rock Shaft Hinge Pin Screw
		2766			Bearing for 8163
356c	693	Rock Shaft Knee Plate Set Screw for 2767		641E 691	Lifting Presser Bar Bracket Clamping
356c	693	" " Lifting Bracket Hook Set			Screw for 3133
		Screw for 6337	к »	651D 692	Needle Clamp Thread Guide Screw for
356c	693	Rock Shaft Lifting Bracket Set Screw for			4865
		6337		671 _D 5807	Binder Edge Guide Thumb Screw for
356c	693	Rock Shaft Stop Dog Set Screw for 2770			36344
375c	692	Feed Connecting Link Hinge Screw	e +	690E 691	Guide Bar Driving Crank Wedge Adjust-
375c	692	" Forked Connection Hinge Screw			ing Screw
390e	692	Needle Bar Connecting Link Adjusting		725E 3636	Shuttle Race Slide Spring Screw for 5946.
		Screw for 3098 and 4898		741p 691	" Back Spring Screw for 5754,
401E 7	7801	Throat Plate Needle Hole Strip Screw for			obsolete
		5867, 5881 and 8199	•	742F 692	Throat Plate Screw
	692	Guide Bar Lifting Bracket Screw for 4730		747D 3641	Guide Thumb Screw
418e	693	Bobbin Winder Tension Screw Stud for		748r 7801	Brace Screw for 25287
		27308			Shuttle Tension Regulating Screw for
	693	Thread Retainer Screw Stud for 5989			8194, 13259 and 56514
	691	Driving Flange Set Screw for 5978		802D 691	Lifting Lever Hinge Screw for 5874 and
	691	Feed Cam Set Screw for 3032	F .		5877
	691	Thread Take-up Cam Set Screw for 5793	•	810р 3633	Vibrating Presser Bar Hinge Cap Screw
448c	691	Arm Shaft Bushing (back) Set Screw			for 4730

NO.	PLATE	NAME
810E	3633	Vibrating Presser Bar Lifting Bell Crank
		Cap Screw for 4730
817c	693	Tension Stud for 5797
818D	692	Feed Regulator Thumb Screw
828c	7801	Thread Unwinder Tension Screw Stud for 60609
880r	7801	Brace Section Screw for 46662
933ъ	3634	Shuttle Race Back Spring Screw for 5841.
934л	3636	" Cap Screw (small) for 8193.
1036c	7790	Binder Leveling Screw for 120242
1036c	7790	" " (back) for 36340
1044p	7798	Corder Cord Guide Arm Hinge Screw for 28329 and 120207
1051-	0000	Oscillating Shaft Crank Roller Screw
1054c	3032	Stud for 1885
1.088c	3636	Thread Take-up Lever Hinge Screw for
***	0000	8159
1128E		Feed Regulator Hinge Screw " Lifting Rock Shaft Crank Clamping
1180E	3636	Diffing 100th Share States
1000	7001	Screw for 8154 Binder Leveling Screw (front) for 36340
1266c		Band Wheel Crank Screw Centre Nut for
1507R	693	46629
1507R	693	Treadle Screw Centre Nut for 46629
1513ј	693	Crank Connecting Rod Hinge Screw Nut
1513រ	693	Feed Rock Shaft Screw Centre Nut
1513ј	693	Oscillating Rock Shaft Hinge Pin Nut for 56812
1513ј	693	Oscillating Rock Shaft Hinge Pin Screw
		Bearing Nut for 8163
1513л	693	Oscillating Shaft Crank Roller Screw Stud Nut for 6000
1518E	693	Feed Connecting Link Hinge Screw Nut
1518E		" Forked Connection Hinge Screw Nut
1519 _J		" Bar Screw Centre Nut
15211		Lifting Lever Connecting Rod Lock Nut
10211		for 5874 and 5877
15600	693	Tension Regulating Thumb Nut for 5797
15600	3583	Thread Unwinder Tension Regulating
		Thumb Nut for 60609
1562.	693	Bobbin Winder Tension Regulating Thumb
1 500		Nut for 27308 Thread Retainer Regulating Thumb Nut
1562;	693	
1550		for 5989 Pitman Adjusting Screw Nut for 25074
1570		Bobbin Winder Frame Hinge Screw Nut
1620.	7801	for 27640

NO.	PLATE	NAME
1813	693	Feed Lifting Rock Shaft Crank Roller and
		Stud for 5847, 5998 and 8154
1819	693	Thread Take-up Lever Roller and Stud for 5758
1823	693	Lifting Presser Bar Bracket Roller and Stud for 3133
1862	3633	Guide Bar Driving Crank Roller for 3130 and 4854
1885	693	Oscillating Shaft Crank Roller with 190p, 1054c and 5968, for 6000
2002	3636	Arm Dowel Pin.
2022	3634	Shuttle Driver Pin
2049	3632	Feed Rock Shaft Crank Pin
2049	3632	Oscillating Shaft Crank Pin
2058	3630	Lifting Presser Bar
2070	3632	" " Spring Washer
2102	685	Tension Disc, obsolete
2102	3583	Thread Unwinder Tension Disc for 60609
2103	685	Tension Spring for 5797
2103	3583	Thread Unwinder Tension Spring for 60609
2105	3636	Tension Thread Guard for 8174 and 13255
2106	7801	Bobbin Winder Tension Thread Guide for 27308
2108	3636	Face Plate Thread Guard for 8178, obsolete
2117	695	Band Wheel Crank Pin for 25133
2127	3636	Thread Take-up Spring Regulator Plate for 8178 and 13256
2269	3583	Bobbin Winder Stop Latch Pin for 41448
2305	695	Needle Bar Connecting Stud with 155c, obsolete, use 15472
2359c	695	Lifting Presser Bar Lifter, obsolete
2361	3633	Vibrating Presser Bar Hinge Bracket for 56752
2362	3633	Vibrating Presser Bar Hinge Bracket Rivet for 56752
2455	685	Bobbin Winder Tension Disc for 27308
2455	685	Thread Retainer Disc for 5989 Nos. 2765 to 2767 for 2768
2765	3628	Rock Shaft Knee Arm
2766	3628	" " " Hub with 356c
2767	3628	" " Plate with 356c
2768		Rock Shaft Knee Arm complete for 5773 and 5875, Nos. 2765 to 2767
2770	3628	Rock Shaft Stop Dog with 356c, for 5773 and 5875
2778	3628	Rock Shaft Lifting Bracket Hook for 5875

NO.	PLATE	NAME
3005	3629	Arm Shaft Bushing (back)
3011	3628	Balance Wheel (two speed) 3 in. and 5 in.
		pulleys with two 448c
3012	3636	Thread Take-up Cam Pin
3016	3630	Bed Hinge complete for 5992, Nos. 3017,
		3018 and 3020
3017		Bed Hinge (half butt) for 5992, for 3016.
3018		" " " wood table, for
		3016
3020	3641	Bed Hinge Pin for 3016
3021	3636	" Rivet for 5992
3032	3629	Feed Cam with 446c, for 13257
3033	3632	" Connecting Link
3037	3629	" Forked Connection
3039	3632	" Regulator
3041		Feed Rock Shaft complete, Nos. 3042 and
0011		3043, obsolete, use 56880
3042	3628	Feed Rock Shaft for 3041 and 56880
3043	3632	" " Crank with 462c, for
0010	0002	3041, obsolete
3052	3629	Oscillating Rock Shaft Hinge Pin for 56812
3054	3639	Lifting Presser Bar, obsolete
3094	3633	Guide Bar Driving Crank Wedge
*3098	3641	Needle Bar Connecting Link with 390E,
3080	9041	for 56847, obsolete
3100	3630	Lifting Presser Bar Spring, obsolete, use
9100	9090	
3126	3633	32675
3130	3641	" " Driving Crank with 1862 and
3130	3041	
0101	0000	3131, obsolete
3131	3633	Guide Bar Driving Crank Roller Cap for
0100	0000	3130 and 4854
3133	3632	Lifting Presser Bar Bracket with 641E
0101	0.000	and 1823
3134	3633	Vibrating Presser Bar for 4730
3135	3641	" " Lifting Bell Crank,
	0.000	obsolete
3137	3633	Vibrating Presser Bar Spring for 56844
4264	3630	Needle Bar
4265		Clamp with 190F, for 4005
4266	3632	Thread Guide for 4005
4288	3629	Arm Side Cover
4347	3637	Wrench for 1513 and 1518 (Accessories)
*4349		Crank Connecting Rod Cap for 5969
4448	695	Arm Oil Tube, for intermediate bearing,
		for 5801
*4449		Arm Shaft Bushing (front) for 5801
4723	3633	Guide Bar Lifting Bracket for 4730

NO.	PLATE	NAME
4724	3638	Lifting Lever with 448c, for 5874 and 5877
4725	695	Lifting Presser Bar Lifting Bracket
4726	695	" " " " Guide
	-	Pin
4727	695	Lifting Lever Pin for 5874 and 5877
4728	3638	" " Connecting Rod for 5874
		and 5877
4730		Guide Bar complete, Nos. 810D, 810E,
		3134, 4723, 4897, 56844 and three 404D
4784	3583	Bobbin Winder Frame Oil Pad for 41448
4854	3633	Guide Bar Driving Crank with 1862 and 3131
4855	3641	Lifting Presser Bar Lifter, obsolete
4865	3632	Needle Clamp complete, Nos. 651D, 4265 and 4266
4897	3633	Vibrating Presser Bar Lifting Bell Crank
		for 4730
*4898	3633	Needle Bar Connecting Link with 390E, for 56764
5599	3638	Bell Crank Bracket for 13253
5601	3641	" " Hinge Pin for 13253
5735	3641	" " Spring for 5872
5751	685	Shuttle (cylinder) 2½ in. diam., complete,
		Nos. 8162, 12000, 14535 and 56514,
		obsolete, use 8189
5752	685	Shuttle Frame for 8162
5754		Shuttle Race complete, Nos. 741p, 5755,
		5756, 5760, 5938, 5939 and two each
		219p, 5790 and 5965, obsolete, use 5841
5755	3639	Shuttle Race Body for 5754, obsolete
5756	3641	" Cap (right) for 5754, obsolete
*5758	3635	Thread Take-up Lever with 1819, for 8159
5759	3640	Throat Plate for 5855, 5995 and 13252.
5760	3641	Shuttle Race Cap (left) for 5754, obsolete
5761	3638	Bobbin Winder Spindle for 5809
5762	3638	Bobbin Winder complete, Nos. 46p, 190p,
		5809, 5958 and 11114
5769	3583	Thread Unwinder Tension Thread Eyelet
		for 60609
5772	3628	Rock Shaft for 5773 and 5875
5773	3628	Rock Shaft complete for 5874, Nos. 2768,
		2770, 5772, 6337, 12243 and two 7539
		Nos. 5778 to 5780 for 5781
5778	3629	Oil Cup
5779	695	" " Pad (felt)
5780	695	" " Thread Eyelet

NO.	PLATE	NAME		*	*
5781		Oil Cup complete, Nos. 211p, 5778 to 5780			
		and 7071			
5790	3641	Shuttle Race Cap Dowel Pin for 5754,			(●
		obsolete			
5791	3629	Face Plate for 8174, obsolete			
5792	3640	Lifting Presser Foot, obsolete			
5793	3635	Thread Take-up Cam 8184 with 446c	•		
5794	3640	Vibrating Presser Foot, obsolete			
5795	3636	Tension Wheel with 5796, for 5797			
*5796		" " Flange for 5795			
5797		Tension complete (wheel) for 8178 and			
		13256, Nos. 817c, 1560c, 2103, 5795 and			
		two each 5983 and 5984		•	•
*5801		Arm with 4448 and 4449			
5804	3624	Throat Plate for 5856, for 35145			
5809		Bobbin Winder Frame complete for 5762,		_	*
		Nos. 333p, 5761, 5959 to 5961 and 5963			
5811	695	Arm Spool Pin and Thread Eyelet			
5814	3624	Vibrating Presser Foot for 5840 and 35145			
5816	3631	Lifting Presser Foot	·		
5833	3634	Shuttle Driver			
5834	3639	Oscillating Shaft, obsolete	•		
5839	3630	Feed Bar	•		
5840	3647	Feed Dog, 12 teeth, for canvas work			
5841		Shuttle Race complete, Nos. 933p, 5848,			
		5939 and 8193			
		Nos. 5842 to 5845 for 8193			
5842	3634	Shuttle Race Back Spring Rest Pin		600	>
5843	3635	" " Body			
5844	3636	Cap (left)			
5845	3636	" " (right)	,		
5847	3639	Feed Lifting Rock Shaft Crank with 1813	•	e	•
040	000	and two 172E, obsolete, use 8154			
5848	3635	Shuttle Race Back for 5841			
5853	0040	Throat Plate Needle Hole Strip for 5881			
5855	3640	Feed Dog, 8 teeth (10 teeth to the inch)			
FOFO	0004	obsolete	•		
5856	3624	Feed Dog for 35145			
5862 5865	3618	Throat Plate for 5899			
5866	3618	Dody 101 3007			
5867	3618	Needle Hole Strip for 3807.			
0001	9019	Throat Plate complete for 8153, Nos. 5865, 5866 and two 401E			
5871	3638	Bell Crank for 13253			
5872	3638	Bell Crank complete for 5874 and 5877,		-	
0012	0000	Nos. 5735 and 13253			
		2100 DIOC GIA 10200			

NO.	PLATE	NAME
5874		Knee Lifter complete (power table) Nos.
		76D, 802D, 1521E, 4724, 4727, 4728, 5773,
,		5872, 12416 and two 178E
5875		Rock Shaft complete, for 5877, Nos. 2768,
		2770, 2778, 5772, 6337 and two 7539.
5877		Knee Lifter complete (stand) Nos. 76D,
		802d, 1521e, 4724, 4727, 4728, 5872,
		5875, 12416 and two 178E
5880		Throat Plate Body for 5881
5881	3647	Throat Plate complete for 5840, Nos. 5853, 5880 and two 401E
=000		
5889	0001	Throat Plate for 5891 and 5895, obsolete
5890	3631	Vibrating Presser Foot
5891		Feed Dog, 11 teeth, obsolete
5895 5899	3618	Feed Dog.
5917	3634	Oscillating Shaft Collar with 453c
5938	3639	Shuttle Race Back for 5754, obsolete
5939	3635	" " Spring for 5754 and
	0000	5841
5943	3635	Shuttle Race Frame with 5944
5944	3636	" " Steady Pin for 5943
5945		" " Slide for 5946
, 5946	3635	Shuttle Race Slide complete, Nos. 5945,
		5947 and two 725E
5947	3635	Shuttle Race Slide Spring for 5946
5958	3638	Bobbin Winder Bracket for 5762
		Nos. 5959 to 5961 for 5809
5959	3638	Bobbin Winder Frame
5960	3638	" Friction Wheel (leather)
5961	3638	" " Washer
5963	3638	" Spindle Flange for 5809
5965	3634	Shuttle Race Back Steady Pin for 5754
		and 8193
5968	3632	Oscillating Shaft Crank Roller Cap Screw
		Washer for 1885
5969	3630	Crank Connecting Rod with 4349 and two
***	0.400	158E
*5970	3629	Oscillating Rock Shaft with 11165, for
5075	3627	8163
5975	3027	5% in. No. 5
5976		Drip Pan (power table) with four wood
9910		screws $\frac{5}{8}$ in. No. 5
5977	3628	Balance Wheel (two speed) for 5981
0011	0020	Diminio in front (and about) for adortion

NO.	PLATE	NAME
		Nos. 5978 to 5980 for 5993
5978	3635	Driving Flange with two 435c
5979	3632	" " Latch
5980	3632	" " Spring
5981		Loose Wheel Attachment complete, Nos. 5977 and 5993
5983	3636	Tension Washer (felt) for 5797
5984	3636	" (steel) for 5797
5989		Thread Retainer complete for 8178 and 13256, Nos. 418p, 1562j, 10141 and two
		2455
5991	3636	Thread Take-up Spring for 8178 and 13256
*5992		Bed with two 3016 and six 3021
5993		Driving Flange complete for 5981, Nos. 136F, 330D and 5978 to 5980
5994	3639	Feed Bar, obsolete
5995	3640	" Dog, for leather, 8 teeth, obsolete
5996	3630	" Lifting Rock Shaft
5997	3630	Feed Lifting Rock Shaft Crank Fork with
		157E
5998	3639	Feed Lifting Rock Shaft Crank with 1813 and two 172E, obsolete
5999		Oscillating Shaft Crank for 6000
6000	3632	Oscillating Shaft Crank complete, Nos. 453c, 1513j, 1885 and 5999
6037	7798	Corder Cord Guide Bracket Rivet for 26796
6178	3628	Arm Shaft for 3011
6179	3628	" " 5977, for 13257
6337	3628	Rock Shaft Lifting Bracket with two 356c for 5773 and 5875
7071	695	Oil Cup Pad Screw Washer for 5781
7539	3628	Rock Shaft Hanger with two wood screws
		1 in. No. 10, for 5773 and 5875
7958	695	Pitman Pin for 25287
8153	7796	Feed Dog
8154	3630	Feed Lifting Rock Shaft Crank with 1813 and two 1186E
8156	3640	Lifting Presser Foot, obsolete
8159		Thread Take-up Lever 5758 with 1088c
8162		Shuttle Frame 5752 with 590D, 11854, 12001 and 12002, for 8189
8163		Oscillating Rock Shaft 5970 with 635c, 1513J and 56812
8166	3630	Oscillating Shaft
817.4		Face Plate 5791 with 2105, for 8178,
01/4		obsolete

NO.	PLATE	NAME
8178		Face Plate complete, Nos. 233p, 448c,
		2108, 2127, 5797, 5989, 5991 and 8174,
		obsolete, use 13256
*8184	·	Thread Take-up Cam for 5793, for 13257
8187	3634	Shuttle Cylinder for 8194, obsolete
8188	3634	" Tension Spring for 8194, obsolete
8189	3634	Shuttle (cylinder) 2½ in. diam., complete,
		Nos. 8162, 8194, 12000 and 14535,
		obsolete, use 13265
8190	3631	Feed Dog
8191	3631	Lifting Presser Bar Lifter
8192	3631	Throat Plate for 8190
8193		Shuttle Race Body 5843 with 5842, 5844,
		5845 and two each 219p, 934j and 5965, for 5841
8194		Shuttle Cylinder 8187 with 773F and 8188,
		for 8189, obsolete
8196	3647	Feed Dog
8197		Throat Plate Body for 8199
8198	3647	" Needle Hole Strip for 8199
8199	3647	Throat Plate complete for 8196, Nos. 8197, 8198 and two 401r
8879	7801	Arm Spool Pin Washer (cloth)
10141	685	Bobbin Winder Tension Spring for 27308
10141	685	Thread Retainer Spring for 5989
11114	3638	Bobbin Winder Spring for 5762
11165	695	Oscillating Rock Shaft Oil Pad for 5970
11241	7800	Bobbin Winder Spool Washer (cloth) for
		27308
11742	695	Pitman Washer for 25287
11854	3634	Shuttle Cylinder Latch Spring for 8162
12000	685	" Hinge Pin for 5751 and
		8189, obsolete
12001	685	Shuttle Cylinder Latch for 8162, obsolete
12002	685	" " Pin for 8162, ob-
		solete
12093	685	Shuttle Cylinder for 56514, obsolete
12095	685	" Tension Spring for 56514, obsolete
12243	3628	Rock Shaft Lifting Bracket Hook for 5773
12296	3636	Thread Eyelet (side of arm)
12416	3641	Lifting Lever Connecting Rod Joint for 5874 and 5877
13252	3647	Feed Dog, 14 teeth (18 teeth to the inch)
13253		Bell Crank 5871 with 5599 and 5601, for
		5872
13254	7807	Face Plate for 13255
13255	· —	" " 13254 with 2105, for 13256

NO.	PLATE	NAME
13256		Face Plate complete, Nos. 448c, 2127,
		5797, 5989, 5991, 13255, 56870 and two
		233ъ
*13257		Arm Shaft 6179 with 3032 and 8184
13258	7809	Shuttle Cylinder for 13259
13259		" " 13258 with 773F and
		13264, for 13265
13260	7808	Shuttle Cylinder Hinge Pin for 13265, ob-
		solete
13261	7808	Shuttle Cylinder Latch for 13263
13262	7809	" Frame for 13263
13263		" " 13262 with 229p and
		13261, for 13265
13264	7808	Shuttle Tension Spring for 13259
13265	7809	Shuttle (cylinder) 2½ in. diam., complete,
10000	5000	Nos. 13259, 13263, 13266 and 14535
13266	7808	Shuttle Cylinder Hinge Pin for 13265
$14535 \\ 15072$	$685 \\ 7801$	Shuttle Bobbin for 5751, 8189 and 13265 Bobbin Winder Bobbin Position Pin for
15072	7801	27330
15472	3633	Needle Bar Connecting Stud with 155c,
	t	for 56764 and 56847
17547	7801	Thread Unwinder Tension Thread Guard
0.004		for 60609
25001	7802	Back Leaf Bracket with two wood screws
		1 in. No. 10 (Trimmings for End and
25002	7802	Back Leaf Table)
20002	1004	No. 9 and two 1 in. No. 12 wood screws
		(Trimmings for End and Back Leaf
		Table)
25003	7802	Back Leaf Sliding Hinge, Nos. 25149, three
20000	1002	25151 and six wood screws ¾ in. No. 8
		(Trimmings for End and Back Leaf
		Table)
25010	7802	Band Wheel Crank for 25133
25029	695	Belt Hook for 25136
25057	7802	End Leaf Support complete, Nos. 25143,
		25168, 25169 and two wood screws 5/8
		in. No. 7 (Trimmings for End and Back
		Leaf Table)
25060	7802	End Leaf Support Button with wood
		screw $1\frac{1}{2}$ in. No. 12 R. H. B. (Trim-
		mings for End and Back Leaf Table)
25074	7802	Pitman (adjustable) complete, with two
		each 558R, 1570R, 25075 and 25123, for
0 × ~= -		25287
25075	695	Pitman Adjusting Screw Washer for 25074

NO.	PLATE	NAME
25082	7802	Treadle for 25287
25086	7802	Wrench for 1507 and 1510, for 25287
25123		Pitman Adjusting Block for 25074
25133	7802	Band Wheel (two speed) 10 in. and 12 in.
		diam., with 2117 and 25010, for 25287
25136		Belt, size $\frac{5}{16}$ in., length $62\frac{1}{2}$ in., with 25029 , for 25287
25143	695	End Leaf Support Lever Hinge Pin for 25057
25149	7802	Back Leaf Sliding Hinge Rod for 25003.
25151	7802	" " " Plate for 25003.
25168		End Leaf Support Bracket for 25057
25169		" " Lever for 25057
25287		Stand (iron work) rocking treadle, com-
20201		plete, Nos. 7958, 11742, 25074, 25082,
		25086, 25133, 82985, two 82973 and
		four 748R
25868	3637	Guide
26026	3637	Serew Driver, large (Accessories)
26485	3637	Screw Driver, small (Accessories)
26795	7798	Corder Cord Guide for 28329 and 120207
26796	7798	" " Arm with 26798 and
		three 6037, for 28329 and 120207
26798	7798	Corder Cord Guide Bracket for 26796
26800	7797	Piping Attachment on Shank
26996	7796	Lifting Presser Foot with stitch set
27056	3637	Machine Button with wood screw 13/4 in.
		No. 14 R. H. B. (Accessories)
27303	7801	Bobbin Winder Frame Spring for 27649
27306	7800	Spool I in 101 21308
27307	7800	Stand for 27006
27308	7800	Bobbin Winder Spool Stand complete for 27549, Nos. 418E, 1562J, 2106, 10141,
		11241, 27306, 27307 and two each 2455
		and wood screws 1 in. No. 10
27330	7800	Bobbin Winder Spindle with 15072, for
		27649
27331		Bobbin Winder Stop Latch for 27649
27527		" Frame for 27649
27540		" " Base for 27649
27541		" " Pulley for 27649
27549		Bobbin Winder (swinging automatic,
		right hand) complete for 14535, Nos. 27308 and 27649
27555	3582	Thread Unwinder Spool Pin for 41451
27557		" "Stand with 138B,
		for 41454

		•
NO.	PLATE	NAME
27560	3582	Thread Unwinder Thread Guard Rod,
		26 in. long, for 41454
27649	7800	Bobbin Winder for 27549, Nos. 35D, 1620J,
		27303, 27330, 27331, 27527, 27540,
		27541, 50356p and two wood screws
0=0+0		1 in . No. 7
27916	3583	Bobbin Winder Brake (leather) for 41439
28084	3583	" " Rivet for 41439
28306	7797	Vibrating Presser Foot for 28307
28307	7797	Binder on Shank.
28314	3603	Lifting Presser Foot, for covering cord with thin leather
28315	3603	Vibrating Presser Foot for covering cord
20010	3003	with thin leather
28317	3603	Throat Plate (grooved) for 35291, for
#O011	0000	covering cord with thin leather
28323	7796	Lifting Presser Foot with teeth on bottom
20020	1100	of bend of toe part
28324	7796	Vibrating Presser Foot with teeth on
		bottom of bend of forked part
28325	3608	Lifting Presser Foot for 28329
28326	3608	Vibrating Presser Foot for 28329
28328	3608	Corder Cord Guide Bed for 28329
28329	3608	Corder (adjustable) complete, for buggy
		cushions, Nos. 190d, 1044d, 26795,
		26796 and 28328
28333	7799	Hemmer on Shank
28894	3612	Binder on Shank, for carpets
29633		Feed Rock Shaft Crank with 1571, for
		56880
32675	7808	Lifting Presser Bar Spring
35144	3624	Binder on Shank for 35145
35145		Binder complete, for patent leather or
		drill strip, to turn top edge under, for
		carpets, Nos. 5804, 5814, 5816, 5856
0.000	0000	and 35144
35291	3603	Feed Dog (grooved) for covering cord with thin leather
35364	7796	Lifting Presser Foot for 120061,120247
		and 120248
35365	7796	Vibrating Presser Foot for 120061,120247
		and 120248
36013	5708	Hemmer on Shank, for 1/4 in. to 1/2 in.
		hem, for canvas
36014		Hemmer on Shank, for 5% in. to 2 in.
		hem, for canvas
36015	5708	Feed Dog for 36013 and 36014
36016	5708	" " " 36015

NO.	PLATE	NAME
36111	7797	Piping Attachment
36340	5807	Binder Bed with two each 1036c and 1266c, for 36344 and 120061
36341	5807	Binder Edge Guide for 36344
36342	5807	" Guide (lower) for 36344
36343	5807	" (upper) for 36344
36344	5807	Binder (adjustable) complete, for leather
		binding, for canvas bags, leggings, etc., Nos. 286D, 671D and 36340 to 36343
36345	7796	Lifting Presser Foot for 36344
36346	7796	Vibrating Presser Foot for 36344
41398	3583	Bobbin Winder Bobbin Carrier Key for 41444
41400	3637	Machine Rest Pin, wood (Accessories)
		Nos. 41439 to 41447 for 41448
41439	7804	Bobbin Winder Base with 458c, 27916 and two 28084
41440	3581	Bobbin Winder Frame
41441	3581	" " Hinge Pin
41442	3581	Bobbin Winder Frame Spring
41443	3581	" Pulley with 155c
41444	7804	" "Spindle with 41398
41445	7804	" Stop Latch
41446	7804	" " " Hinge Pin
41447	3581	" Tripping Arm with 176D.
41448	7804	" for 41449, Nos. 2269,
		41439 to 41447, two 4784 and three wood screws 1 in. No. 7
41449		Bobbin Winder (swinging automatic,
11110		right hand) complete, for 14535, Nos.
14.150	0.00	41448 and 41454
$41450 \\ 41451$	3582	Thread Unwinder Spool Rest for 41451 " " 41450 with
41451		138B and 27555, for 41454
41454	3582	Thread Unwinder complete, for one large
41494	0004	spool, for 41449, Nos. 27557, 27560,
		41451, 41514, 60609 and three wood screws 1¼ in. No. 12
41514	3582	Thread Unwinder Spool Weight, 4 in. diam., with 41515, for 41454
41515	9509	Thread Unwinder Spool Weight Centre
41515	3583	Pin for 41514
41544	5830	Binder Edge Guide Screw Washer for 120061
46528	7803	Brace Section (left) with 46629, for 46662
46629		Band Wheel Crank Screw Centre 297c
		with 1507s, for 46663 and 82985

NO.	PLATE	NAME
46629		
40029		Treadle Screw Centre 297c with 1507s, for 46528, 46663 and 82985
46662	7803	Brace (sectional) complete for 25287, Nos. 46528, 46663 and three 880n
46663	7803	Brace Section (right) with two 46629, for 46662
46667		Brace for 82985
50356p	7801	Bobbin Winder Frame Hinge Screw for 27649
56514	—	Shuttle Cylinder 12093 with 773F and 12095, for 5751, obsolete
56752		Guide Bar 3126 with 2361 and two 2362, for 56844
56764	·	Needle Bar Connecting Link 4898 with 15472
56812		Oscillating Rock Shaft Hinge Pin 3052 with 1513J, for 8163
56844		Guide Bar 56752 with 337p and 3137, for 4730
56847		Needle Bar Connecting Link 3098 with 15472, obsolete
56870	7808	Face Plate Thread Guard for 13256
56880		Feed Rock Shaft complete, Nos. 3042 and 29633.
60608	3582	Thread Unwinder Thread Guard for 60609
60609		Thread Unwinder Thread Guard complete for 41454, Nos. 330p, 828c, 1560c, 2103, 5769, 17547, 60608 and two 2102
82973	5216	Leg for 25287
82985	5216	Brace 46667 with three 46629, for 25287.
	:	Nos. 120058 to 120060 for 120061
120058	5830	Binder Edge Guide
120059	5830	" Guide (lower)
120060	5830	" (upper)
120061	5830	Binder (adjustable) complete, for ½ in.
		to 1½ in. leather binding, for short curves, Nos. 181p, 286p, 36340, 41544 and 120058 to 120060
120099	7797	Lifting Presser Foot for 26800
120100	7797	Vibrating Presser Foot for 26800
120206	7798	Corder Cord Guide Bed with 457c, for
		120207
120207	7798	Corder (adjustable) complete, for short
		turns on cushions, Nos. 190d, 1044d, 26795, 26796 and 120206
120242	7790	Binder Bed with 1036c, for 120247 and 120248

NO.	PLATE	NAME
120243	7791	Binder Folder (lower) for 120248
120244	7790	" (upper) for 120247 and
		120248
120245	7790	Binder Guide (centre) for 120247 and
		120248
120246	7790	Binder Guide (lower) for 120247
120247	7790	Binder (adjustable) complete, to turn in
		upper edge only, for light or medium
		weight material, Nos. 286p, 120242 and
		120244 to 120246
120248	7791	Binder (adjustable) complete, to turn in
		both edges, for light or medium weight
		material, Nos. 286D and 120242 to
		120245
120293	7798	Lifting Presser Foot (grooved) for 120207
120294	7798	Vibrating Presser Foot (grooved) for
		120207
120342	3637	Oiler (copper plated) with 120343 (Acces-
		sories)
120343	3637	Oiler Spout, $3\frac{1}{2}$ in. long, for 120342
124535		Machine Cushion (rubber) for 124537
124536		Machine Cushion Tack for 124537
124537		" " 124535 with 124536
		(Trimmings for End and Back Leaf
		Table)

SINGER Needles should be used in SINGER Machines. These Needles and their Containers are marked with the Company's Trade Mark "SIMANCO.**"

Needles in Containers marked
"FOR SINGER MACHINES"
are NOT **SINGER** made needles. 2

PLATE 685—FULL SIZE




PLATE 691-FULL SIZE




PLATE 692-FULL SIZE




PLATE 693-FULL SIZE




PLATE 695-FULL SIZE




PLATE 3581-ONE-HALF SIZE

PLATE 3582-ONE-FOURTH SIZE ---27560

PLATE 3583-FULL SIZE


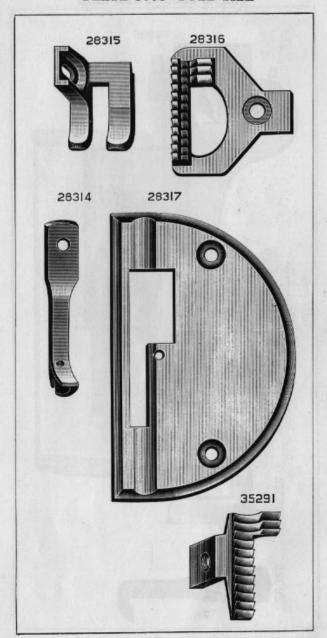
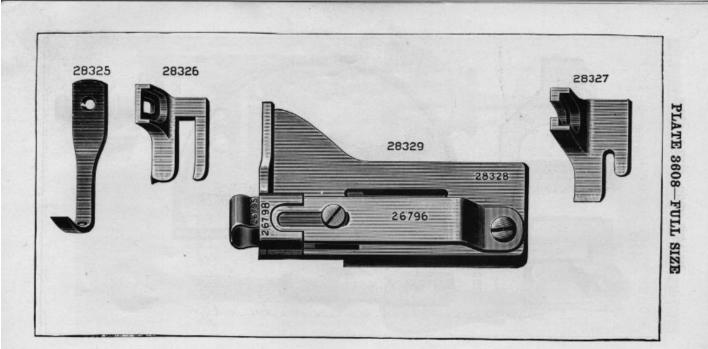


PLATE 3603-FULL SIZE





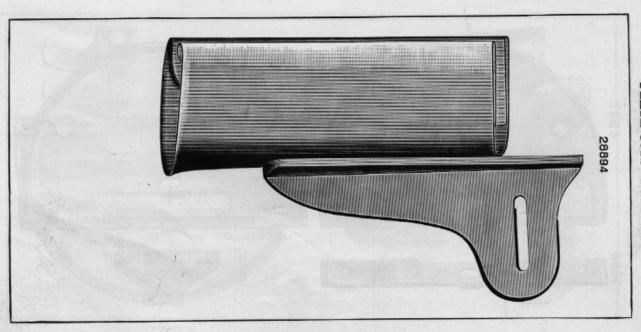


PLATE 3612—FULL SIZE

PLATE 3618—FULL SIZE




PLATE 3624—FULL SIZE

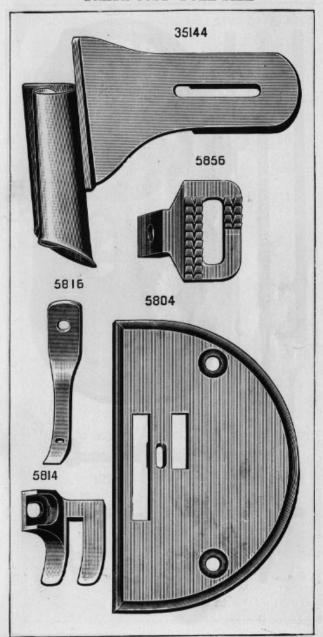
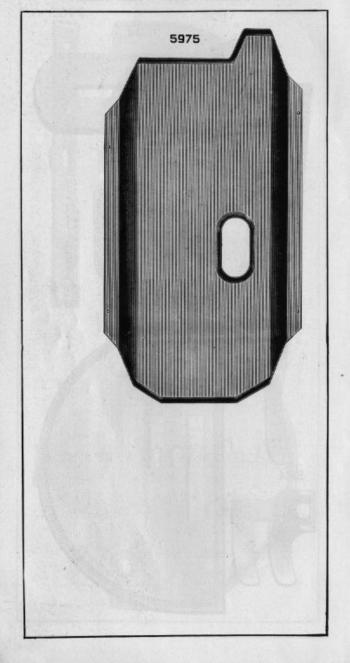


PLATE 3627-ONE-FOURTH SIZE



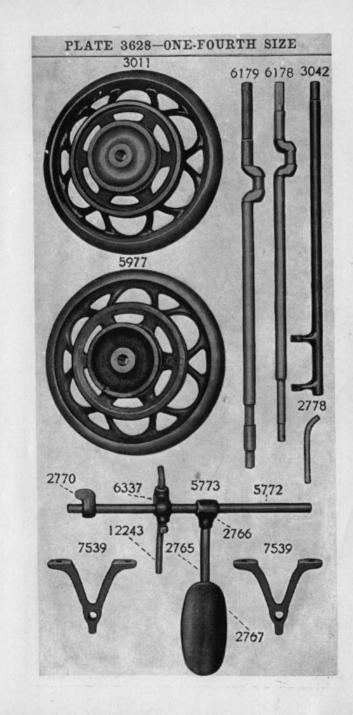




PLATE 3629-ONE-HALF SIZE

PLATE 3630-ONE-HALF SIZE 5996 8166 4264 2058 3100 WWW.











PLATE 3634-FULL SIZE 2022 5965









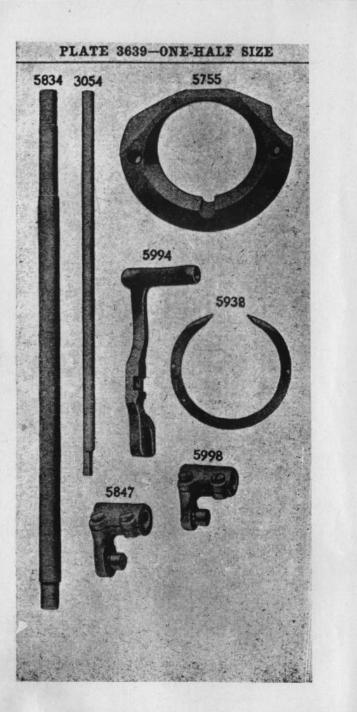



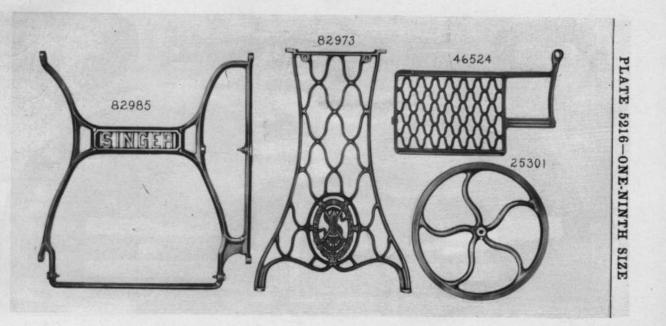



PLATE 3640-FULL SIZE




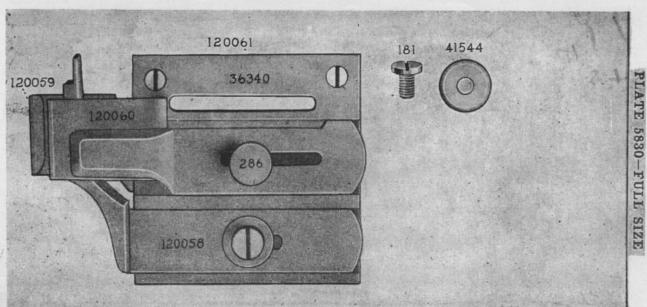











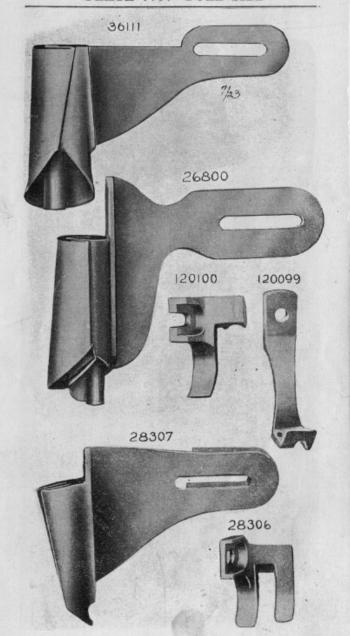



















PLATE 7800-ONE-HALF SIZE

PLATE 7801-FULL SIZE



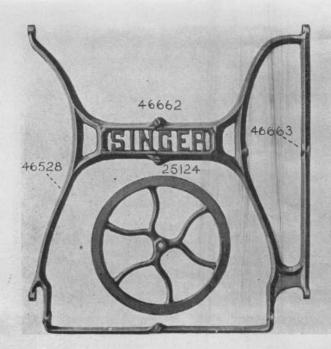





PLATE 7803-ONE-EIGHTH SIZE

PLATE 7804-ONE-HALF SIZE







41446

PLATE 7807-FULL SIZE




PLATE 7808-FULL SIZE




PLATE 7809-FULL SIZE

13265



13262



13258

