69-5
69-6
69-7
69-8
69-9
69-10
69-11
69-12
69-13
69-14
69-15
69-15
69-17
69-18
69-19
69-22

FORM 18202—REVISED November, 1931 FRINTED IN U. S. A.

LIST

OF

PARTS



MACHINES Nos. 69-5 to 69-19 and 69-22

THE SINGER MANUFACTURING COMPANY

#### COPYRIGHT, U. S. A. 1915, 1916, 1917, 1922, 1923, 1924, 1926, 1927, 1929 and 1931 by The Singer Manufacturing Co. All Rights Reserved for All Countries

فسيح بالمراجع

# INDEX

#### PAGE Machine No. 69-5 \*\* « · 44 " 69-9 ..... 22 " " " " " " 44 44 44 " 44 " Рвотестов..... 59 STARTING LEVER ROCK SHAFT (FOR 1600 SERIES MOTORS).. 61 STARTING LEVER ROCK SHAFT (FOR 1800 SERIES MOTORS) .. 61 241.225

## **INSTRUCTIONS FOR ORDERING**

In ordering from this list, use ONLY the part NUMBER in the FIRST column.

The number stamped on a Sewing Machine Part is in every case the number of the single part only.

Every combination of parts sent out as such has its specific number, which, although not stamped on the parts, must be

used when ordering the combination.

Each number always indicates the SAME PART in whatever list it appears, or for whatever machine.

The letters after some of the numbers indicate the style of finish only, as follows:

A--Hardened, Polished, Nickel Plated and Buffed
B--Polished, Nickel Plated and Buffed
C--Hardened Only
D-Polished Only
E--Soft, Not Polished
F--Hardened and Polished
H-Blued
J--Nickel Plated Only
K--Hardened and Nickel Plated
L-Brass Plated
M-Oxidized
N--Japanned, Dull
P--Japanned, Bright
R-Merlized
T.-Copper Plated
T. B--Copper and Nickel Plated Only
K.-Hardened. Polished, Copper and Nickel Plated
T. B--Copper and Nickel Plated Only
T. K.--Hardened, Copper and Nickel Plated
T. Mardened, Nickel Plated
T. Mardened, Nickel Plated
T. L--Copper Plated and Oxidized
T. L--Copper and Nickel Plated
T. B--Copper and Nickel Plated
T. Mardened, Nickel Plated, Nickel Plated
T. Mardened, Nickel Plated, Nickel Plated
T. Mardened, Nickel Plated, Nickel Plated,

These letters MUST BE USED when they appear in the list; and AFTER the number as in the list.

In this series:

1 to 1500 and 50001 to 51500 are Screw Numbers

1501 to 1800 and 51501 to 51800 are Nut Numbers


1801 to 2000 and 51801 to 52000 are Roller Numbers

2001 to 50000 and 52001 and upward are numbers of Machine Parts

The figures in the second column refer only to the plates, illustrating the parts, and are NOT TO BE USED in ordering.

Parts marked with an asterisk (\*) are furnished only when repairs are made at factory.

# LIST OF PARTS COMPLETE



## MACHINE No. 69-5

FOR SEWING FLAT BUTTONS UPON KNEE TROUSERS, COAT SLEEVES AND OTHER GARMENTS. MAKES CROSSED STITCHES IN FOUR HOLE BUTTONS AND CAN BE ADJUSTED FOR TWO HOLE AND BAR BUTTONS. MAKES EIGHTEEN CROSS AND THREE TYING STITCHES.

NO.	PLATE	NAME
*55405		Arm with 4449, 17844 and two 164E
4389	5042	" Dowel Pin.
4448	3722	" Oil Tube, for intermediate bearing
880£	3724	" Screw
17702	5000	" Shaft
17703	5001	" " Bushing (back)
50333c	5042	"""" Adjusting
		Screw
$1520 \mathrm{E}$	3724	Arm Shaft Bushing (back) Adjusting
		Screw Nut.
*4449		Arm Shaft Bushing (front)
124674	8583	" Side Cover
190 <b>J</b>	3710	" " " Screw

\*\*\*\*

NO. PLATE	NAME
18498 5044	Belt Cover
<b>39290</b> 5001	" " Bracket with 184E and 17741.
184E 5021	" " Screw Stud
17741 5008	" " Stud
217, 3731	" " Screw
39222 5001	" Shifter
63976 8582	" " Clamp
1255p 5021	" " Screw
17706 3704	Button Clamp (left) with 17723, for 17898
17707 3704	" " (right) with 17723, for 17898
17899 3708	" " (left) with 17723, for 17904
17900 3708	" " (right) with 17723, for 17904
39238 3747	" " (left) with 9311 and 17723,
09200 0141	for 63928
39239 3747	Button Clamp (right) with 9311 and 17723,
00200 0141	for 63928
17901 3704	Button Clamp Arm with 17711, 17714,
11001 0,01	and 23227, for 17898 and 17904
63927 7205	Button Clamp Arm with 17714 and
	63788, for 63928
17710 3704	Button Clamp Arm Hinge Plate
1176 3704	""""""""""""""""""""""""""""""""""""""
17711 3704	" " " Hook for 17901
	<b>~~</b> , <i>(c (c (c (c (c (c (c (c</i>
1175j 3704	" " Hinge Screw
17708 3710	" " Lifter with 17866
190, 3710	" " Screw
17712 3710	" " Pressure Spring for 17898
	and 17904
39241 3748	Button Clamp Pressure Spring for 63928
17713 3710	" " " Bracket
1177 D 3710	" " " Screw
17714 3704	" " Guide Block
1178J 3710	" " " Screw
17716 3705	" " Spreader for 17898 and
	17904
39242 3748	Button Clamp Spreader for 63928
17717 3705	" " " Lever
50237к 3705	" " " HingeScrew
1180J 3705	" " " Locking
	Thumb Screw
17718 3705	Button Clamp Spreader Lever Locking
	Thumb Screw Washer.
1182j 3705	Button Clamp Spreader Screw
17719 3705	" " Spring
1181/ 3705	" " Screw
· 17720 3705	" " Steady Pin
11120 0700	Sourcey and states to the

. .

## PARTS FOR MACHINE No. 69-5

	NO.	PLATE	NAME
•	17721	3705	Button Clamp Spring, for flat buttons, for 17898
	17938	3705	Button Clamp Spring, for stud back buttons, for 17898
	17902	3708	Button Clamp Spring, for flat buttons, for 17904
	17939	3708	Button Clamp Spring, for stud back buttons, for 17904
	39244	3747	Button Clamp Spring (left) for flat buttons, for 63928
	39245	3747	Button Clamp Spring (right) for flat buttons, for 63928
	39246	3748	Button Clamp Spring (left) for stud back buttons, for 63928
	39247	3748	Button Clamp Spring (right) for stud back buttons, for 63928
	39340	5027	Button Clamp Spring for 39341
	39341		" " 39340 with 39342
			for flat or stud back buttons, for 17904
	39342	5027	Button Clamp Spring Plate
	2361	3705	" " Screw for 17898 and
	2000	0.00	17904
	2291	5017	Button Clamp Spring Screw for 63928
	23227	3705	" " Steady Pin for 17901
	9311	3747	" " Steady Pin for 17901 " " " " " " 39238
		0111	and 39239
	17722	3705	Button Clamp Stop with two 17720, for
	11122	. 0100	17898
	17903	3708	Button Clamp Stop with two 17720, for
			17904
	39248	3748	Button Clamp Stop with two 17720, for 63928
	1183;	3705	Button Clamp Stop Screw
	17723	3704	" " Stud
•	17898	3703	Button Clamp (universal) complete, for
			14 to 36 line buttons, Nos. 236, 1180,
			1181 <sub>J</sub> , 1182 <sub>J</sub> , 1183 <sub>J</sub> , 17706, 17707, 17716
			to 17719, 17721 or 17938, 17722, 17901,
			50237 x and two 11751
	17904		Button Clamp (universal) complete, for
	11001	•	26 to 46 line buttons, Nos. 236, 1180,
			1181 <i>J</i> , 1182 <i>J</i> , 1183 <i>J</i> , 17716 to 17719,
			17899 to 17901, 17902 or 17939, 17903,
			$50237\kappa$ and two $1175J$
			JU201 K 2111 (WU 1110)

)

÷

1.1

.

NO. PLATE	NAME
63928	Button Clamp (universal) complete, for
	10 to 50 line thin buttons, Nos. 1180,
	1181 <i>J</i> , 1182 <i>J</i> , 1183 <i>J</i> , 17717 to 17719,
	39238, 39239, 39242, 39244 or 39246,
÷	39245 or 39247, 39248, 50237к, 63927
	and two each 2291 and 11751
4292 5002	Crank Connecting Rod.
375c 3724	" " Hinge Screw
1518E 3718	" " " " Nut.
	1446.
*55407	Cylinder
18388 5008	DIOCK
1300p 3748	DULCW
18427 5001	" End Cover with 18428, 18444 and
	three 4604
18428 5008	Cylinder End Cover Bracket
18444 5008	" " " Hinge Pin
4604 5008	" " " Rivet
18379 5008	" " " Spring
217E 3731	" " " Screw
17724 5001	Face Plate
*63736	" " 17724 with 2105
17725	Face Plate complete, Nos. 448c, 600c,
17720	
	1560c, 2103, 2107, 2124, 2127, 63736
	1, 1,000, 1,0100
	and two each 2333 and 2102
164 <i>j</i> 3724	Face Plate Screw
164J 3724 2107 3722	
	Face Plate Screw
2107 3722	Face Plate Screw.           " " Thread Guard
2107 3722 233J 3722	Face Plate Screw.         " " Thread Guard
2107 3722 233j 3722 55376 8585	Face Plate Screw.         " " Thread Guard
2107 3722 233J 3722	Face Plate Screw.         "       "Thread Guard.         "       "Screw.         "       "Screw.         Feed Across Connection with 21358, 55377         and four 1057E.         Feed Across Connection 55376 with
2107         3722           233j         3722           55376         8585           55378	Face Plate Screw.         " Thread Guard
2107 3722 233J 3722 55376 8585 55378 *21358	Face Plate Screw.         " Thread Guard
2107 3722 233j 3722 55376 8585 55378 *21358 1057E 8584	Face Plate Screw.         " Thread Guard
2107         3722           233j         3722           55376         8585           55378            *21358            1057в         8584           *55377	Face Plate Screw.         " Thread Guard
2107 3722 233j 3722 55376 8585 55378 *21358 1057m 8584 *55377	Face Plate Screw.         " Thread Guard
2107 3722 233j 3722 55376 8585 55378 *21358 *21358 1057E 8584 *55377 1057E 8584 18356 5006	Face Plate Screw.         " Thread Guard
2107 3722 233j 3722 55376 8585 55378 *21358 1057E 8584 *55377 1057E 8584 18356 5006 50598c 8584	Face Plate Screw.         " " Thread Guard
2107 3722 233j 3722 55376 8585 55378 *21358 *21358 *21358 1057E 8584 *55377 1057E 8584 18356 5006 50598c 8584 1676c 5008	Face Plate Screw.         "" Thread Guard         "" Screw         Feed Across Connection with 21358, 55377         and four 1057E.         Feed Across Connection 55376 with 50598c and 55381.         Feed Across Connection Cap (lower)         "" "" " " Screw"         "" " " Screw"         "" " Regulator with 1952"         "" " Ball Screw Stud"         "" " " Nut
2107 3722 233j 3722 55376 8585 55378 *21358 1057E 8584 *55377 1057E 8584 18356 5006 50598c 8584	Face Plate Screw.         " " Thread Guard
2107 3722 233j 3722 55376 8585 55378 *21358 *21358 *21358 1057E 8584 *55377 1057E 8584 18356 5006 50598c 8584 1676c 5008	Face Plate Screw.         "" Thread Guard         "" Screw         Feed Across Connection with 21358, 55377         and four 1057E.         Feed Across Connection 55376 with 50598c and 55381.         Feed Across Connection Cap (lower)         "" "" " " Screw"         "" " " Screw"         "" " Regulator with 1952"         "" " Ball Screw Stud"         "" " " Nut
2107 3722 233j 3722 55376 8585 55378 *21358 *21358 *21358 1057E 8584 *55377 1057E 8584 18356 5006 50598c 8584 1676c 5008	Face Plate Screw.         ""Thread Guard
2107 3722 233j 3722 55376 8585 55378 *21358 *21057 *	Face Plate Screw.         ""Thread Guard
2107 3722 233j 3722 55376 8585 55378 *21358 *21358 *21358 *21358 *21358 *55377 1057b 8584 *55377 1057b 8584 18356 5008 17738 5008 18357 5008	Face Plate Screw.         " Thread Guard
2107 3722 233j 3722 55376 8585 55378 *21358 *21358 *21358 *55377 8584 *55377 1057m 8584 *55377 1057m 8584 18356 5006 50598c 8584 1676c 5008 17738 5008 18357 5008 690n 3748	Face Plate Screw.         ""Thread Guard
2107 3722 233j 3722 55376 8585 55378 *21358 *21358 *21358 *55377 8584 *55377 10571 8584 18356 5006 50598c 8584 1676c 5008 17738 5008 18357 5008 6901 3748 1952 5008	Face Plate Screw.""" Thread Guard.""" Thread Guard.""" Screw.""" Screw.Feed Across Connection with 21358, 55377and four 1057E.Feed Across Connection 55376with 50598c and 55381.Feed Across Connection Cap (lower)."""""""""""""""""""""""""""""""""""
2107 3722 233j 3722 55376 8585 55378 *21358 1057E 8584 *55377 1057E 8584 18356 5006 50598c 8584 1676c 5008 17738 5008 18357 5008 18357 5008 18357 5008 18358 5002	Face Plate Screw.         ""Thread Guard
2107 3722 233j 3722 55376 8585 55378 *21358 *21358 *21358 *55377 8584 *55377 10571 8584 18356 5006 50598c 8584 1676c 5008 17738 5008 18357 5008 6901 3748 1952 5008	Face Plate Screw.         ""Thread Guard

۲ġ

#### PARTS FOR MACHINE No. 69-5 11

NO. PLATE	NAME East American Shaft Create (back) with 160m
18360 5008	Feed Across Shaft Crank (back) with 160E
F 5901 0504	and 200c Feed Across Shaft Crank (back) Ball Stud
55381 8584	" " " " " " " " "
200c 5008	
	Set Screw
$160 \pm 5008$	Feed Across Shaft Crank (back) Clamping
	Screw
18362 5007	Feed Across Shaft Crank (front) with 160E
	and 18363
$160 \pm 5008$	Feed Across Shaft Crank (front) Clamp-
	ing Screw
18363 5007	Feed Across Shaft Crank (front) Stud
18364 5007	""""""Slide
	Block
18395 5004	Feed Cam with two each 1192c, 17874
10000 0001	and four 1901
18415 5007	Feed Cam Driving Worm with 1441c and
10410 0007	1442c
1442c 5021	Feed Cam Driving Worm Position Screw.
1441c 5021	000 0010
17797 5004	W neer with 1000
3012 3722	1 111
453c 5007	Derociew
18384 5007	······································
1192c 3724	Set Screw
62155 8585	Snait
1653c 3724	Nut
17800 5013	Trate (mm) for hat purcons
17923 5013	(thick) for round bottom but-
	tons
*18445 5002	Feed Plate Carrier Bar
18365	" " " " 18445 with 934 <b>s</b> ,
	1195E, 1221с, 17743, 18366, 18390, two
	55300 and four 17806
18366 5007	Feed Plate Carrier Bar Block
18367 5007	""" " " Cover
1221c 5007	" " " Screw
55300 5042	" " " Steady Pin.
17805 5007	" " " Pivot Block
1194 <sub>D</sub> 5007	" " Screw
18390 5007	" " " Plate
934j 5007	" " " Screw
1654c 5013	" " Nut
17806 5013	" " Position Stud
1195E 5013	" " Screw Stud
17742 5006	" Regulator with 1953
	—

, ;;

10

STATE TO ALL

îa 3

li renit

i.

NO.	PLATE			NAME		
18369	5006	Feed 1	Regulato			0в, 17732
10000	0000					·, -···
*17732						
	5008	"	"	"		rew
8589	3722	64	"	**		Pin
+-	3710	"	"	**		
17744	5009	"	44	Hinge		
	5009		"	0		
1953	5021	"	**			rew Stud
1900	0021	with	16550			
10550	E091					rew Stud
10000	5021					
1 (017	5015					rew Stud
14017	9019					
1100-	- =000					· · · · · · · · · · · ·
	5009	reea.	Regulato			
17745	5009	"				
	b 5009					
55319	8582	Knue				
55320	8582	"				
55321	8582	"	(station			
*55322		"	"	Brac		• • • • • • • • • •
42639	8584	"	"		rin.	•••••
50117J						7000
18370	5000	44				7822
18371	5015	"	" Cap	<b>.</b>		
217.		**				
18372	5016	"	" Coi			17
. 190.		"				
7071	5008				- VV	asher
17915	5016	"		~		ck 17915
17917	. — —					14910
17916	5016	Knite "				ck Stud
39297	5016	1				90j, 1420e,
* > = = =						
	f 5016	Knife "		wing Lev	er ninge	Screw
	c 5016	"		 		14.00
39298		"			LOCK i	Stud
17919		"		 	"	" Spring
190	ј 3710					. 7 .
				· · · · · · · · ·		••••
1420	<b>е 5016</b>	Knife	Bar Dr	iving Lev	ver Lock	Stud Stop
		Scr	ew			
18373	5015	Knife	Bar Ra	ck		
17822	5015	"	"	Rivet.		
39235		"	Cam L	ever Body	y	
39409		**	"	""		with 39460
40 200				12		

	PAR	TS FOR MACHINE No. 69-5 13
NO. 39329		NAME Knife Cam Lever complete, Nos. 19793
		and 39409
18470	5028	Knife Cam Lever Bracket with 1177D
8589	$\cdot 3722$	" " " Dowel Pin

1

**\*** 

ì. (**1**)

1

12 ÷.

į.

! ,

40

	and 39409
18470 5028	Knife Cam Lever Bracket with 1177D
$8589 \pm 3722$	" " " Dowel Pin
$670 \pm 5021$	" " " Screw
50029c 3759	" " Hinge Screw
18471 3759	" " " " Bushing
*18472	<i>"""</i> " " 18471
	with 50029c
1177ь 3710	Knife Cam Lever Hinge Screw Bushing
	Clamping Screw
1980 3759	Knife Cam Lever Roller and Screw Stud with 1654c
1654c 5013	Knife Cam Lever Roller and Screw Stud
	Nut
39330 3759	Knife Cam Lever Slide with 1980
39460 —	""""" 39330 with 1255D
	and 39331
1255 D 5021	Knife Cam Lever Slide Screw
39331  3759	Washer
19793 5015	" " " Steady Pin
17825 5015	" Holder with 17826, 17830 and two
	7298
55323 ——	Knife Holder 17825 with 1198c, 17829,
	55319 and 55320
17826 5015	Knife Holder Pinion.
7298 5015	" " Dowel Pin
17827 5015	" " " Stud
17828 5015	" " " Bracket with
	17827
50018f 5021	Knife Holder Pinion Stud Bracket Screw
1698c 5021	cc cc cc cc cc cc
	Nut
1198c 5015	Knife Screw
17829 5015	" Thread Holder
17830 5015	" " Position Pin
17831 5002	Needle Bar with 237F
*39203 3718	" " Connecting Link
377c 3718	" " " Hinge Screw
1518E 3718	
	Nut
21629 3718	Needle Bar Connecting Stud with 155c
155c 3718	" " " Set Screw
39350 5029	" " Thread Nipper Driving Lever
99990 9078	(adjustable) with 39351 and two 3351.
	· •
39351 3759	Needle Bar Thread Nipper Driving Lever
	Extension

\_\_\_\_

. ,

÷, i

NO. PLATE	NAME
335/ 3759	Needle Bar Thread Nipper Driving Lever
0000 0100	Extension Screw
1196c 3721	Needle Bar Thread Nipper Driving Lever Hinge Screw
39352 5029	Needle Bar Thread Nipper Driving Lever Spring
17834 3718	Needle Bar Thread Nipper Lever with 17835
17835 3718 1200p 3718	Needle Bar Thread Nipper Lever Bushing """"Hinge
	Screw
39276 5009	Needle Bar Thread Nipper Lever Spring
1329」 5009	« « « « <del>«</del> « «
	Screw
17837 5019	Needle Bar Thread Nipper Rod
17838 3718	
1651E 5021	Stud Needle Bar Thread Nipper Rod Adjusting Stud Lock Nut
17839 3718	Needle Bar Thread Nipper Rod Arm with 196F
196f 3718	Needle Bar Thread Nipper Rod Arm Set Screw
17840 5001	Needle Bar Thread Nipper Rod Support
1901 3710	<i></i>
	Screw
237г 3724	Needle Set Screw
*6022 5001	Oscillating Rock Shaft with 4784
55278	Oscillating Rock Shaft complete, Nos. 1513J, 6022 and 6489
6489 5001	Oscillating Rock Shaft Hinge Pin
15133 3724	" " " " " Nut
4784 5009	" " " Oil Pad
18385 5002	" Shaft
18386	" " Crank
18387 5017	Oscillating Shaft Crank complete, Nos. 237F, 1519E, 15171 and 18386
2049 5017	Oscillating Shaft Crank Pin
237F 5017	" " Set Screw
15170 5017	" " " Slide Block " " " " Cap
226e 8584	" " " " " Cap Screw
12424 5017	Oscillating Shaft Crank Slide Block Cap Screw Washer
	Oscillating Shaft Crank Slide Block Screw
1035c 5017	Stud

#### PARTS FOR MACHINE No. 69-5 15

NO. PLATE	NAME
1519E 5017	Oscillating Shaft Crank Slide Block Screw
10196 0011	Stud Nut
15171 5017	Oscillating Shaft Crank Slide Block
101/1 001/	complete, Nos. 226E, 1035c, 12424 and
	15170
2058 5002	Presser Bar
17841 3718	" Collar with two 196F
196F 3718	Det Derew
17842 3718	" " Guide Bracket with 453c
453c 5007	" " " Set Screw
17843 5006	" " Lifting Lever
17844 5006	" " " " Bracket
164E 3724	" " Screw
1201c 5021	" " " Hinge Screw
17845 5019	"""" <b>Rod</b>
17846	""""Chain
32675 8582	" " Spring
63975 8583	Pulley (loose) $2\frac{3}{4}$ in. diam
17848 5003	" " Bushing
2269 3722	" " Position Pin
1202R 3724	" " Cap Screw
17942 5003	" (tight) 2 <sup>7</sup> / <sub>8</sub> in. diam., with 2269
2022 3722	" " Pin
	The second secon
17955 ——	Pulleys complete, Nos. 1202R, 1206C,
17955 —	Pulleys complete, Nos. 1202R, 1200C, 17848, 17854, 17942 and 63975
17955 — 2996 5017	17848, 17854, 17942 and 63975 Shuttle Bobbin
	17848, 17854, 17942 and 63975 Shuttle Bobbin
2996 5017	17848, 17854, 17942 and 63975 Shuttle Bobbin " " Case " " Latch
2996 5017 62739 8584	17848, 17854, 17942 and 63975 Shuttle Bobbin " " Case " " Latch " " Lever
2996 5017 62739 8584 15140 5017	17848, 17854, 17942 and 63975 Shuttle Bobbin " " Case " " Latch
2996501762739858415140501729735017	17848, 17854, 17942 and 63975 Shuttle Bobbin " " Case " " Latch " " Lever
2996501762739858415140501729735017	17848, 17854, 17942 and 63975 Shuttle Bobbin ""Case Shuttle Bobbin Case Latch Spring
299650176273985841514050172973501729745017	17848, 17854, 17942 and 63975 Shuttle Bobbin
2996         5017           62739         8584           15140         5017           2973         5017           2974         5017           2975         5017	17848, 17854, 17942 and 63975 Shuttle Bobbin ""Case Shuttle Bobbin Case Latch Spring
2996 5017 62739 8584 15140 5017 2973 5017 2974 5017 2975 5017 592E 5017	17848, 17854, 17942 and 63975 Shuttle Bobbin ""Case ""Fulcrum Pin  Shuttle Bobbin Case Latch Spring Shuttle Bobbin Case Hinge, Nos. 2973, 2974 and 15140
2996 5017 62739 8584 15140 5017 2973 5017 2974 5017 2975 5017 592E 5017	17848, 17854, 17942 and 63975 Shuttle Bobbin ""Case ""Case ""Case ""Case ""Case ""Case ""Case ""Latch ""Lever ""Ever """Fulcrum Pin Shuttle Bobbin Case Latch Spring """Stop Screw Shuttle Bobbin Case Hinge, Nos. 2973, 2974 and 15140 Shuttle Bobbin Case Position Finger
$\begin{array}{ccccccc} 2996 & 5017 \\ 62739 & 8584 \\ 15140 & 5017 \\ 2973 & 5017 \\ 2974 & 5017 \\ 2975 & 5017 \\ 592 \pm & 5017 \\ 15141 & \end{array}$	17848, 17854, 17942 and 63975 Shuttle Bobbin ""Case ""Fulcrum Pin  Shuttle Bobbin Case Latch Spring Shuttle Bobbin Case Hinge, Nos. 2973, 2974 and 15140
$\begin{array}{ccccccc} 2996 & 5017 \\ 62739 & 8584 \\ 15140 & 5017 \\ 2973 & 5017 \\ 2974 & 5017 \\ 2975 & 5017 \\ 592 \pm & 5017 \\ 15141 & \\ 15027 & 5017 \end{array}$	17848, 17854, 17942 and 63975 Shuttle Bobbin ""Case ""Fulcrum Pin  Shuttle Bobbin Case Latch Spring Shuttle Bobbin Case Hinge, Nos. 2973, 2974 and 15140 Shuttle Bobbin Case Position Finger
$\begin{array}{cccccccc} 2996 & 5017 \\ 62739 & 8584 \\ 15140 & 5017 \\ 2973 & 5017 \\ 2974 & 5017 \\ 2975 & 5017 \\ 592 \pm & 5017 \\ 15141 & \\ 15027 & 5017 \\ 2523 & 5017 \\ 2523 & 5017 \end{array}$	17848, 17854, 17942 and 63975 Shuttle Bobbin
$\begin{array}{cccccccc} 2996 & 5017 \\ 62739 & 8584 \\ 15140 & 5017 \\ 2973 & 5017 \\ 2974 & 5017 \\ 2975 & 5017 \\ 592 \pm & 5017 \\ 15141 & \\ 15027 & 5017 \\ 2523 & 5017 \\ 2523 & 5017 \end{array}$	17848, 17854, 17942 and 63975 Shuttle Bobbin
$\begin{array}{cccccc} 2996 & 5017 \\ 62739 & 8584 \\ 15140 & 5017 \\ 2973 & 5017 \\ 2974 & 5017 \\ 2975 & 5017 \\ 592                                  $	17848, 17854, 17942 and 63975 Shuttle Bobbin
$\begin{array}{cccccccccccccccccccccccccccccccccccc$	17848, 17854, 17942 and 63975 Shuttle Bobbin """Case """Latch """"Latch """"Lever """""Eulerum Pin Shuttle Bobbin Case Latch Spring """""Stop Screw Shuttle Bobbin Case Hinge, Nos. 2973, 2974 and 15140 Shuttle Bobbin Case Position Finger """""Rivet Shuttle Bobbin Case complete, Nos. 591F, 592E, 2523, 2975, 15027, 15141, 15278 and 62739 Shuttle Body
2996         5017           62739         8584           15140         5017           2973         5017           2974         5017           2975         5017           592E         5017           15141         —           15027         5017           2523         5017           15277         5017           21562         5017           591F         5017	17848, 17854, 17942 and 63975 Shuttle Bobbin
$\begin{array}{cccccccccccccccccccccccccccccccccccc$	17848, 17854, 17942 and 63975 Shuttle Bobbin
2996         5017           62739         8584           15140         5017           2973         5017           2974         5017           2975         5017           592E         5017           15141         —           15027         5017           2523         5017           15277         5017           21562         5017           591F         5017	17848, 17854, 17942 and 63975 Shuttle Bobbin
$\begin{array}{cccccc} 2996 & 5017 \\ 62739 & 8584 \\ 15140 & 5017 \\ 2973 & 5017 \\ 2974 & 5017 \\ 2975 & 5017 \\ 592 \pm & 5017 \\ 15141 & \\ 15027 & 5017 \\ 2523 & 5017 \\ 15277 & 5017 \\ 21562 & 5017 \\ 15278 & 5017 \\ 21561 & 5017 \\ \end{array}$	17848, 17854, 17942 and 63975 Shuttle Bobbin
$\begin{array}{ccccccc} 2996 & 5017 \\ 62739 & 8584 \\ 15140 & 5017 \\ 2973 & 5017 \\ 2974 & 5017 \\ 2975 & 5017 \\ 592 & 5017 \\ 15141 & \\ 15027 & 5017 \\ 2523 & 5017 \\ 15277 & 5017 \\ 21562 & 5017 \\ 591 & 5017 \\ 15278 & 5017 \\ \end{array}$	17848, 17854, 17942 and 63975 Shuttle Bobbin

-

. М.

163

.

ł, 1

.

-

٢,

. 4

.

۹.

. . -

1

٠,

NO. PLATI	
2049 5017	
462c 5017	Det Derew
18411	Race Body
21623 5018	Cap
662p 5018	Screw
2523 5018	" " Steady Pin
18429 5018	Ring
18413 5018	spring
1289d 5018	" " " Screw
18430 5018	Shuttle Race (flexible) complete, Nos.
1	662D, 2523, 18411, 18429, 21623 and
	two each 1289p and 18413
171 d 5018	Shuttle Race Screw
17853 5003	Starting Lever
1262c 5021	" " Hinge Screw
1662c 5021	" " " Nut
17886 5019	" " Pitman
$17854 \ 3721$	Stop Cam
17855 3721	" " Interlocking Rod
55388 8585	"" " " Case
55389	"""55388
	with 18443 and two 1931
55418	Stop Cam Interlocking Rod Case 55389 .
	with 63976 and two 1255p
*55285	Stop Cam Interlocking Rod Case 55418
	with 1318D, 17855, 17863, 17864 and
	39222
39346 5028	Stop Cam Interlocking Rod Case Bracket
55304	Stop Cam Interlocking Rod Case Bracket
	complete, Nos. 1182E, 1196c, 1204E,
	1254c, 1262c, 1508e, 1662c, 17853, 17859
	17861, 17862, 17872, 17873, 39346,
	55285 and two 898p
18493	Stop Cam Interlocking Rod Case Bracket
	55304 with 39343, 39344 and two 1186p
16532  3722	Stop Cam Interlocking Rod Case Bracket
•	Dowel Pin
1343E 5021	Stop Cam Interlocking Rod Case Bracket
	Screw
1204e 3721	Stop Cam Interlocking Rod Case Hinge
	Screw
17859 5003	Stop Cam Interlocking Rod Case Socket
	Joint
898р 3721	Stop Cam Interlocking Rod Case Socket
	Joint Cap Screw.
39343 5028	Stop Cam Interlocking Rod Case Spring
• •	(flat)

#### PARTS FOR MACHINE No. 69-5 17

....

NO. PLATE	NAME
50682c 8584	Stop Cam Interlocking Rod Case Spring
	Adjusting Screw
1520E 3759	Stop Cam Interlocking Rod Case Spring
	Adjusting Screw Nut
39344  3759	Stop Cam Interlocking Rod Case Spring
	Bracket with 1520 and 50682c
1186р 5021	Stop Cam Interlocking Rod Case Spring
	Bracket Screw
17861 3721	Stop Cam Interlocking Rod Case Stop
	Stud
1254c 5021	Stop Cam Interlocking Rod Case Stop
	Stud Screw Bushing
$1508 \pm 5021$	Stop Cam Interlocking Rod Case Stop
	Stud Screw Bushing Lock Nut.
17862 3721	Stop Cam Interlocking Rod Case Stop
	Stud Spring.
18443 5015	Stop Cam Interlocking Rod Case Wearing
	Block
193j 5015	Stop Cam Interlocking Rod Case Wearing
	Block Screw
17863 3721	Stop Cam Interlocking Rod Spring
17864 3721	" " " " Stop
1318b 3748	" " " Stop
3012 3722	" " Pin
1206c 3721	" " Screw
2102 3722	
1560c 3722	Tension Disc.         "Regulating Thumb Nut.
600c 3722	" Screw Stud
448c 3722	" " Set Screw
2103 3722	" Spring
2105 3722	Inreau Guaru
*55302	Thread Take-up Cam
18392 5003	35302 with 4400
3012 3722	<b>Pin</b>
446c 3724	Set Screw
*18393 5002	Lever with 1822
55283	19999 with 190
79c 5021	ringe screw
1822 5021	Roller and Stud
2124 3722	opring
2127 3722	" " Regulator Plate
233j 3722	
	Adjusting Screw
17865 3710	Thread Wiper Body
1207в 3710	" " Hinge Screw
17866 3710	" " " Hook
17867 3710	" , " " Support
18202-2	

۰ 1-

NO. PLATE	NAME
641c 5021	Thread Wiper Body Support Set Screw
17868 3710	" " Wire
337j 3718	" " Screw
17869 3710	" " " " Washer
55324 8586	Throat Plate with 55322 and two 42639
55327	" " 55324 with 55325 and two
	1208р
55325 8586	Throat Plate Needle Hole Bushing (large
	needle hole)
1208p 5020	Throat Plate Needle Hole Bushing Screw
55329 —	Throat Plate complete, Nos. 1698c, 17828,
	50018r, 50117j, 55321, 55323 and 55327
691 <b>f</b> 5015	Throat Plate Screw
$17872 \ 3721$	Trip Lever
1196c 3721	" " Hinge Screw
17873 3721	" " Spring
$1182 \pm 3705$	" " Screw
17874 5009	Tripping Point
190j 3710	" " Screw

## MACHINE No. 69-6

FOR SEWING ON SMALL BUTTONS ONLY. FOR SHIRTS, WAISTS, UNDERWEAR, ETC. MAKES CROSSED STITCHES IN FOUR HOLE BUTTONS AND CAN BE ADJUSTED FOR TWO HOLE AND BAR BUTTONS. MAKES ELEVEN CROSS AND THREE TYING STITCHES.

This Machine is the same as 69-5, with the following exceptions:

NO.	PLATE	NAME
18396.		Feed Cam with two 1192c, three 17874
		and six 190 <sub>J</sub> , in place of 18395
55328		Throat Plate 55324 with 55326 and two
		1208р
55326	8586	Throat Plate Needle Hole Bushing (small needle hole)
55330		Throat Plate complete, Nos. 1698c, 17828,
		50018F, 50117J, 55321, 55323 and 55328,
		in place of 55329


## MACHINE No. 69-7

19

#### FOR SHOE TACKING. MAKES TWO STAY, NINE LONG, SEVEN CROSS AND THREE TYING STITCHES.

# This Machine is the same as 69-5, with the following exceptions:

NO.	PLATE	NAME
63811	7205	Clamp Arm (lower) with two 17992
17992	3740	""""Hook
63812	7205	" " (upper)
39333	3761	" " Bracket
39336	3761	Clamp Arm Bracket (adjustable) complete,
		Nos. 129E, 1178D, 1300D, 1654c, 39333
		to 39335 and 500481, in place of 17713
129e	3761	Clamp Arm Bracket Adjusting Screw
39334	3761	" " " Hinge Block
<b>1300</b> n	3761	""""Screw, in
		place of 1177b
50048j	3761	Clamp Arm Bracket Hinge Screw (eccen-
		tric)
	3761	Clamp Arm Bracket Hinge Screw Nut
17958	3733	" " Lifter with 17866, in place of
		17708
190л		Clamp Arm Lifter Screw
9330	3740	" " Pin
-	3761	" " Screw
39335	3761	" " " Plate
18490		Clamp complete, Nos. 1654c, 9330, 18365,
		18367, 39304, 39336, 63811 and 63812, in
1000-		place of 17898, 17904 and 63928
18397		Feed Cam with 17874 and two each 190 <sub>J</sub>
80001		and 1192c, in place of 18395
39231	5005	Feed Cam Driving Worm with 1441c and
17997	5004	1442c, in place of 18415.
1/99/	0004	Feed Cam Driving Worm Wheel with
39304	5014	453c, in place of 17797 Feed Plate, in place of 17800 and 17923
55335		Throat Plate 55324 with 55334 and two
00000		1208b
55334	8586	Throat Plate Needle Hole Bushing
55336		Throat Plate complete, Nos. 1698c, 17828,
		50018F, 50117J, 55321, 55323 and 55335,
		in place of 55329
		Panco of 00000



 $\mathbf{F}$ 

۰.

1

## MACHINE No. 69-8

#### FOR BARRING POCKETS ON CLOTHING. MAKES BAR 5/16 TO 5% INCH LONG, CONSISTING OF TWELVE STAYING, TWENTY-SEVEN COVERING AND THREE TYING STITCHES.

# This Machine is the same as 69-5, with the following exceptions:

NO.	PLATE			;	NAME	
17964	3733	Arch	Clamp	Foot	(left)	with 17959
17965	3733	"'	"	""	(right)	) with 17959
17958	3733`	"	"	44	Lifter	with 17866, in
		pla	ce of 17	7708		
<b>190</b> J	3710	Arch	Clamp	Foot	Lifter	Screw
17959	3731	44	"	44	Liftin	g Stud
17966	3733	"	"	"	Plate.	
217j	3731	"	"	"	"	Screw
39302	3731	"	"	"	Spring	<b>5. . </b>
17967	3733	"	"	. "	"	Connection
1175d	3704	"	"	"	"	" Hinge
		Sci	rew			
217j	3731	Arch	Clamp	Foot	Sprin	g Screw
17968	3732	~~		Fran	ъ	
14079	3731	"		. "	Dov	vel Pin
- 1177 р	3710		"	"	Scre	w

#### PARTS FOR MACHINE No. 69-8

NO. PLATE	NAME
18449	Arch Clamp complete, Nos. 1654c, 17964
	to 17968, 17970, 18367, 18448, 39302,
	two each 1175D, 1177D, 14079 and five
	217 <sub>J</sub> , in place of 17898, 17904 and 63928
*55406	Arm with 4449, 17844 and two 164E, in
00100	place of 55405
55379	Feed Across Connection 55376 with 50598c
00018	and 55382, in place of 55378
18421 5009	Feed Across Shaft Crank (back) with
10141 0003	160E and 200c, in place of 18360
55382 8584	Feed Across Shaft Crank (back) Ball Stud,
00004 0004	in place of 55381
18398	Feed Cam with 17874 and two each 190
18398	and 1192c, in place of 18395
17970 3740	Feed Plate, in place of 17800 or 17923
	" " Carrier Bar, in place of 18445.
	Carrier Dar, in place of 18440.
18448	1844/ with 954J,
	1195Е, 1221с, 17743, 18366, 18390, two
00000 5000	55300 and four 17806, in place of 18365
39283 5009	Hand Stop Lever
51251J 8588	ringe ocrew
39284 5000	r.ou
21678 5009	Conar with 1019C.
1019c 5009	Det Screw
39285 5009	Connection
93 <b>f</b> 5009	Connection Screw
39286 5009	Guide Stud (back)
<b>3</b> 9287 <b>5</b> 009	(nont)
1565D 5009	neau
24122 5009	opring
39348 <b>502</b> 8	Stop Cam Interlocking Rod Case Bracket
55305	Stop Cam Interlocking Rod Case Bracket
	complete, Nos. 1182E, 1196c, 1204E,
	1254c, 1262c, 1508E, 1662c, 17853,
	17859, 17861, 17862, 17872, 17873,
	39348, 55285 and two 898p, in place of
	55304
18494	Stop Cam Interlocking Rod Case Bracket
1. The second	55305 with 39343, 39344 and two 1186D,
	in place of 18493

 $\mathbf{21}$ 

, ,

## **MACHINE No. 69-9**

وتوجيعا الانتجاب والجاري والمرابع والمرابع

 $\mathbf{22}$ 

FOR BARRING BUTTONHOLES IN FINE WORK AND FOR FASTENING BOWS OR OTHER ORNAMENTS UPON SHOES OR GARMENTS. MAKES BAR 1/8 TO 1/4 INCH LONG, CONSISTING OF SEVEN STAYING, ELEVEN COVERING AND THREE TYING STITCHES.

## This Machine is the same as 69-5, with the following exceptions:

NO.	PLATE	NAME
18431	5011	Arch Clamp Foot (left) with 17959
18432	5011	" " (right) with 17959
17958	3733	" " " Lifter with 17866, in
		place of 17708
190j	3710	Arch Clamp Foot Lifter Screw
`17959	3731	" " Lifting Stud
18433	5011	" " " Plate
217ј	3731	" " " Screw
39302	3731	" " Spring
18434	5011	" " " Connection
1175j	3704	" " Hinge
		Screw
217ј	3731	Arch Clamp Foot Spring Screw
18435	5010	" " Frame
14079	3731	" " Dowel Pin
181 D	3738	" " Serew
18436		Arch Clamp complete, Nos. 1654c, 18367,
		18431 to 18435, 18438, 18459, 39302, two
		each 181D, 1175, 14079 and five 217,
		in place of 17898, 17904 and 63928
.55379		Feed Across Connection 55376 with 50598c
1.1		and 55382, in place of 55378
18421	5009	Feed Across Shaft Crank (back) with 160E
		and 200c, in place of 18360
55382	8584	Feed Across Shaft Crank (back) Ball Stud,
	-	in place of 55381
18399	· <u>·</u>	Feed Cam with two each 1192c, 17874 and
x		four 190, in place of 18395
18459	5011	Feed Plate, in place of 17800 or 17923
*18437	5012	" " Carrier Bar, in place of 18445.
18438		""""" <sup>18437</sup> with 934 <sub>J</sub> ,
		1195E, 1221c, 17743, 18366, 18390 two
		55300 and four 17806, in place of 18365.
55328		Throat Plate 55324 with 55326 and two
		1208n

1208p.....

. .

×.

NO.	PLATE	NAME
55326	8586	Throat Plate Needle Hole Bushing (small
		needle hole)
55330		Throat Plate complete, Nos. 1698c, 17828,
		50018F, 50117J, 55321, 55323 and 55328,
		in place of 55329

## MACHINE No. 69-10

#### FITTED WITH CLAMP. FOR CLOSING BUTTONHOLE BEFORE BARRING.

# This Machine is the same as 69-5, with the following exceptions:

NO.	PLATE			N	AME
17976	3737	Clamp	$\mathbf{Arm}$		left
17977	3737	"	"	"	right
17978	3737			"	Bracket
<b>1</b> 81 D	3738	"	"	"	" Screw
7401	3738		"		" Steady Pin.
90r	3738	"	"		Hinge Screw
17979	3738	"	: 66	(upper)	left, with 17986 and
		3925	7		
17980	3738	Clamp	$\mathbf{Arm}$	(upper)	right, with 17986 and
		3925	7		
17981	3737	Clamp	Arm	(upper)	Bracket
14008	3737	"	"	"	" Hinge Pin
90d	3738	**	"	"	Hinge Screw
39257	5009	"	"	"	Hook
17958	3733	**	"	"	Lifter with 17866, in
190ı	3710	Clamp	$\mathbf{Arm}$	(upper)	Lifter Screw
17982	3738	"			ing
17713	3710	. 44	**	6	'Bracket
1177 р	3710		.44	"	Screw
1178d	3710	66	44	44	
17983	3737	"	Sprea	der Lev	ver
957 <b>k</b>	3738	"		"	Cap Serew
17984	3738	. "			Friction Washer
17985	3738	44	**	"	Hinge Stud
17986	3738		"	Stu	d
18452	·	Clamp	$\operatorname{comp}$	lete, No	os. 181d, 957k, 1177d,
		1178	D, 14	008, 17	713, 17976 to 17984,
	1.12	- 1798	8, 17	989, 18	367, 18451, two 7401
$\mathcal{A}^{(1)} = \mathcal{V}$	Ξ.	and	four e	each 90	D and 17806, in place
•••••••		of 17	<b>898,</b> I	17904 aı	nd 63928
		•			

. جر

NO.	PLATE	NAME
18399	<u> </u>	Feed Cam with two each 1192c, 17874 and
		four 190, in place of 18395
17988	3737	Feed Plate (left)
17989	3737	" " (right)
17806	5013	" " Rivet
*18450	5012	" " Carrier Bar, in place of 18445
18451		" " " 18450 with 934j,
		1221c, 17743, 17985, 18366, 18390 and
		two 55300, in place of 18365
55328		Throat Plate 55324 with 55326 and two
		1208р
55326	8586	Throat Plate Needle Hole Bushing (small
		needle hole)
55330		Throat Plate complete, Nos. 1698c, 17828,
		50018F, 50117J, 55321, 55323 and 55328,
		in place of 55329

## MACHINE No. 69-11

FOR SEWING STRAPS UPON UNDERWEAR AND OTHER GAR-MENTS. MAKES BAR 3/8 TO 7/8 INCH LONG, CONSISTING OF THREE STAYING, THIRTY-SIX COVERING AND THREE TYING STITCHES.

۰,

# This Machine is the same as 89-5, with the following exceptions:

NO.	PLATE				NAME		
17957	3731	Arch	Clamp	Foot	with 1	7959	
39206	3731	~ ~	. 44	"	Lifter	with	17866, in
		pla	ce of $17$	7708			
190J	3710	Arch	Clamp	Foot	$\mathbf{Lifter}$	Screw.	
17959	3731	**	"	"	Lifting	; Stud.	
17960	3731	"	46	"			
217J	3731	~*	"	44	"	Screw.	
39303	3731	"	"	"	Spring		
	3731	"	"	"			(lower)
11751	3704	**	"	44	46	"	(upper)
39250	5010	"	"				
14079	3731	"	"	"	Dow	el Pin.	
	3738	"	"	"			
18453			Clamp	com			75D, 1654C,
							67, 18438,
		39	250, 393	303. t	wo eacl	181 d.	14079 and
							17904 and
	e		928				

#### PARTS FOR MACHINE No. 69-11 25

NO.	PLATE	NAME
55379		Feed Across Connection 55376 with 50598c
00010		and 55382, in place of 55378
18421	5009	Feed Across Shaft Crank (back) with 160E
		and 200c, in place of 18360
55382	8584	Feed Across Shaft Crank (back) Ball Stud,
		in place of 55381
18401		Feed Cam with 17874 and two each 1901
		and 1192c, in place of 18395
17963	` 3731	Feed Plate, in place of 17800 and 17923.
*18437	5012	" " Carrier Bar, in place of 18445.
18438		" " " 18437 with 934j,
		1195E, 1221c, 17743, 18366, 18390, two
		55300 and four 17806, in place of 18365
18426	5000	Knife Bar with 18373 and two 17822, in
		place of 18370
55332		Throat Plate 55324 with 55331 and two
		1208д
55331	8586	Throat Plate Needle Hole Bushing
55333		Throat Plate complete, Nos. 1698c, 17828,
		50018F, 50117J, 55321, 55323 and 55332,
		in place of 55329

## MACHINE No. 69-12

#### FOR SHOE TACKING. MAKES TACK UP TO 3% IN. LONG, CON-SISTING OF TWO STAY, NINE LONG AND SEVEN CROSS STITCHES.

# This Machine is the same as 69-5, with the following exceptions:

NO. PLATE	NAME
63811 7205	Clamp Arm (lower) with two 17992
17992 3740	" " " Hook
63812 7205	" " (upper)
39333 3761	" " Bracket
39336 3761	Clamp Arm Bracket (adjustable) complete,
	Nos. 129E, 1178D, 1300D, 1654C, 39333
	to 39335 and 500481, in place of 17713
129E 3761	Clamp Arm Bracket Adjusting Screw
39334 3761	" " " Hinge Block
1300р 3761	" " " " Screw,
	in place of 1177
50048j 3761	Clamp Arm Bracket Hinge Screw (eccen-
	tric)
1654c 3761	Clamp Arm Bracket Hinge Screw Nut
17958 3733	" " Lifter with 17866, in place of
	17708

NO.	PLATE	NAME
<b>1</b> 90J	3710	Clamp Arm Lifter Screw
9330	3740	" " Pin
11781	3761	" " Screw
39335	3761	" " " Plate
18490		Clamp complete, Nos. 1654c, 9330, 18365,
		18367, 39304, 39336, 63811 and 63812,
		in place of 17898, 17904 and 63928
55380		Feed Across Connection 55376 with 50598c
		and 55383, in place of 55378
18421	5009	Feed Across Shaft Crank (back) with 160E
		and 200c, in place of 18360
55383	8584	Feed Across Shaft Crank (back) Ball Stud,
		in place of 55381
18402	<u> </u>	Feed Cam with two each 1192c, 17874 and
~		four 190, in place of 18395
39211	5005	Feed Cam Driving Worm with 1441c and
		1442c, in place of 18415
39212	5002	Feed Cam Driving Worm Wheel with 453c,
		in place of 17797
39304	5014	Feed Plate, in place of 17800 and 17923.
55335		Throat Plate 55324 with 55334 and two
		1208р
55334	8586	Throat Plate Needle Hole Bushing
55336		Throat Plate complete, Nos. 1698c, 17828,
		50018F, 50117J, 55321, 55323 and 55335,
	1	in place of 55329

## MACHINE No. 69-13

MAKES ELEVEN CROSS AND THREE FASTENING OR TYING STITCHES. FOR TACKING BOWS OR OTHER ORNAMENTS TO SHOES.

# This Machine is the same as 69-5, with the following exceptions:

NO.	PLATE			· NA	ME		
17999	3739	Clamp	Arm w	vith tw	o 39257	7	
39333	3761	"	" I	Bracket			
39336	3761	Clamp	Arm	Brack	et (ad	justa	ble) com-
2		plete	, Nos.	129E,	1178D,	1300	DD, 1654C,
		3933	3 to 39	9335 ai	nd 5004	18 <b>J</b> , i	n place of
		17713	3				
129F	3761						Screw
39334	3761	. <i>"</i>			Hinge	Bloc	<b>k.</b>
13001	5. 3761	<u>а</u> , 46 – у		"	"	"	Screw,
		in pla	ice of	1177 р.			

#### PARTS FOR MACHINE No. 69-13 27

1

NO. PL	ATE	NAME
50048J 37	61 Clam	p Arm Bracket Hinge Screw (eccen-
		)
1654c 37	'61 Clam	p Arm Bracket Hinge Screw Nut
39257 50	09. "	" Hook
17958 37	33 "	" Lifter with 17866, in place of
		08
_190j_37		p Arm Lifter Screw
1178n 37	'61 "	" Screw
39335 37	61 "	" " Plate
18491 —		p complete, Nos. 1654c, 17999,
. ې	- 183	65. 18367, 39258 and 39336, in place
	of 1	7898, 17904 and 63928
18403 —		Cam with two 1192c, three 17874
5 e.,	and	l six 190, in place of 18395
39258_50		Plate (thin) in place of 17800
39362		" (thick) in place of 17923
55328 —	44	" 55324 with 55326 and two
		8d
55326 85		t Plate Needle Hole Bushing (small dle hole)
55330		t Plate complete, Nos. 1698c, 17828, 18F, 50117J, 55321, 55323 and 55328,
		blace of 55329

Genuine Singer Needles and their Containers are marked with the Company's Trade Mark "SIMANCO." 1

Needles in Containers marked "For Singer Machines" are not Singer made needles.

. . . . . . . . .

. . . . . . . . . . .

<u>چ</u>ا

2

7

- 1

 $\mathbf{28}$ 

## MACHINE No. 69-14

FOR TACKING BLUCHER SHOES. MAKES TACK  $\frac{1}{32}$  TO  $\frac{1}{16}$  INCH LONG, CONSISTING OF EIGHTEEN STAYING IN TWO PARALLEL LINES AND THREE TYING STITCHES.

# This Machine is the same as 69-5, with the following exceptions:

tonowing exceptions

NO.	PLATE				NAME
18473	5030	Arch	Clam	Tion	ot (left)
55384		"		"	
00001					10110 WIGH 2195
		and	1 03/31	····	••••••••••••••••••••••••
18475	5030	Arch	Clamp	Foo	ot (right)
55385	<u> </u>	"	"	"	-" 18475 with 219ĸ
		and	l 63732	<b>.</b>	
17958	3733				ot Lifter with 17866, in
190л	3710				ot Lifter Screw
63726	8582	"	"		Lifting Stud.
18477	5030	"	46	"	Plate
<b>19</b> 0 <i>s</i>	3710	**	"	"	" Screw
2198	5030	**	"	"	Screw
63731		"	"	"	Shank (left) with 63726
63732		"	"	"	" (right)with63726
63733	8585	**	"	"	Spring
1229f	5021	"	"	"	" Adjusting Screw
1547j	<b>5021</b>	64	"	**	« " « ° «
		Loc	k Nut	••••	

#### PARTS FOR MACHINE No. 69-14 29

.

1

1

NO.	PLATE	NAME
63734	8583	Arch Clamp Frame
14079	3731	"" " Dowel Pin
181 р	3738	" " Screw
55386		Arch Clamp complete, Nos. 1654c, 18367,
		18477, 18484, 18486, 55384, 55385,
		63734, two each 181b, 1229F, 1547J,
		14079, 63733 and four 190, in place of
		17898, 17904 and 63928
18404		Feed Cam with two each 190s, 1192c and
		17874, in place of 18395
18484	5030	Feed Plate, in place of 17800 and 17923
*18485	5012	" " Carrier Bar, in place of 18445
18486		" " " 18485 with 810p,
		934J, 1195E, 1221c, 18366, 18390, 18488,
	-	18489, two 55300 and four 17806, in
		place of 18365
18487	5029	Feed Regulator with 1953, in place of
		17742
18488	3759	Feed Regulator Post, in place of 17743
18489	3759	" " Guide
8100	3759	" " " Cap Screw
55328		Throat Plate 55324 with 55326 and two
		1208р
55326	8586	Throat Plate Needle Hole Bushing (small
		needle hole)
55330	<u> </u>	Throat Plate complete, Nos. 1698c, 17828,
		50018F, 50117J, 55321, 55323 and 55328,
		in place of 55329

## MACHINE No. 69-15

FOR STITCHING LARGE BUTTONS UPON COATS, CLOAKS, OVER-COATS, ETC. MAKES CROSSED STITCHES IN FOUR HOLE BUTTONS AND CAN BE ADJUSTED FOR TWO HOLE AND BAR BUTTONS. NEEDLE THROW  $\frac{5}{32}$  TO  $\frac{1}{16}$  INCH. MAKES EIGHTEEN CROSS AND THREE TYING STITCHES.

This Machine is the same as 69-5, with the following exceptions:

NO.	PLATE			NAME
18464	3764	Button	Clamp	(left) with 9311 and 17723
18465	3764	44	"	(right) with 9311 and 17723
18466	3764	"	"	Stop with two 17720

NO.	PLATE	NAME
63929		Button Clamp (universal) complete, for
		26 to 55 line buttons, Nos. 1180, 1181,
		1182J, 1183J, 17717 to 17719, 18464 to
		18466, 39242, 39244 or 39246, 39245 or
		39247, 50237ĸ, 63927 and two each 229J
	1.11	and 1175, in place of 17898, 17904 and 63928
18405		Feed Cam with 17874 and two each 190
		and 1192c, in place of 18395
39231	5005	Feed Cam Driving Worm with 1441c and
		1442c, in place of 18415
17997	5004	Feed Cam Driving Worm Wheel with
		453c, in place of 17797
18468	3764	Feed Plate, in place of 17800 and 17923
39312	5029	" Regulator with 1953, in place of
		17742
18469	5029	Feed Regulator Bracket with 690p, 39310
		and two 160p, in place of 18369
*39310		Feed Regulator Bracket Cap, in place of
		17732
39313	3759	Feed Regulator Swivel, in place of 17745
	- ÷ * .	the second s

Ì,

. . . .

7 7 3

4.

## MACHINE No. 69-16

FOR TACKING MEN'S AND BOYS' BLUCHER SHOES. MAKES TACK  $\frac{1}{32}$  to  $\frac{1}{14}$  inch long, consisting of Eighteen st.tches in two parallel lines and three tying stitches. Has long beak shuttle.

# This Machine is the same as 69-5, with the following exceptions:

NO.	PLATE				NAME	· ·
18473	5030	Arch	Clamp	Foot	(left)	)
55384		44	<u> </u>	"		18473 with 219ĸ
		an	d 63731			
18475	5030	Arch	Clamp	Foot	(righ	nt)
55385		**	"	"	ŭ	18475 with 219ĸ
17958	3733	Arch	Clamp	Foo	t Lif	ter with 17866, in
190,	3710	Arch	Clamp	Foot	Lifte	r Screw
63726	8582	"	"	"	Lifti	ng Stud
18477	5030	44	"	"		3
1903	3710	44	"	"	"	Screw
219	ĸ 5030	"	"	"	Scre	w

## PARTS FOR MACHINE No. 69-16 31

NO. PLATE	NAME
63731	Arch Clamp Foot Shank (left) with 63726
63732	" " " (right) with 63726
-	" " Spring
63733 8585	opmg
1229F 5021	" " " Adjusting Screw
1547s 5021	
	Lock Nut
63734 8583	Arch Clamp Frame
14079 3731	Dower 1 m
181j 5021	" " Screw
55386	Arch Clamp complete, Nos. 1654c, 18367, 18477, 18484, 18486, 55384, 55385, 63734, two each 181 <i>J</i> , 1229 <i>F</i> , 1547 <i>J</i> , 14079, 63733 and four 190 <i>J</i> , in place of 17898, 17904 and 63928
*55408	Cylinder, in place of 55407
18406	Feed Cam with two each 1901, 1192c and
	17874, in place of 18395
18484 5030	Feed Plate, in place of 17800 and 17923.
*18485 5012	" " Carrier Bar, in place of 18445
18486	" " " 18485 with 810D,
	934J, 1195E, 1221c, 18366, 18390, 18488,
	18489, two 55300 and four 17806, in place of 18365
18487 5029	Feed Regulator with 1953, in place of 17742
18488 3759	Feed Regulator Post, in place of 17743
18489 3759	" <sup>"</sup> " " Guide
810p 3759	" " " Cap Screw
55397 8582	Knife (needle thread) in place of 55319
55398	" Holder 17825 with 1198c, 17829,
	55320 and 55397, in place of 55323
55399	Knife (stationary) Bracket, in place of 55322
6023 5028	Oscillating Shaft, in place of 18385
2073 3702	Shuttle Bobbin, in place of 2996
2013 3102	" " Retaining Spring
2212 3702	" " " " Rivet
*39295	" Body with 398E, 2082, 2084, 2211
08400	
	and two 2212
*2075	and two 2212
*2075 *44001	and two 2212 Shuttle Cover " " 2075 with 112р, 466н, 2078,
*44001 ——	and two 2212 Shuttle Cover
*44001	and two 2212 Shuttle Cover " " 2075 with 112р, 466н, 2078, 2080, 2086 and 2090 Shuttle Cover Hinge Pin
*44001 — 2076 3702 2078 3702	and two 2212 Shuttle Cover
*44001	and two 2212 Shuttle Cover
*44001 — 2076 3702 2078 3702	and two 2212 Shuttle Cover

x

30

NO.	PLATE	NAME
2084	3702	Shuttle Main Spring Steady Pin
466н	3702	" Tension Regulating Screw
2086	3702	" " Spring
2090	3702	" " " Plate
112d	3702	" " Screw
39296	3702	Shuttle complete, Nos. 2073, 2076, 39295
		and 44001, in place of 21561
39487	3702	Shuttle Driver with two 457c, in place of 2441
457c	3702	Shuttle Driver Set Screw
55400		Shuttle Race Body, in place of 18411
55271	5032	" " Ring, in place of 18429
55401		Shuttle Race complete, Nos. 55271, 55400,
00101		and two each 1289p and 18413, in place
		of 18430
108n	5021	Shuttle Race Screw, in place of 171p
*63749		Thread Take-up Cam, in place of 55302.
39204	5028	" " 63749 with 446c, in -
00201	0010	place of 18392
3072	5028	Thread Take-up Lever with 1819, in place
0012	00-0	of 18393
56756		Thread Take-up Lever 3072 with 76c, in
		place of 55283
76c	8584	Thread Take-up Lever Hinge Screw, in
		place of 79
1819	8584	Thread Take-up Lever Roller and Stud,
		in place of 1822.
55402	8587	Throat Plate with 55399 and two 42639.
55403		" " 55402 with 55325 and two
		1208p
55325	8586	Throat Plate Needle Hole Bushing (large
		needle hole)
55404		Throat Plate complete, Nos. 1698c, 17828,
		50018F, 50117J, 55321, 55398 and 55403,
		in place of 55329

Genuine Singer Needles and their Containers are marked with the Company's Trade Mark "SIMANCO." 1

114

Needles in Containers marked "For Singer Machines" are not Singer made needles.

## MACHINE No. 69-17

FOR STITCHING TWO OR FOUR HOLE GROOVED BUTTONS ON MEN'S AND BOYS' CLOTHING. MAKES TWO SEPARATE BARS IN FOUR HOLE BUTTONS; NO CROSS STITCHES BETWEEN THE BARS. AFTER THE FIRST BAR IS COM-PLETED AND THE THREAD CUT, THE CLAMP AUTOMAT-ICALLY BRINGS THE BUTTON INTO POSITION FOR THE SECOND BAR. MAKES EIGHTEEN STITCHES, INCLUDING THREE TYING STITCHES, TO EACH BAR.

## This Machine is the same as 69-5, with the following exceptions:


NO.	PLATE	NAME
55308		Feed Cam with two each 1192c, 17874
		and four 190, in place of 18395
39211	5005	Feed Cam Driving Worm with 1441c
		and 1442c, in place of 18415
39212	5002	Feed Cam Driving Worm Wheel with
		453c, in place of 17797

Genuine Singer Needles and their Containers are marked with the Company's Trade Mark "SIMANCO." 1

Needles in Containers marked "For Singer Machines" are not Singer made needles.

2

18202-3




## MACHINE No. 69-18

FOR STITCHING TWO OR FOUR HOLE GROOVED BUTTONS ON MEN'S AND BOYS' CLOTHING. MAKES TWO SEPARATE BARS IN FOUR HOLE BUTTONS; NO CROSS STITCHES BETWEEN THE BARS. AFTER THE FIRST BAR IS COM-PLETED AND THE THREAD CUT, THE CLAMP AUTO-MATICALLY BRINGS THE BUTTON INTO POSITION FOR THE SECOND BAR. MAKES NINE STITCHES, INCLUDING THREE TYING STITCHES, TO EACH BAR.

This Machine is the same as 69-5, with the following exceptions:

NO.	PLATE	NAME
55309	<u> </u>	Feed Cam with two 1192c, four each 1903
		and 17874, in place of 18395
39211	5005	Feed Cam Driving Worm with 1441c and
		1442c, in place of 18415
39212	5002	Feed Cam Driving Worm Wheel with
		453c, in place of 17797
55328		Throat Plate 55324 with 55326 and two
		1208D
55326	8586	Throat Plate Needle Hole Bushing (small
		needle hole)
55330		Throat Plate complete, Nos. 1698c, 17828,
		50018F, 50117J, 55321, 55323 and 55328,
		in place of 55329



## MACHINE No. 69-19

FOR SHOE TACKING. MAKES TACK UP TO 3% INCH LONG, CONSISTING OF TWO STAY, NINE LONG AND SEVEN CROSS STITCHES. HAS LONG BEAK SHUTTLE. OTHER-WISE SAME AS NO. 69-12 MACHINE.

NO.	PLATE		• •		NA	ME		÷
*55405		Arm	with	4449,	178	44 an	d two 16	4c
4389	5042	44	Dow	el Pin	<b></b> .			
4448	3722	"	" Oil Tube, for intermediate bearing					
8801	3724	44	Scre	w				
17702	5000	"	Shaf	t				
17703	5001	"	"	Bus	hing	(back	)	
50333c	5042	"	"	4				ng Screw
1520e	3724		<b>"</b>	"		"	• "	° "
		N	ut					
*4449		Arm	Shaf	t Bus	hing	(front	;) <b></b>	
124674	8583		Side	Cove	<b>r.</b>			
190л	3710	"	"	"	Scr	ew		
18498	5044	Belt	Cove	<b>r.</b>				
39290	5001	"	"	Bra	cket	with	184E and	d 17741.

,7

1.

Ц

.

ż

÷

4

3

÷

1.

Ę

1

.

-

NO. PLATE	NAME
184E 5021	Belt Cover Bracket Screw Stud
17741 5008 217J 3731	Stua
	Derew
39222 5001	ommen
63976 8582	Оашр
1255d 5021	Screw
63811 7205	Clamp Arm (lower) with two 17992
17992 3740	
63812 7205	(upper)
39333  3761	Dracket
39336 3761	Clamp Arm Bracket (adjustable) com-
	plete, Nos. 129E, 1178D, 1300D, 1654C,
	39333 to 39335 and 500481
129E 3761	Clamp Arm Bracket Adjusting Screw
39334 3761	" " Hinge Block
1300в 3761	" " " Screw
50048j 3761	" " " Screw (eccen-
	tric)
1654c 3761	Clamp Arm Bracket Hinge Screw Nut
17958 3733	" " Lifter with 17866
190ј 3710	" " " Screw
9330 3740	" " Pin
1178р 3761	" " Screw
	W W W Dlata
39335 3761	" " " Plate
39335 3761 18490	" " Plate Clamp complete, Nos. 1654c, 9330, 18365,
	r 1a. te
	Clamp complete, Nos. 1654c, 9330, 18365, 18367, 39304, 39336, 63811 and 63812 Crank Connecting Rod
18490	Clamp complete, Nos. 1654c, 9330, 18365, 18367, 39304, 39336, 63811 and 63812 Crank Connecting Rod
18490	Clamp complete, Nos. 1654c, 9330, 18365, 18367, 39304, 39336, 63811 and 63812 Crank Connecting Rod
18490	Clamp complete, Nos. 1654c, 9330, 18365, 18367, 39304, 39336, 63811 and 63812 Crank Connecting Rod
18490	Clamp complete, Nos. 1654c, 9330, 18365, 18367, 39304, 39336, 63811 and 63812 Crank Connecting Rod """Hinge Screw """" Nut. Cylinder.
18490 4292 5002 375c 3724 1518E 3718 *55408	Clamp complete, Nos. 1654c, 9330, 18365, 18367, 39304, 39336, 63811 and 63812 Crank Connecting Rod """"Hinge Screw """""Nut. Cylinder "Block
18490 4292 5002 375c 3724 1518E 3718 *55408 18388 5008	Clamp complete, Nos. 1654c, 9330, 18365, 18367, 39304, 39336, 63811 and 63812         Crank Connecting Rod
18490 4292 5002 375c 3724 1518E 3718 *55408 18388 5008 1300p 3748	Clamp complete, Nos. 1654c, 9330, 18365, 18367, 39304, 39336, 63811 and 63812         Crank Connecting Rod
18490 4292 5002 375c 3724 1518E 3718 *55408 18388 5008 1300p 3748	Clamp complete, Nos. 1654c, 9330, 18365, 18367, 39304, 39336, 63811 and 63812         Crank Connecting Rod
18490            4292         5002           375c         3724           1518E         3718           *55408            18388         5008           1300p         3748           18427         5001	Clamp complete, Nos. 1654c, 9330, 18365, 18367, 39304, 39336, 63811 and 63812         Crank Connecting Rod
18490 4292 5002 375c 3724 1518E 3718 *55408 18388 5008 1300p 3748 18427 5001 18428 5008	Clamp complete, Nos. 1654c, 9330, 18365, 18367, 39304, 39336, 63811 and 63812         Crank Connecting Rod
18490            4292         5002           375c         3724           1518E         3718           *55408            18388         5008           1300D         3748           18427         5001           18428         5008           18444         5008	Clamp complete, No. 1654c, 9330, 18365, 18367, 39304, 39336, 63811 and 63812.         Crank Connecting Rod.         " " Hinge Screw"         " " " " Nut.         Cylinder"         " " Screw"         " " " Screw"         " " " Screw"         " " " " Screw"         " " " Screw
18490            4292         5002           375c         3724           1518E         3718           *55408            18388         5008           1300D         3748           18427         5001           18428         5008           18444         5008           4604         5008	Clamp complete, No. 1654c, 9330, 18365, 18367, 39304, 39336, 63811 and 63812.         Crank Connecting Rod.         " " Hinge Screw"         " " " " Nut.         Cylinder"         " " Screw"         " " " Screw"         " " " Screw"         " " " " Screw"         " " " Screw
18490            4292         5002           375c         3724           1518E         3718           *55408            18388         5008           1300D         3748           18427         5001           18428         5008           18444         5008           18379         5008	Clamp complete, Nos. 1654c, 9330, 18365, 18367, 39304, 39336, 63811 and 63812         Crank Connecting Rod
18490            4292         5002           375c         3724           1518E         3718           *55408            18388         5008           1300p         3748           18427         5001           18428         5008           18444         5008           18379         5008           217E         3731	Clamp complete, Nos. 1654c, 9330, 18365, 18367, 39304, 39336, 63811 and 63812         Crank Connecting Rod
18490            4292         5002           375c         3724           1518E         3718           *55408            18388         5008           1300 D         3748           18427         5001           18428         5008           18444         5008           18379         5008           217E         3731           17724         5001	Clamp complete, Nos. 1654c, 9330, 18365, 18367, 39304, 39336, 63811 and 63812         Crank Connecting Rod
18490            4292         5002           375c         3724           1518E         3718           *55408            18388         5008           1300p         3748           18427         5001           18428         5008           18444         5008           18379         5008           217E         3731           17724         5001           *63736	Clamp complete, Nos. 1654c, 9330, 18365, 18367, 39304, 39336, 63811 and 63812         Crank Connecting Rod
18490            4292         5002           375c         3724           1518E         3718           *55408            18388         5008           1300p         3748           18427         5001           18428         5008           18444         5008           18379         5008           217E         3731           17724         5001           *63736	Clamp complete, Nos. 1654c, 9330, 18365, 18367, 39304, 39336, 63811 and 63812         Crank Connecting Rod
18490 4292 5002 375c 3724 1518E 3718 *55408 18388 5008 1300b 3748 18427 5001 18428 5008 18424 5008 18424 5008 18444 5008 18379 5008 217E 3731 17724 5001 *63736 17725	Clamp complete, Nos. 1654c, 9330, 18365, 18367, 39304, 39336, 63811 and 63812         Crank Connecting Rod
18490 4292 5002 375c 3724 1518E 3718 *55408 18388 5008 1300p 3748 18427 5001 18428 5008 18424 5008 18424 5008 18379 5008 18379 5008 1877E 3731 17724 5001 *63736 17725 164J 3724	Clamp complete, Nos. 1654c, 9330, 18365, 18367, 39304, 39336, 63811 and 63812         Crank Connecting Rod
18490 4292 5002 375c 3724 1518E 3718 *55408 18388 5008 1300b 3748 18427 5001 18428 5008 18424 5008 18424 5008 18444 5008 18379 5008 217E 3731 17724 5001 *63736 17725	Clamp complete, Nos. 1654c, 9330, 18365, 18367, 39304, 39336, 63811 and 63812         Crank Connecting Rod

#### PARTS FOR MACHINE No. 69-19 37

NO. PLATE	NAME
55376 8585	Feed Across Connection with 21358, 55377
99910 9999	and four 1057E
55378	Feed Across Connection 55376 with 50598c and 55381
*21358	Feed Across Connection Cap (lower)
1057e 8584	" " " Screw
*55377	""" (upper)
1057E 8584	Screw
18356 5006	" " Regulator with 1952
50598c 8584	" " " Ball Screw Stud
1676c 5008	
	Nut
17738 5008	Feed Across Regulator Ball Screw Stud Nut Washer
18357 5008	Feed Across Regulator Hinge Stud
690p 3748	" " " Clamp-
	ing Screw
1952 5008	Feed Across Regulator Roller and Stud
18358 5002	" " Shaft
18359 5008	" " Collar with two 200F
200r 5008	" " " Set Screw
18421 5009	" " Crank (back) with 160E
	and 200c
55381 8584	Feed Across Shaft Crank (back) Ball Stud
200c 5008	
100- 5000	Set Screw.
160£ 5008	Feed Across Shaft Crank (back) Clamping Screw
18362 5007	Feed Across Shaft Crank (front) with 160E and 18363
$160 E_{.} 5008$	Feed Across Shaft Crank (front) Clamping
	Screw
18363 5007	Feed Across Shaft Crank (front) Stud
18364 5007	ee ee ee ee ee
	Slide Block
17766 —	Feed Cam with two each 1192c, 17874 and four 1905
39211 5005	Feed Cam Driving Worm with 1441c and 1442c
1442c 5021	Feed Cam Driving Worm Position Screw.
1441c 5021	"." " " Set Screw
39212 5002	" " " Wheel with 453c
3012 3722	" " " " " " Pin
453c 5007	" " " Set Screw
18384 5007	" " Pin.
1192c 3724	" " Set Screw
62155 8585	" " Shaft

, P

**′**ш

NO. PLATE	NAME
1653c 3724	Feed Cam Shaft Nut
39304 5014	
	" Plate
*18445 5002	Carrier Bar
18365 —	18445 with 934J,
	1195E, 1221c, 17743, 18366, 18390, two
	55300 and four 17806
18366 5007	Feed Plate Carrier Bar Block.
18367 5007	" " " " " Cover
1221c 5007	" " " " Screw
55300 5042	" " " " Steady Pin
17805 5007	" " " Pivot Block
1194p 5007	"" " " " Screw
18390 5007	
934J 5007	""""""Plate
1654c 5013	" " Screw
	IN U.b
17806 5013	
1195E 5013	ocrew Stud.
17742 5006	regulator with 1955
18369. 5006	Dracket with 090D, 17732
	and two 160p
17732	Feed Regulator Bracket Cap
160d 5008	" " " Screw
8589 3722	" " Dowel Pin
1177E 3710	" " Screw
17744 5009	" " Hinge Stud
17743 5009	" " Post
1953 5021	" " Roller and Screw Stud
	with 1655c and 14017
1655c 5021	Feed Regulator Roller and Screw Stud Nut
14017 5015	
11011 0010	Washer
1190c 5009	Feed Regulator Stop Screw
17745 5009	" " Swivel
1191p 5009	" " " " " " " " " " " " " " " " " " "
55397 8582	Knife (needle thread) for 55398
55320 8582	
	(since infead) for 55598
55321 8582	(stationary) for 55404
55399	Dracket
42639 8584	1
50117j 8584	Screw
18370 5000	" Bar with 18373 and two 17822
18371 5015	" " Cap
217j 3731	""" Screw
18372 5016	" " Connection with 17917
190j 3710	""" Screw
7071 5008	""" " " Washer
17915 5016	" " " Slide Block

÷.

Ŧ

 $\frac{1}{2}$ 

ι

į.

. F

ŝ

.

#### PARTS FOR MACHINE No. 69-19

39

NO. PLATE	NAME
17917 —	Knife Bar Connection Slide Block 17915
	with 17916
17916 5016	Knife Bar Connection Slide Block Stud
39297 5016	" " Driving Lever with 190, 1420E,
	17919 and 39298
1382F 5016	Knife Bar Driving Lever Hinge Screw
1681c 5016	""""""Nut
39298 5016	"""" Lock Stud
17919 5016	" " " Spring
190j 3710	
,	Screw
1420E 5016	Knife Bar Driving Lever Lock Stud Stop
	Screw
18373 5015	Knife Bar Rack
17822 5015	" " " Rivet
39235 5006	" Cam Lever Body
39409	" " " 39235 with 39460.
39329 5029	Knife Cam Lever complete, Nos. 19793
	and 39409
18470 5028	Knife Cam Lever Bracket with 1177p
8589 3722	"""" Dowel Pin
670e 5021	""" " Screw
50029c 3759	" " " Hinge Screw
18471 3759	" " " Bushing
*18472	""""""""" <sup>1</sup> 1-18471
	with 50029c
1177ь 3710	Knife Cam Lever Hinge Screw Bushing
	Clamping Screw
1980 3759	Knife Cam Lever Roller and Screw Stud
	with 1654c
1654c 5013	Knife Cam Lever Roller and Screw Stud
	Nut
39330 3759	Knife Cam Lever Slide with 1980
39460	""""" <u>39330</u> with 1255D
	and 39331
1255d 5021	Knife Cam Lever Slide Screw
39331 3759	""" " " Washer
19793 5015	" " " Steady Pin
17825 5015	"Holder with 17826, 17830 and two
	7298
55398	Knife Holder 17825 with 1198c, 17829,
000990	E5290 and E5207
	55320 and 55397
17826 5015	Knife Holder Pinion.
7298 5015	Dowel Pin
17827 5015	
17828 5015	""""Bracket with
•	17827

, 3

38

-

1

.

1

2

28

NO. PLATE	NAME
50018F 5021	Knife Holder Pinion Stud Bracket Screw
1698c 5021	
10900 3021	Nut
1198c 5015	Knife Screw
17829 5015	" Thread Holder
17830 5015	" " Position Pin
17831 5002	Needle Bar with 237F.
*39203 3718	" " Connecting Link
377c 3718	" " " Hinge Screw
1518E 3718	« « « « « «
1010E 0110	
21629 3718	Nut Needle Bar Connecting Stud with 155c
155c 3718	" " " " Set Screw
	Bet Screw
39350 5029	Inread Nipper Driving Lever
00054 0540	(adjustable) with 39351 and two 3351
39351 3759	Needle Bar Thread Nipper Driving Lever Extension
335J 3759	Needle Bar Thread Nipper Driving Lever
	Extension Screw
1196c 3721	Needle Bar Thread Nipper Driving Lever
11000 0111	Hinge Screw
39352 5029	Needle Bar Thread Nipper Driving Lever
17094 9710	Spring.
17834  3718	Needle Bar Thread Nipper Lever with
17835 3718	17835 Needle Bar Thread Nipper Lever Bushing
17835 3718 1200p 3718	17835 Needle Bar Thread Nipper Lever Bushing
	17835 Needle Bar Thread Nipper Lever Bushing """""Hinge
	17835 Needle Bar Thread Nipper Lever Bushing """""Hinge Screw
1200b 3718	17835 Needle Bar Thread Nipper Lever Bushing """""Hinge
1200b 3718 39276 5009	17835 Needle Bar Thread Nipper Lever Bushing """""Hinge Screw Needle Bar Thread Nipper Lever Spring """"""
1200b 3718 39276 5009	17835 Needle Bar Thread Nipper Lever Bushing """"Hinge Screw Needle Bar Thread Nipper Lever Spring """" Screw Needle Bar Thread Nipper Rod
1200b 3718 39276 5009 1329j 5009	17835 Needle Bar Thread Nipper Lever Bushing """"Hinge Screw Needle Bar Thread Nipper Lever Spring """" Screw Needle Bar Thread Nipper Rod
1200b 3718 39276 5009 1329J 5009 17837 5019	17835 Needle Bar Thread Nipper Lever Bushing """"Hinge Screw Needle Bar Thread Nipper Lever Spring """"" Screw Needle Bar Thread Nipper Rod """ Adjusting
1200b 3718 39276 5009 1329J 5009 17837 5019 17838 3718	17835. Needle Bar Thread Nipper Lever Bushing """"Hinge Screw. Needle Bar Thread Nipper Lever Spring """"" Screw. Needle Bar Thread Nipper Rod. """ " Adjusting Stud.
1200b 3718 39276 5009 1329J 5009 17837 5019	17835 Needle Bar Thread Nipper Lever Bushing """"Hinge Screw Needle Bar Thread Nipper Lever Spring """""" Screw Needle Bar Thread Nipper Rod """"Adjusting Stud Needle Bar Thread Nipper Rod Adjusting
1200b 3718 39276 5009 1329J 5009 17837 5019 17838 3718 1651E 5021	17835. Needle Bar Thread Nipper Lever Bushing """"Hinge Screw. Needle Bar Thread Nipper Lever Spring """"" Screw. Needle Bar Thread Nipper Rod. """"Adjusting Stud. Needle Bar Thread Nipper Rod Adjusting Stud Lock Nut.
1200b 3718 39276 5009 1329J 5009 17837 5019 17838 3718	17835. Needle Bar Thread Nipper Lever Bushing """"Hinge Screw. Needle Bar Thread Nipper Lever Spring """"" Screw. Needle Bar Thread Nipper Rod. """ Adjusting Stud. Needle Bar Thread Nipper Rod Adjusting Stud Lock Nut. Needle Bar Thread Nipper Rod Adjusting Stud Lock Nut. Needle Bar Thread Nipper Rod Arm with
1200b 3718 39276 5009 1329J 5009 17837 5019 17838 3718 1651E 5021 17839 3718	17835. Needle Bar Thread Nipper Lever Bushing """"Hinge Screw. Needle Bar Thread Nipper Lever Spring """"""" Screw. Needle Bar Thread Nipper Rod. """"Adjusting Stud. Needle Bar Thread Nipper Rod Adjusting Stud. Needle Bar Thread Nipper Rod Adjusting Stud Lock Nut. Needle Bar Thread Nipper Rod Arm with 1965.
1200b 3718 39276 5009 1329J 5009 17837 5019 17838 3718 1651E 5021	17835. Needle Bar Thread Nipper Lever Bushing """"Hinge Screw. Needle Bar Thread Nipper Lever Spring """"""""" Screw. Needle Bar Thread Nipper Rod. """""Adjusting Stud. Needle Bar Thread Nipper Rod Adjusting Stud. Needle Bar Thread Nipper Rod Arm with 196F. Needle Bar Thread Nipper Rod Arm Set
1200b 3718 39276 5009 1329J 5009 17837 5019 17838 3718 1651E 5021 17839 3718 196F 3718	17835. Needle Bar Thread Nipper Lever Bushing """"Hinge Screw. Needle Bar Thread Nipper Lever Spring """""" Screw. Needle Bar Thread Nipper Rod. """Adjusting Stud. Needle Bar Thread Nipper Rod Adjusting Stud Lock Nut. Needle Bar Thread Nipper Rod Arm with 1967. Needle Bar Thread Nipper Rod Arm Set Screw.
1200b 3718 39276 5009 1329J 5009 17837 5019 17838 3718 1651E 5021 17839 3718 196F 3718 17840 5001	17835. Needle Bar Thread Nipper Lever Bushing """"Hinge Screw. Needle Bar Thread Nipper Lever Spring """"""" Screw. Needle Bar Thread Nipper Rod. """"Adjusting Stud. Needle Bar Thread Nipper Rod Adjusting Stud Lock Nut. Needle Bar Thread Nipper Rod Arm with 196F. Needle Bar Thread Nipper Rod Arm Set Screw. Needle Bar Thread Nipper Rod Arm Set Screw. Needle Bar Thread Nipper Rod Arm Set Screw.
1200b 3718 39276 5009 1329J 5009 17837 5019 17838 3718 1651E 5021 17839 3718 196F 3718	17835. Needle Bar Thread Nipper Lever Bushing """"Hinge Screw. Needle Bar Thread Nipper Lever Spring """""" Screw. Needle Bar Thread Nipper Rod. """Adjusting Stud. Needle Bar Thread Nipper Rod Adjusting Stud Lock Nut. Needle Bar Thread Nipper Rod Arm with 196F. Needle Bar Thread Nipper Rod Arm Set Screw. Needle Bar Thread Nipper Rod Arm Set Screw. Needle Bar Thread Nipper Rod Support """"""""""
1200b 3718 39276 5009 1329J 5009 17837 5019 17838 3718 1651E 5021 17839 3718 196F 3718 17840 5001 190J 3710	17835. Needle Bar Thread Nipper Lever Bushing """"Hinge Screw. Needle Bar Thread Nipper Lever Spring """"" Screw. Needle Bar Thread Nipper Rod. """Adjusting Stud. Needle Bar Thread Nipper Rod Adjusting Stud Lock Nut. Needle Bar Thread Nipper Rod Arm with 196F. Needle Bar Thread Nipper Rod Arm Set Screw. Needle Bar Thread Nipper Rod Arm Set Screw. Needle Bar Thread Nipper Rod Support """""""
1200b 3718 39276 5009 1329J 5009 17837 5019 17838 3718 1651E 5021 17839 3718 196F 3718 17840 5001 190J 3710 237F 3724	17835. Needle Bar Thread Nipper Lever Bushing """"Hinge Screw. Needle Bar Thread Nipper Lever Spring """"""" Screw. Needle Bar Thread Nipper Rod. """"Adjusting Stud. Needle Bar Thread Nipper Rod Adjusting Stud Lock Nut. Needle Bar Thread Nipper Rod Arm with 196F. Needle Bar Thread Nipper Rod Arm Set Screw. Needle Bar Thread Nipper Rod Arm Set Screw. Needle Bar Thread Nipper Rod Support """"""""""
1200b 3718 39276 5009 1329J 5009 17837 5019 17838 3718 1651£ 5021 17839 3718 196F 3718 17840 5001 190J 3710 237F 3724 *6022 5001	17835. Needle Bar Thread Nipper Lever Bushing """"Hinge Screw. Needle Bar Thread Nipper Lever Spring """"""" Screw. Needle Bar Thread Nipper Rod. """" Needle Bar Thread Nipper Rod Adjusting Stud. Needle Bar Thread Nipper Rod Adjusting Stud Lock Nut. Needle Bar Thread Nipper Rod Arm with 196F. Needle Bar Thread Nipper Rod Arm Set Screw. Needle Bar Thread Nipper Rod Support """"""" Screw. Needle Bar Thread Nipper Rod Support """""""""
1200b 3718 39276 5009 1329J 5009 17837 5019 17838 3718 1651E 5021 17839 3718 196F 3718 17840 5001 190J 3710 237F 3724	17835. Needle Bar Thread Nipper Lever Bushing """"Hinge Screw. Needle Bar Thread Nipper Lever Spring """"""" Screw. Needle Bar Thread Nipper Rod. """"Adjusting Stud. Needle Bar Thread Nipper Rod Adjusting Stud Lock Nut. Needle Bar Thread Nipper Rod Arm with 196F. Needle Bar Thread Nipper Rod Arm Set Screw. Needle Bar Thread Nipper Rod Arm Set Screw. Needle Bar Thread Nipper Rod Support """"""""""

-

#### PARTS FOR MACHINE No. 69-19 41

	NAME
NO. PLATE 56812	Oscillating Rock Shaft Hinge Pin 3052
50812	0
	with 1513J
1513j 3724	Oscillating Rock Shaft Hinge Pin Nut
4784 5009	" " " Oil Pad
6023 5028	" Shaft
18386	" " Crank
18387 5017	Oscillating Shaft Crank complete, Nos.
	237F, 1519E, 15171 and 18386
2049 5017	Oscillating Shaft Crank Pin
237 <b>f</b> 5017	" " " Set Screw
15170 5017	" " Slide Block
226e 8584	" " " " Сар
	Screw
12424 5017	Oscillating Shaft Crank Slide Block Cap
	Screw Washer.
1035c 5017	Oscillating Shaft Crank Slide Block Screw
	Stud
1519 <sub>E</sub> 5017	Oscillating Shaft Crank Slide Block Screw
	Stud Nut
15171 5017	Oscillating Shaft Crank Slide Block com-
10111 0011	plete, Nos. 226E, 1035c, 12424 and 15170
2058 5002	Presser Bar.
17841 3718	" " Collar with two 196F
196F 3718	" " Set Screw
17842 3718	" " Guide Bracket with 453c
453c 5007	" " " Set Screw
17843 5006	" " Lifting Lever
17844 5006	" " " Bracket
164E 3724	" " " Screw.
1201c 5021	" " " Hinge Screw
17845 5019	" " " Rod
17846	" " " " Chain
	Unam
32675 8582	opring
63975 8583	Pulley (loose) 2 <sup>3</sup> / <sub>4</sub> in. diam
17848 5003	Busning
2269 3722	rosition rm
1202r 3724	" Cap Screw
17942 5003	(ugnt) 2 /8 m. utam., with 2203
2022 3722	<b>1</b> 111
17955	Pulleys complete, Nos. 1202 R, 1206C, 17848,
	17854, 17942 and 63975
2073  3702	Shuttle Bobbin
2211  3702	" " Retaining Spring
2212 3702	" " " Rivet
*39295	" Body with 398E, 2082, 2084, 2211
	and two 2212
*2075	Shuttle Cover
•	•

÷

. 7

. .

NO.	PLATE	NAME
*44001		Shuttle Cover 2075 with 112D, 466H, 2078,
		2080, 2086 and 2090
2076	3702	Shuttle Cover Hinge Pin
2078	3702	" Delivery Eye Thread Guard
2080	3702	" " " " Rivet
2080	3702	" Main Spring
+-	3702	
2084	3702	" " " Screw " " Steady Pin
	3702 1 3702	" Tension Regulating Screw
2086	3702	
		" " Spring
2090	3702	гине
	3702	Screw
39296	3702	Shuttle complete, Nos. 2073, 2076, 39295
		and 44001
39487	3702	Shuttle Driver with two 457c
2049	3702	" " Pin
4570	3702	" " Set Screw
55400	<del>.</del>	" Race Body
55271	5032	" " Ring
18413	5018	" " Spring
12891	5018	" " " Screw
55401		Shuttle Race complete, Nos. 55271, 55400
		and two each 1289p and 18413
1081	5021	Shuttle Race Screw
17853	5003	Starting Lever
1262		" " Hinge Screw
16620		" " " " Nut
17886	5019	" " Pitman
17854	3721	Stop Cam
17855	3721	" " Interlocking Rod
55388	8585	8
	0000	"""Case """55388
55389		00000
		with 18443 and two 193J
55418		Stop Cam Interlocking Rod Case 55389
		with 63976 and two 1255p
*55285		Stop Cam Interlocking Rod Case 55418
		with 1318p, 17855, 17863, 17864 and
		39222
39346	5028	Stop Cam Interlocking Rod Case Bracket
55304		Stop Cam Interlocking Rod Case Bracket
00001		complete, Nos. 1182E, 1196C, 1204E
		1254c, 1262c, 1508e, 1662c, 17853, 17859
		17861, 17862, 17872, 17873, 39346
		55285 and two $898p$
10402		
18493		Stop Cam Interlocking Rod Case Bracket
		55304 with 39343, 39344 and two 1186p
		· · · · · · · · · · · · · · · · · · ·

19

ſ

.

#### PARTS FOR MACHINE No. 69-19

43

10

, **7** 

NO. PLATE	NAME
16532 3722	Stop Cam Interlocking Rod Case Bracket
· · · · · · · · · · · · · · · · · · ·	Dowel Pin.
1343E 5021	Stop Cam Interlocking Rod Case Bracket
	Stop Cam Interlocking Rod Case Hinge
1204E 3721	
17859 5003	Stop Cam Interlocking Rod Case Socket
17609 0000	Joint
898p 3721	Stop Cam Interlocking Rod Case Socket
	Joint Cap Screw
39343 5028	Stop Cam Interlocking Rod Case Spring
	(flat)
50682c 8584	Stop Cam Interlocking Rod Case Spring
	Adjusting Screw
<b>1520 ±</b> 3759	Stop Cam Interlocking Rod Case Spring
	Adjusting Screw Nut.
39344 3759	Stop Cam Interlocking Rod Case Spring
1100- 5001	Bracket with 1520E and 50682c
1186р 5021	Stop Cam Interlocking Rod Case Spring Bracket Screw
17861 3721	Stop Cam Interlocking Rod Case Stop
11001 0121	Stud
1254c 5021	Stop Cam Interlocking Rod Case Stop
1010 0011	Stud Screw Bushing
1508e 5021	Stop Cam Interlocking Rod Case Stop
	Stud Screw Bushing Lock Nut
17862 3721	Stop Cam Interlocking Rod Case Stop
	Stud Spring
18443 5015	Stop Cam Interlocking Rod Case Wearing
	Block
193j 5015	Stop Cam Interlocking Rod Case Wearing
	Block Screw
17863 3721	Stop Cam Interlocking Rod Spring
17864 3721	Btop
1318D 3748	DOLEM
3012 3722 1206c 3721	" " Pin
2102 3722	Tension Disc.
1560c 3722	" Regulating Thumb Nut
600c 3722	" Screw Stud
448c 3722	" " Set Screw
2103 3722	" Spring
2105 3722	" Thread Guard
*63749 ——	Thread Take-up Cam
39204 5028	" " 63749 with 446c
3012 3722	" " Pin
446c 3724	" " Set Screw

÷\_\_\_\_.


NO.	PLATE			NAM	ne i
3072	5028	Thread	l Take-ur		r with 1819
56756			4 Tanc-uj 44	, 1.0,4C	3072 with 76c
76c	8584	"	"	"	Hinge Screw
1819	8584	"	"		Roller and Stud
2124	3722	"	"	Sprin	ig
2127	3722	"	"	оран "	Regulator Plate
233.1	3722	44	"	"	
. 2000	0.22	Adiı	usting Ser	ew	
17865	3710	Thread	Winer F	Body	· · · · · · · · · · · · · · · · · · ·
1207 D	3710	"	"	" F	Inge Screw
17866	3710	"	"	" F	Iook
17867	3710	«,	"		upport
641c	5021	"	"	<u>`</u> 4	" Set Screw
17868	3710	"	"	" V	Vire
337J	3718	**	"	"	" Screw
17869	3710	"	"	"	" " Washer
55402	8587	Throat	Plate wi	th 553	99 and two 42639
55403		"			ith 55325 and two
		1208			
55325	8586	Throat	Plate N	eedle	Hole Bushing (large
		need	le hole).		· · · · · · · · · · · · · · · · · · ·
1208 р	5020				Hole Bushing Screw
55404					, Nos. 1698c, 17828,
					21, 55398 and 55403
691 <b>F</b>	5015	Throat	t Plate Sc	rew	· · · · · · · · · · · · · · · · · · ·
17872	3721				
1196c	3721	"	" Hine	ze Scre	w
17873	3721	"	" Spri	ng	
$1182 \mathbf{E}$	3705	"	" "		ew
17874	5009	Trippi	ng Point.		• • • • • • • • • • • • • • • • • • • •
<b>19</b> 0 <i>J</i>	3710	~~	٠ ۴	Screw.	
-					

Genuine Singer Needles and their Containers are marked with the Company's Trade Mark "SIMANCO." 1

Needles in Containers marked "For Singer Machines" are not Singer made needles.

2

# LIST OF PARTS COMPLETE



## MACHINE No. 69-22

n:

FOR STITCHING LAUNDRY TAGS ON SHIRTS, UNDERWEAR, ETC. ALSO FOR TACKING BLUCHER SHOES. THE MA-CHINE IS FITTED WITH A WORK HOLDING CLAMP AND FEED CAM FOR SEWING A RECTANGLE  $^{30}$ <sub>64</sub> INCH BY  $^{15}$ <sub>64</sub> INCH, CONSISTING OF TWENTY-ONE STITCHES, INCLUD-ING THE TYING STITCHES.

NO.	PLATE				NAME	
55390	8582	Arch	Clamp	Foot	(left)	for 55391
55410	8588	44	"	"	"	" 55411
55391		""	"	"	"	55390 with 219ĸ
		an	d 63731,	, for a	55394	
55411	<u> </u>					) 55410 with 219x
		and	1 6 <b>3</b> 731,	, for $\sharp$	55414	· · · · · · · · · · · · · · · · · · ·
63731	<u> </u>					k (left) with 63726
55392	8582	"	"	"	(righ	t) for 55393
55412	8588	"	44	"	••	" 55413
55393		"	"	46.	"	55392 with 219ĸ
		an	d 63732	, for a	553 <del>0</del> 4	· · · · · · · · · · · · · · · · · · ·
55413						t) 55412 with 219ĸ
		an	d 63732,	for	55414	
						· · · · · · · · · · · · · · · · · · ·

3

1

Į.

I. 4

۲,

.

1

.

a laria di pedicatora di solda di la

46

-

NO. PLATE	NAME
63732	Arch Clamp Foot Shank (right) with 63726
17958 3733	" " Lifter with 17866
1901 3710	" " " Screw
63726 8582	" " Lifting Stud
219ĸ 5030	" " Screw
18477 5030	6
1901 3710	" " " Plate " " " " Sanow
63733 8585	DUIEW
	-F
1229F 5021	" " " Adjusting Screw
1547 <sub>J</sub> 5021	<ul> <li>A second sec second second sec</li></ul>
	Lock Nut.
63734 8583	Arch Clamp Frame
14079 3731	Dower r m
181D 3738	Screw
55394	Arch Clamp complete, Nos. 1654c, 18367,
	18477, 18486, 55391, 55393, 55396,
1	63734, two each 181D, 1229F, 1547J,
24 - A 4	14079, 63733 and four 1905
55414	Arch Clamp complete, Nos. 1654c, 18367,
	18477, 18486, 55411, 55413, 55417,
	63734, two each 181D, 1229F, 1547J,
	14079, 63733 and four 1901 (For Singer
	Clydebank only)
*55405	Arm with 4449, 17844 and two 164E
4389 5042	" Dowel Pin
4448 3722	" Oil Tube, for intermediate bearing
880E 3724	" Screw
17702 5000	" Shaft
17703 5001	" " Bushing (back)
50333c 5042	" " " Adjusting
000000 0012	Screw
1520E 3724	Arm Shaft Bushing (back) Adjusting
	Screw Nut
*4449	Arm Shaft Bushing (front)
124674 8583	" Side Cover
1901 3710	" " Screw
18498 5044	Belt Cover
39290 5001	" " Bracket with 184E and 17741.
184E 5021	" " Screw Stud
17741 5008	" " Stud
217J 3731	" " Screw
39222 5001	OUTEW
	Shuter
63976 8582	Olamp
1255D 5021	OUTEW
4292 5002	Crank Connecting Rod
3750 3724	minge Screw
1518E 3718	" " " " " Nut.

## PARTS FOR MACHINE No. 69-22

NO. I	PLATE	NAME
*55407		Cylinder
18388	5008	" Block
1300p		" " Screw
18427	5001	" End Cover with 18428, 18444
		and three 4604
18428	5008	Cylinder End Cover Bracket
18444	5008	" " " Hinge Pin
4604	5008	" " " Rivet
18379	5008	" " " Spring
217E	3731	" " " " Sorew
17724	5001	Face Plate
*63736	<u> </u>	" " 17724 with 2105
17725	<u> </u>	Face Plate complete, Nos. 448c, 600c,
		1560c, 2103, 2107, 2124, 2127, 63736
		and two each 2333 and 2102
164n	3724	Face Plate Screw
2107	3722	" " Thread Guard
2331	3722	" " " Screw
55376	8585	Feed Across Connection with 21358, 55377
00010	0000	and four 1057E
55378	. <u> </u>	Feed Across Connection 55376 with 50598c
00010		and 55381
*21358		Feed Across Connection Can (lower)
1057E	8584	" " Screw
*55377		" " " (upper)
1057E	8584	" " " Screw
18356	5006	" " Regulator with 1952
50598c	8584	" " Ball Screw Stud
1676c		"""""""Nut
17738	5008	66 66 66 66 <b>66 66</b>
		Washer
18357	5008	Feed Across Regulator Hinge Stud
690д	3748	" " " " " Clamp-
	•	ing Screw
1952	5008	Feed Across Regulator Roller and Stud
18358	5002	" " Shaft
18359	5008	" " Collar with two 200F
200f	5008	" " " Set Screw
18360	5008	" " Crank (back) with 160E
		and 200c
55381	8584	Feed Across Shaft Crank (back) Ball Stud
	5008	<i></i>
		Set Screw
. 160E	5008	Feed Across Shaft Crank (back) Clamp-
		ing Screw
18362	5007	Feed Across Shaft Crank (front) with
		160E and 18363

47

۰,

, **3** 

. . . . . . . . . . .

1.

. 1

٥

1

ŧ

6

NO.	PLATE	NAME
160e	5008	Feed Across Shaft Crank (front) Clamp-
		ing Screw
18363	5007	Feed Across Shaft Crank (front) Stud
18364	5007	ec ec ec ec ec ec
		Slide Block
55395	8585	Feed Cam with two each 1903, 1192c and
		17874
18415	5007	Feed Cam Driving Worm with 1441c and
		1442c
1442c		Feed Cam Driving Worm Position Screw.
1441c		Det Dutew
17797	5004	Wileer with
		453c
3012	3722	Feed Cam Driving Worm Wheel Pin
453c	5007	" " Set Screw
18384	5007	" " Pin
1192c	3724	" " Set Screw
62155	8585	" " Shaft
1653c	3724	""" Nut
55396	8582	" Plate for 55394
55417	8588	""" 55414
*18485	5012	" " Carrier Bar
18486		"""""18485 with 810d,
		934J, 1195E, 1221c, 18366, 18390, 18488,
		18489, two 55300 and four 17806
18366	5007	Feed Plate Carrier Bar Block
18367	5007	" " " Cover
1221c	5007	Screw
55300	5042	Steady FIII.
17805	5007	" " " Pivot Block
1194д		NOLOW
18390	5007	1 late
934j	5007	Berew
1654c	5013	INGL
17806	5013	1 OSIGION DUGU
1195e	5013	Screw Stud
39361	8583	" Regulator with 1953
18469	5029	" " Bracket with 690D, 39310
		and two 160p
*39310		Feed Regulator Bracket Cap
160 р	5008	" " Screw
8589	3722	" " Dowel Pin
1177e	3710	" " Screw
17744	5009	" " Hinge Stud
18488	3759	" " Post
18489	3759	" " " Guide

#### PARTS FOR MACHINE No. 69-22 49

NO. PLATE		• •	NAME	1 0	a	
810p 3759	Feed Re	egulator	Post Gu			
1953 5021				and So		
			nd 14017.			
1655c 5021			Roller an	d Screv	v Stud	Nut
14017 5015	"	"	"	"	"	"
1190c 5009			Stop Ser			
39313 3759	"	"	Swivel			
1191ь 5009	**	"	Thumb a	Screw		
$55319 \pm 8582$	Knife (1	needle ti	hread) for	55323		
55320 8582	" (s	shuttle t	hread) fo	r 55323	3	
55321 8582	" (	stationa	ry) for 55	329		
*55322	"	"		et		
42639 8584	"	"	"			
50117J 8584	"	**	Screw			
18370 5000	"В	ar with	18373 an			
18371 5015						
217J 3731			Screw			
18372 5016	"		nection w			
190J 3710	"	« ()011		rew		
7071 5008	"	"	"		asher.	
17915 5016	"			ide Blo		
17917	"			44 DIO		 915
1/91/	mith	17016			4 L	
17916 5016			nection SI			
			ing Lever			
39297 5016			Ŷ		-	-
1000- 5010			298			
1382F 5016		ar Driv	ing Leve	r Hinge	Screw	Nut
1681c 5016						
39298 5016	"		••	TOCK	Stud	
17919 5016 190J 3710	••		"		"	
<b>190</b> J <b>3710</b>				"		oring
1901 0110			. "	"	"	"
	Screw	а а 1				и 
1420E 5016	Screw Knife H	" " Bar Driv	" ving Leve	" r Lock	" Stud	" Stop
1420E 5016	Screw Knife E Screw	""" Sar Driv	" ving Leve	" r Lock	" Stud	" Stop
1420E 5016 18373 5015	Screw Knife H Screw Knife B	" " Bar Driv Bar Racl	" ving Leve	" r Lock	Stud	" Stop
1420E 5016 18373 5015 17822 5015	Screw Knife F Screw Knife F "	ar Driv Sar Driv Aar Racl	wing Leve	" r Lock	"Stud	" Stop
1420E 5016 18373 5015 17822 5015 39235 5006	Screw Knife H Screw Knife H " C	a a a a a a a a a a a a a a a a a a a	" ving Leve  Rivet er Body.	" r Lock	Stud	" Stop
1420E         5016           18373         5015           17822         5015           39235         5006           39409	Screw Knife H Screw Knife H " C "	ar Driv Bar Driv Bar Racl ar Racl ar Lev	" ving Leve  Rivet ver Body. "	" r Lock 39235	Stud Stud Stud Stud Stud Stud Stud Stud	" Stop
1420E 5016 18373 5015 17822 5015 39235 5006	Screw Knife H Screw Knife H " C Knife (	" " Bar Driv Bar Racl " " Sam Lev " " Cam Lev	" ving Leve Rivet rer Body. " ver com	" r Lock 39235 blete, 1	Stud Stud Stud Stud Stud Stud Stud Stud	" Stop 
1420E         5016           18373         5015           17822         5015           39235         5006           39409	Screw Knife H Screw Knife H " C " Knife C and 3	" " Bar Driv Sar Racl " " Sam Lev " " Cam Le 9409	wing Leve Rivet er Body. wer com	" r Lock 39235 Delete, 1	"Stud i Stud i with 3 Nos. 1	" Stop  9460 9793
1420E         5016           18373         5015           17822         5015           39235         5006           39409	Screw Knife F Screw Knife F " C " Knife C and 3 Knife C	" " Sar Driv Sar Racl " " Sam Lev " " Cam Lev 9409 Sam Lev	" ving Leve Rivet. er Body. " ever comp ver Brack	" r Lock 39235 Delete, 1	"Stud i Stud i with 3 Nos. 1	" Stop  9460 9793
1420E         5016           18373         5015           17822         5015           39235         5006           39409	Screw Knife F Screw Knife F " C " Knife C and 3 Knife C	" " Bar Driv Jar Racl " " Lam Lev " " Cam Lev 9409 Jam Lev " "	" ving Leve Rivet. er Body. " ever comp ver Brack "	" r Lock 39235 blete, 1 blete, 1	"Stud i Stud i with 3 Nos. 1	" Stop  9460 9793 
1420E         5016           18373         5015           17822         5015           39355         5006           39409	Screw Knife F Screw Knife F " C " Knife C and 3 Knife C	" " Sar Driv Sar Racl " " Sam Lev " " Cam Lev 9409 Cam Lev	" ving Leve Rivet. er Body. " ever comp ver Brack "	" r Lock 39235 olete, 1 et with Dow	" Stud : with 3 Nos. 1 1177p	" Stop  9460 9793 
1420E         5016           18373         5015           17822         5015           39235         5006           39409	Screw Knife F Screw Knife F " C " Knife C and 3 Knife C	" " Bar Driv Jar Racl " " Lam Lev " " Cam Lev 9409 Jam Lev " "	" Rivet. er Body. " ever comp ver Brack. "	" r Lock 39235 olete, 1 et with Dow	with 3 Nos. 1 1177n el Pin.	" Stop  9460 9793 
1420в         5016           18373         5015           17822         5015           39235         5006           39409         —           39329         5029           18470         5028           8589         3722           670в         5021	Screw Knife F Screw Knife C " Knife C and 3 Knife C "	" " Sar Driv T Sar Racl " " Sam Lev " " Sam Lev " " Sam Lev " " " " " " " " " " " " " " "	" Rivet er Body. " ver Body. " ver Brack " " Hinge	" r Lock 39235 blete, 1 Dete, 1 Dow Screw. " I	with 3 Nos. 1 1177n el Pin.	" Stop 9460 9793
1420E 5016 18373 5015 17822 5015 39235 5006 39409	Screw Knife F Screw Knife F " C " Knife C and 3 Knife C " "	" " " Bar Driv 7 Bar Rach " " " Dam Lev " " " Cam Lev 9409 Jam Lev " " " " " "	" Rivet er Body. " ver Body. " ver Brack " " Hinge	" r Lock 39235 blete, 1 blete, 1 Dow Screw.	" Stud : with 3 Nos. 1 1177 el Pin Bushin	" Stop 9460 9793
1420 ± 5016 18373 5015 17822 5015 39235 5006 39409	Screw Knife F Screw Knife C " Knife C and 3 Knife C " "	" " Bar Driv T Bar Racl " " Cam Lev " " Cam Lev 9409 Sam Lev " " " " " " " " " " " " " " "	" Rivet er Body. " ver Body. " ver Brack " " Hinge	" r Lock 39235 blete, 1 Dete, 1 Dow Screw. " I	" Stud : with 3 Nos. 1 1177 el Pin Bushin	" Stop 9460 9793 g

, î,

18202-4

.

.....

 $\{\cdot\}$ · . .

Ū.

. ||

L.

NO. PLATE	NAME
1177д 3710	Knife Cam Lever Hinge Screw Bushing Clamping Screw
1980 3759	Knife Cam Lever Roller and Screw Stud
1990 9199	with 1654c
1654c 5013	Knife Cam Lever Roller and Screw Stud
	Nut.
39330 3759	Knife Cam Lever Slide with 1980
39460	" " " " 39330 with 1255b
00100	and 39331
1255p 5021	Knife Cam Lever Slide Screw
39331 3759	" " " " Washer
19793 5015	i oteauy rm
17825 5015	11010er with 17820, 17830 and two
	7298
55323	Knife Holder 17825 with 1198c, 17829,
	55319 and 55320
17826 - 5015	Knife Holder Pinion
7298 5015	" " Dowel Pin
17827 5015	" " " Stud
17828 5015	" " " Bracket with
	17827
50018f 5021	Knife Holder Pinion Stud Bracket Screw
1698c 5021	··· ·· ·· ·· ·· ·· ·· ·· ·· ·· ·· ·· ··
	Nut.
1198c 5015	Knife Screw
17829 5015	" Thread Holder
17830 5015	" " " Position Pin
17831 5002	Fosition rm
	Needle Bar with 237F.
*39203 3718	
377c 3718	""""Hinge Screw
1518E 3718	
	Nut
21629 3718	Needle Bar Connecting Stud with 155c
155c 3718	" " " Set Screw
39350 - 5029	" " Thread Nipper Driving Lever
	(adjustable) with 39351 and two 3351
39351  3759	Needle Bar Thread Nipper Driving Lever
	Extension
335) 3759	Needle Bar Thread Nipper Driving Lever
0003 0109	Extension Screw
1196c 3721	Needle Bar Thread Nipper Driving Lever
	Hinge Screw
39352 5029	Needle Bar Thread Nipper Driving Lever
	Spring
17834 3718	
11094 9118	Needle Bar Thread Nipper Lever with
	17835

.

#### PARTS FOR MACHINE No. 69-22 51

.

NO. PLATE	NAME
17835 3718	Needle Bar Thread Nipper Lever Bushing
1200p 3718	""""Hinge
	Screw
39276 5009	Needle Bar Thread Nipper Lever Spring
1329D 5009	
	Screw
17837 5019	Needle Bar Thread Nipper Rod
17838 3718	"""""Adjust-
	ing Stud
1651E 5021	Needle Bar Thread Nipper Rod Adjusting
	Stud Lock Nut
17839  3718	Needle Bar Thread Nipper Rod Arm with
	196f
196f 3718	Needle Bar Thread Nipper Rod Arm Set
	Screw
17840 5001	Needle Bar Thread Nipper Rod Support
190j 3710	
	Screw
237F 3724	Needle Set Screw
*6022 5001	Oscillating Rock Shaft with 4784
55278	Oscillating Rock Shaft complete, Nos.
	1513 <i>J</i> , 6022 and 6489
6489 5001	Oscillating Rock Shaft Hinge Pin
1513j 3724	
4784 5009	OII Fau
18385 5002	15Harto
18386	" Crank Oscillating Shaft Crank complete, Nos.
18387 5017	237F, 1519E, 15171 and 18386
0010 5015	
2049 5017	Oscillating Shaft Crank Pin
$237_{\rm F}$ 5017 15170 5017	" " Set Screw " " Slide Block
15170 5017 226E 8584	
220E 8984	""""Cap Screw
12424 5017	Oscillating Shaft Crank Slide Block Cap
12424 JULI	Screw Washer
1035c 5017	Oscillating Shaft Crank Slide Block Screw
10000 0011	Stud
1519E 5017	Oscillating Shaft Crank Slide Block Screw
10100 0011	Stud Nut
15171 5017	Oscillating Shaft Crank Slide Block com-
	plete, Nos. 226E, 1035C, 12424 and 15170
2058 5002	Presser Bar
17841 3718	" " Collar with two 196F
196F 3718	" " Set Screw
$17842 \ 3718$	" Guide Bracket with 453c
453c 5007	" " " Set Screw

ڊر. ،

50 .

.,

NO.	PLATE			N	AME	
17843	5006	Presser	Bar ]			
17844	5006	"	<b>64</b>	"	"	Bracket
164E	3724	"	ч.	"	"	" Screw
1201c	5021	44	"	"	**	Hinge Screw
17845	5019	"	66	"	"	Rod
17846	<u> </u>	44	"	"	"	" Chain
32675	.8582	"	5	Spring.		
-63975	8583	Pulley				m
17848	5003	"	**	Bush	ing	· · · · · · · · · · · · · · · · · · ·
2269	3722		"	**	P₀	ositi <b>o</b> n Pin
1202 r	3724	"	44	Cap	Screw	
17942	5003	"	(tight)			m., with 2269
2022	3722	"	**	Pin		
17955		Pulleys	com			1202в, 1206с,
		1784	8, 178	54, 179	42 an	d 63975
2996	5017	Shuttle	Bobb	in		· · · · · <i>·</i> · · · · · · · · · ·
62739	8584	"	"			• • • • • • • • • • • • • • • •
15140	5017	"	""	**		eh
2973	5017			~~	. "	Lever
2974	5017	"	"	"	"	" Fulcrum
		Pin.				
2975	5017					h Spring
-592E	5017	"	"	~~~~~~~~~~~~~~~~~~~~~~~~~~~~~~~~~~~~~~~	"	Stop Screw
15141		"	"	"	Hin	ge, Nos. 2973,
	· · ·	2974	and 1	5140		
15027	5017					tion Finger
2523	5017	"	"	"	<u>،</u>	
15277	5017	Shuttle	Bobb	in Cas	e com	plete, Nos. 591F,
						27, 15141, 15278
		and (	52739.	,		•••••
21562	5017					• • • • • • • • • • • • • • • • • •
591F	5017	"				ng Screw
15278	5017	"	"			
21561	5017	Shuttle	. 1분 :			los. 2996, 15277
		and 2	21562.			
*2542						
2441	5017	"	4			two 462c
2049	5017	~	"			
462c	5017	"	"			· · · · · · · · · · · · · · · · · · ·
18411		"	Race			· • • • • • • • • • • • • • • • • • • •
21623	5018	"	"			
662p		"	"			•••••
2523	5018	"	"			Pin
18429	5018	"	"		-	
18413	5018	44	**			
1289р	5018	"	"	"	<i></i>	Screw

.

#### PARTS FOR MACHINE No. 69-22 53

.

۰. ۲

NO.	PLATE	NAME
18430	5018	Shuttle Race (flexible) complete, Nos.
		662ь, 2523, 18411, 18429 21623 and two
		each 1289p and 18413
171т	5018	Shuttle Race Screw
17853	5003	Starting Lever
	5021	" " Hinge Screw
	5021	"""""Nut
17886	5019	" " Pitman
17854	3721	Stop Cam
17855	3721	" " Interlocking Rod
55388	8585	" " " Case
55389		"""55388
		with 18443 and two 193j
55418		Stop Cam Interlocking Rod Case 55389 with 63976 and two 1255p
+==00		Stop Cam Interlocking Rod Case 55418
*55285		with 1318b, 17855, 17863, 17864 and 39222
39346	5028	Stop Cam Interlocking Rod Case Bracket
55304		Stop Cam Interlocking Rod Case Bracket
		complete, Nos. 1182E, 1196c, 1204E,
		1254c, 1262c, 1508E, 1662c, 17853, 17859, 17861, 17862, 17872, 17873,
		17859, 17861, 17862, 17872, 17873,
		39346, 55285 and two 898D
18493		Stop Cam Interlocking Rod Case Bracket 55304 with 39343, 39344 and two 1186D
16532	3722	Stop Cam Interlocking Rod Case Bracket
10032	3122	Dowel Pin
1343	Е 5021	Stop Cam Interlocking Rod Case Bracket Screw
1204	Е 3721	Stop Cam Interlocking Rod Case Hinge Screw
17859	5003	Stop Cam Interlocking Rod Case Socket
11000	0000	Joint
808	ь 3721	Stop Cam Interlocking Rod Case Socket
000	0 0121	Joint Cap Screw
39343	5028	Stop Cam Interlocking Rod Case Spring
00010		(flat)
50682	c 8584	Stop Cam Interlocking Rod Case Spring
		Adjusting Screw
1520	E 3759	Stop Cam Interlocking Rod Case Spring
		Adjusting Screw Nut
39344	3759	Stop Cam Interlocking Rod Case Spring
		Bracket with 1520E and 50682c
1186	id 5021	Stop Cam Interlocking Rod Case Spring
		Bracket Screw.

.

NO.	PLATE				AME		
17861	3721	Stop Stud	Cam d	Interloc	king Roo	I Case	Stop
12540	5021	Stop	$\operatorname{Cam}$	Interloc	king Roo	ł Case	Stop
1508r	5021	Stop	Cam	Interloc	king Rod	I Case	Ston
					ng Lock 1		
17862	3721	Stop Stud	Cam 1 Spri	Interloc	king Rod	l Case	Stop
18443	5015	Stop (	Cam I	nterlock	ing Rod C	ase We	aring
193 <b>j</b>	5015	Stop C	Cam I	nterlock	ing Rod C	ase We	aring
17863	3721	Stop C	Cam I	nterlock	ing Rod S	nring	
17864	3721	"	"		" S	top	••••
13180		"	"	ì.	. "	" Ser	
3012	3722	"	" Р	'in	······		
1206c		66				••••	• • • •
2102	3722	Tensio	n Dis	e.	· · · · · · · · · · · · ·	•••••	• • • •
1560c		"	Rec	nilating	Thumb N	<i>.</i> [+	
600c		"	Ser	ew Stud	·····	u	• • • •
448c		"		44 K	Set Screw	• • • • • • • • •	• • • •
2103	3722	"	Spr	ina		******	••••
2105	3722	"	Th	mg word Chu	urd	• • • • • • •	••••
*55302		Thread	ነጥልኤ	eun Ca	m	•••••	
18392	5003		а 1 ак 4	«up Cai	55302 1		
3012	3722	**	4	د <i>د</i>	Pin	VIUI 440	DC
	3724	"			Set Scre	· • • • • • • •	• • • •
*18393	5002	"	"	· Lor	ver with 1	9W 099	• • • •
55283		"		·	10202	o22 with 79	••••
79c	5021	**	4		10090 Hingo	WILL 79	<b>c</b>
1822	5021		4	۰ <i>۱</i> ۵	Dollar	Screw.	
2124	3722	"	6		noner	and Stu	<i>.</i>
2127	3722	44	6	( DDI	ing	· · · · · · · · · · · · · · · · · · ·	
2333	3722	"	4		TICKUIA	tor Pla	Ad-
2000	0122	insti	na Sa	0.077	•••••••		Ad-
17865	9710						
	3710	1 nread	i wip	er Body.		• • • • • •	• • • •
1207 D		"	46	"	Hinge Sci	ew	• • • •
17866	3710	"	"	"	Hook	• • • • • •	• • • •
17867	3710	"		"	Support.	•••••	• • • •
641c		"	"	"		Set Scre	w
17868	3710	"		"	Wire	• • • • • •	• • • •
337D		"	"	"	Dere	w	
17869	3710					Wasl	her.
55324	8586	Throat "	Plate "	with 55	5322 and t	wo 426	39
55327				55324	with 5532	25 and	two
		1208	D			• • • • • • • •	

### PARTS FOR MACHINE No. 69-22 55

•

NO.	PLATE	NAME
55325	8586	Throat Plate Needle Hole Bushing (large
		needle hole)
12081	5020	Throat Plate Needle Hole Bushing Screw
55329		Throat Plate complete, Nos. 1698c,
00020		17828, 50018r, 50117 <i>J</i> , 55321, 55323 and 55327
6911	5015	Throat Plate Screw
17872	3721	Trip Lever
11960	3721	" " Hinge Screw
17873	3721	" " Spring
1182	E 3705	" " Screw
17874	5009	Tripping Point
190.	s 3710	" " Screw

## CLAMPS

## BUTTON CLAMP (End Opening)

#### FOR 69-5 AND 69-6 MACHINES

1

NO. PLAT	E		NAME	1	
17926 370	6 Button	Clamp	with 12	20E and 17	928
17927 370	6"	"	Arm wi	th 17714 ar	nd 63788
63788 720	5"	44	" He	ook	
17928 370	6"	"	Position	n Stud	
17712 371	0"	"	Pressure	e Spring	
17714 370	4 "	"	44	" Guio	le Block
1220E 370	6"	"	Screw S	stud	
17929 370	6"	"	Spring,	for flat but	tons
17930 370	6"	"	"	" stud b	ack but-
	tons.				
1208р 502	0 Button	Clamp	Spring	Screw	
1656p 370	6"	"	Thumb	Nut	
17931	<ul> <li>Button</li> </ul>	Clam	o (end	opening) c	omplete,
	Nos.	17926,	17929	or 17930	and two
	1208	<b>D</b>			
17932 —				opening) w id, 17927 ai	

### **BUTTON CLAMP** (Side Opening)

#### FOR 69-5 AND 69-6 MACHINES

NO.	PLATE		NAME					
17933	3707	Button	Clamp	with	1220E and 17928			
17927		"	÷;	Arm	with 17714 and 63788			
63788	7205	"	"	"	Hook			

,7

#### CLAMPS

NO.	PLATE			NAME		
17928	3706	Button	Clamp	Position	Stud	
17712	3710	"	"			
17714	3704	"	~~	"		uide Block
1220 E	3706	"	"	Screw St		
17934	3707	"	"			uttons
17935	3707	"	"			back but-
		tons				
1208D	5020					
1656р	3706	"	"	Thumb ]	Nut	
17936		Button	Clamp	(side o	pening)	complete,
						and two
17937		Button	Clamp	(side op	pening)	with Arm
		comp	iete, NO	)8. 1050D	. 17927	and 17936

## CLAMP FOR HOOKS AND EYES

#### FOR 69-5 AND 69-6 MACHINES

NO.	PLATE	NAME
17906	3709	Clamp (left) with 23219
17907	3709	" (right)
17908	3709	" Arm with 17714 and 63788
63788	7205	" " Hook
<b>11</b> 75e	3704	" Hinge Screw
17911	3709	" Hook Stop
<b>120</b> 8D	5020	" " Screw
17712	3710	" Pressure Spring
17714	3704	" " Guide Block
1219D	3709	" Spreader Stud
1657D	3709	" " " Thumb Nut
17718	3705	" " " " Washer
17909	3709	" " Spring
<b>1182</b> E	3705	" " Screw
17910	3709	" Spring
1208D	5020	" " Screw
23219	3709	" " Steady Pin
17912		Clamp complete, for hooks and eyes, Nos.
	Ν.,	1182E, 1219D, 1657D, 17718, 17906 to
		17911 and two each 1175E and 1208D

### CLAMP FOR TYING FRENCH KNOTS

#### FOR 69-5 MACHINE

NO.	PLATE	NAME
17946	3729	Clamp with 17948
Í7947	3729	" Arm with 17714 and 63788

NO. PLATE	NAME
63788 7205	Clamp Arm Hook
17948 3729	" Hinge Stud
17949 3729	" " <sup>"</sup> " Pin
1263 D 3729	" Leveling Thumb Screw
17950 3729	" " " Stop Bracket
220J 3729	u u u u u u
	Screw
17712 3710	Clamp Pressure Spring
17714 3704	" " Guide Block
17951 3729	" Stretching Ring
1264p 3729	" " " Hinge Screw
17952 3729	" " " Spring
220J 3729	"""" Adjusting
	Screw
578x 3729	Clamp Stretching Ring Spring Screw
17953	Clamp complete, for tying French knots,
	Nos. 578k, 1263d, 17946, 17947, 17949
	to 17952, two 1264p and three 220j
17954 5014	Feed Plate
39205 5023	Guide with 460c
460c 5021	" Set Screw
	-

## **ATTACHMENTS AND ACCESSORIES**

÷,

NO.	PLATE			NA	ME		
18419	$\rightarrow$	Cylinder	Base	e Plate	with tw	70 453c	
18420	5005	"	"	"	Hinge (	Connec	tion
18423	5005	"	44	"	66	44	Hinge
		Pin		• • • • • •	••••		
453c	5005	Cylinder Hinge			te Hing ew		
18424	5022		.8419,	two ea	e (hing ch 1842 1. No. 12	0, 1842	3, three
1341	5005	Cylinder	Base	e Plate	Screw.		
41400	5023	Machine	Rest	t Pin (	wood)		
120346	4079	Oiler (co	pper	plated	) with 1	20347.	
120347	4079	" Sp	out, {	) in. lo	ng		
11831	5023	Screw D	river	(large)	)		
26026	5023	"	"	(mach	ine)		
26485	5023	"	"	(shutt	le tensio	on)	
10875	5023	Wrench	for 1	518 an	d 1520.		
27662	5023	"	" 1	508			
17905	5023	"	" 1	178, 16	54 and	1676	
22003	5023	"	" 1	651			· · · · · ·

, **7** 

56

#### 57

58

## **BUTTON SPACING GAUGE**

NO.	PLATE			NAME	3
124950	8588	Button	Spacing	Gauge	
124706	8589	"		"	Holder
124951	8589	"	44	"	Plate
181 <i>J</i>	3738	"	"	**	" Screw
9525	8588	"	"	"	" " Washer
217j	3731	44	"	"	Screw
7071	5008	"	"	"	" Washer
124952		Button	Spacing	Gaug	ge complete, Nos.
		181 <b>J</b> ,	9525, 12	4706, 1	24950, 124951 and
		two e	each 217	J, 7071	and wood screws
		1 in.	No. 10 R	н	

## **BOBBIN WINDERS**

#### **BOBBIN WINDER**

#### (SWINGING AUTOMATIC, LEFT HAND)

#### FOR 2996

#### FOR 69-5 TO 69-15, 69-17, 69-18 AND 69-22 MACHINES

NO.	PLATE	NAME
41598	5041	Base with 27916 and two 28084
1186c	3781	" Screw
15072	5009	Bobbin Position Pin
126391	8583	Bracket
129E	3761	" Screw
27916	3781	Brake (leather)
28084	3781	" Rivet
27321	5041	Frame
50356р	5042	" Hinge Screw
<b>1620</b> J	5042	" " " Nut
41825	3781	" Spring
41600	5041	Pulley with 155c
155c	3718	" Set Screw
27849	8582	Spindle
27538	5041	" 27849 with 15072, 27850 and 41828
27850	8582	" Collar
41828	8582	" " Pin
27328	5041	Stop Latch
35d	3724	" " Hinge Screw
60769	3780	Tension Bracket
60770	3780	Tension Bracket complete, Nos. 419E,
		1562J, 8422, 9780, 43808, 60769 and two
		2455
		· · · · · · · · · · · · · · · · · · ·

#### BOBBIN WINDERS

NO. PLATE

#### NAME

9780	3781	Tension	Bracket	Position St	ud	
<b>16</b> 1 d	3724	"	"	Screw		. <i></i> .
2455	3781	"	Disc			
1562j	3722	"	Regulat	ing Thumb	Nut	
419 <b>E</b>	5042	"	Screw S	tud		
13808	5042	"	Spring.			
8422	3781		Thread	Guide		
<b>1604</b>	5041	Bobbin	Winder,	Nos. 35d,	1620 <i>J</i> ,	27321,
		27328	, 27538,	41598, 416	00, 4182	25 and
		50356	D			
41716		Bobbin	Winder	(swinging a	automat	ic, left
				ete, Nos.		
				1186c		

#### **BOBBIN WINDER**

#### (SWINGING AUTOMATIC, LEFT HAND)

#### FOR 2073

#### FOR 69-16 AND 69-19 MACHINES

#### This Bobbin Winder is the same as No. 41716 with the following exceptions:

NO.	PLATE	NAME
27305	3781	Spindle, in place of 27849
27326	3781	Stop Latch, in place of 27328
41713	3780	Bobbin Winder, Nos. 35D, 1620J, 27305,
		27321, 27326, 41598, 41600, 41825 and
		50356p, in place of 41604
41714	···	Bobbin Winder (swinging automatic, left
		hand) complete, Nos. 161D, 41713, 60770
		and two 1186c

## PROTECTOR

#### NAME NO. PLATE 39489 7008 Arm with 39490..... " Clamping Screw..... 160c 7009 Blade 39490 -----Bracket with two each 426c and 448c.... 39491 7008 Adjusting Screw..... 426c 7009 66 " Screw..... 50351p 7009 Crank with 160c.... 39492 7009 " Bracket with 1120c and two 454c.. 39493 7009 " " Set Screw..... 454c 7009 52598 7009 " Hinge Stud..... " " " Set Screw..... 1120c 7009 Rod..... 39494 7008 15261 7009 " Collar with 237F..... 237f 7009 " " Set Screw.....

NO. PLATE	NAME
39495 7009	Rod Connection
176d 7009	" " Screw
1099г 7009	" Screw Stud
39496 7008	" Sleeve
448c 7009	" " Set Screw
39497 7009	" Spring
15261 7009	" " Collar with 237F
237г 7009	" " Set Screw
63753	Protector (front of needle) Nos. 1099F.
	39489, 39491 to 39494, 39496, 39497,
	52598 and two 15261
39498 ——	Protector (front of needle) complete, Nos.
	39495, 63753 and two each 176D and
	50351 р

## **STAND 25297**

NO. PLATE	NAME
126508 9090	Leg
51057r 20332	" Bolt with 1522E
1522 <sub>E</sub> 20332	" " Nut
126509 20332	""""Socket Washer
46707 9090	" Brace with wood screw 1 in. No. 16
126530 9090	" Cross Member, 15½ in. long
51057г 20332	" " " Bolt with 1522E
1522E_20332	" " " Nut
126509 20332	"""Socket
	Washer
12620 20332	Leg Cross Member Bolt Washer
126758 ——	Leg with Rail complete, Nos. 126530,
	126532, two 126508, three 12620 and
	four each 51057 R and 126509
126532 9090	Rail, 16 in. long
51057r 20332	" Bolt with 1522E
$1522 \ge 20332$	" " Nut
126509 20332	" " Socket Washer
46711 9090	Treadle Support
50297 r 20332	" " Bolt with 1522E
46712	" " 50297R with 12620
	and 46713
1522E 20332	Treadle Support Bolt Nut.
46713 8589	" " Packing
12620  20332	" " Washer
25297	Stand (steel work) complete, Nos. 46711
	and two each 46707, 46712 and 126758

## STARTING LEVER AND FOOT LIFTER PARTS

NO. PLATE	NAME
17876 5022	Treadle with 443c
17877 5000	Pitman Rod (lower)
17878 5000	" " " (upper)
17879 5000	" " Clamp with two 161D
161p 3724	" " Screw
17880 5000	Treadle Pitman complete, Nos. 17877 to
	17879
17881 5005	Treadle Shaft
443c 5042	" " Set Screw
17882 5005	" Spring
17883 5022	" Stand
17884	Treadle complete, Nos. 17876, 17881 to
	17883 and two wood screws 1 in. No. 10
17885	Treadle and Pitman complete, Nos. 17880
	and 17884

# STARTING LEVER ROCK SHAFT

### FOR 1600 SERIES MOTORS

6

NO.	PLATE	NAME
14224		Chain, length 10¼ in., with 56864
56864	5042	" Hook
7124	7242	Rock Shaft
27683	7242	" " Arm with two 356c
3560	8588	" " " Set Screw
16128	7242	" " Hanger with two wood screws
		1 in. No. 10
2770	7242	Rock Shaft Stop Dog with 356c
3560	8588	" " " Set Screw
63981		Starting Lever Rock Shaft complete, Nos.
		2770, 7124, 14224 and two each 16128
		and 27683

## STARTING LEVER ROCK SHAFT

### FOR 1800 SERIES MOTORS

NO.	PLATE	NAME
55433		Chain, length 10¼ in., with 56865
56865	8588	" Hook
55431		Rock Shaft
27683	7242	" " Arm with two 356c
3560	8588	" " Set Screw
21327	8589	" " Hanger with two wood screws
		1 in. No. 10

7

61

### 62 STARTING LEVER ROCK SHAFT

NO.	PLATE	NAME
32134		Rock Shaft Spring
2770	7242	" " Stop Dog with 356c,
3560	8588	" " " " Set Screw
55432		Starting Lever Rock Shaft complete, Nos.
		32134, 55431, 55433, wood screw 1 in.
		No. 12 F. H. and two each 2770, 21327
		and 27683

.

۰,

. .

# TABLE BELT GUIDE

NO. 39218 168e 17892	PLATE 5022 5021 5022	NAME Belt Guide with two 168E ""Set Screw	
17892 17893	5022 5022	Bracket with two 153E	
39219	• •	Pulley	
63973	3022	Shart (long) with 17896 and 6397	
		wick (braided cotton	
39220	5022	(snort) with 17896 and 6397	4
63974		" " Wick (braided cotton	ð
17896	5005	" " Plug	
153e	5021	" " Set Screw	Ī
39221		Table Belt Guide complete, Nos. 17892	
		39219, 39220, two each 17893, 3921	Ŕ
		and three wood screws 11/4 in. No. 12	

## **THREAD UNWINDER**

### FOR TWO SPOOLS

NO.	PLATE	NAME			
225395	7233	Spool Rest with 201018c			
225388	7233	" " Rod			
200383c	8584	" " " Set Screw			
201018c	8584	" " Set Screw			
202490	7233	" Stand with 200383c			
225391	7233	Thread Guide			
201696j	8584	" " Lock Nut			
225326	20332	" " Position Cup			
225324	7233	" " Rod with 208E and 225322			
208e	8584	" " " Screw			
225322	20332	" " Washer			
225396	7233	Thread Unwinder complete, Nos. 201696J,			
		202490, 225324, 225326, 225388, 225395,			
		two 225391 and three wood screws 1/8			
		in. No. 12			
27739	7234	Thread Cone (wood) for large cones			
225390	7234	" " Holder, for inverted cones			
N	Note: Nos. 27739 and 225390 are used with,				
		ut not included in 225396			

## **OBSOLETE PARTS**

NO.	PLATE	NAME
18460	5027	Arch Clamp Foot (left) with 17959, for
		18462
18461	5027	Arch Clamp Foot (right) with 17959, for
		18462
18480	3739	Arch Clamp Foot Spring (heavy) for 69-14
		and 69-16 Machines
18462		Arch Clamp complete for 69-14 Machine,
		Nos. 1654c, 18367, 18433 to 18435,
		18438, 18460, 18461, 18463, 39302, two
		each 181D, 1175D, 14079 and five 217J
*18351		Arm with 4449, 17844 and two 164E, for
		69-5 Machine
*18439		Arm with 4449, 17844 and two 164E, for
		all machines except 69-8
*18457		Arm with 4449, 17844 and two 164E, for
		69-8 Machine
2002	3722	Arm Dowel Pin
	3724	" Shaft Bushing (back) Adjusting Screw
23373	3741	Belt Cover
17940	5019	" Shifter
17705	5019	10f 17047 and 17048
39201		" " Clamp for 55284 and 55285.
39223	5008	•
1174p		perew for 17705 and 17940
1255p		" " " 39201 Bobbin Winder Bracket for 18352 and
41715	5023	55269, for $41714$ and $41716$
17991	5019	Clamp Arm (lower) with two 17992, for
17991	5015	18490
17993	5019	Clamp Arm (upper) for 18490
	3724	Crank Connecting Rod Cap Screw for 4292
*18352		Cylinder for 69-5 to 69-15, 69-17, 69-18
		and 69-22 Machines.
*55269		Cylinder for 69-16 and 69-19 Machines
18378	5024	" End Cover with 7569
7569	5005	" " " Hinge Pin for 18378.
18353	5006	Feed Across Connection with 18354 and
		two 175E
*18354		Feed Across Connection Cap for 18353
175e	5021	"""Screwfor
		18353
18355	5008	Feed Across Knuckle Joint.
17739	5008	" " Regulator Adjusting Stud
		Sleeve

63

, F

## OBSOLETE PARTS

<b>N</b> O.	PLATE	NAME							
18361	5007	Feed Across Shaft Crank (back) Ball Stud							
		for 69-5 to 69-7, 69-10 and 69-13 to 69-18							
		Machines							
18422	5009	Feed Across Shaft Crank (back) Ball Stud							
		for 69-8, 69-9 and 69-11 Machines							
18456	5016	Feed Across Shaft Crank (back) Ball Stud							
		for 69-12 Machine							
1652r	5021	Feed Across Regulating Adjusting Stud							
10042		Thumb Nut							
17796	5005	Feed Cam Driving Worm with 453c, for							
11100	0000	69-5, 69-6 and 69-8 to 69-11 Machines							
2117	3722	Feed Cam Driving Worm Pin							
	5007	" " " Position Screw.							
	5007	" " " Set Screw for							
4000	5007	17796							
17700	5004								
17798	5024	Feed Cam Shaft							
18416	5004								
18417	5004	Dracket							
17799	5024	***********							
1177		Screw (Dack)							
	3724								
17975	5013								
18463	5025	10102							
18389	5015	Knife (needle thread) for 55296							
17808	5015	(Shuttle tilleau) for 00290							
12010	-	Dar Driving Lever minge Screw							
18375	5006	" Cam Lever Bracket for 1197							
	3724	Hinge Screw							
5944	5015	Side Bleady I m							
*55296		11010er 17625 with 11960, 17606,							
		17829 and 18389, for 55306							
17833	5001	Needle Bar Thread Nipper Driving Lever							
4-000		Spring							
17836	3718	Needle Bar Thread Nipper Lever Spring							
		for 337							
337 <b>j</b>	3718	Needle Bar Thread Nipper Lever Spring							
		Screw							
17847	5024	Pulley (loose) $2\frac{1}{2}$ in. diam							
17941	5003	" " 21/ <sub>8</sub> in. diam., for 17955							
17849	5024	" (tight) 21/2 in. diam., with 2269							
18377	5025	Shuttle Race Ring							
18412	5026	" " " for 18414							
18414	5026	Shuttle Race (flexible) complete for 18378,							
	Nos. 662p, 2523, 18411, 18412, 21623								
		and two each 1289p and 18413							

SOLETE PARTS
JOURIE LANIS

•

sit .

٠

i.

4

NO.	PLATE	NAME
<b>120</b> 3c	3724	Starting Lever Hinge Screw
196f	3718	" " Treadle Extension Set
		Screw for 17943
17943	3741	Starting Lever Treadle with 196F and 443c, for 17945
17944	3741	Starting Lever Treadle Extension for 17945
17945		Starting Lever Treadle complete for
		17891, Nos. 17881 to 17883, 17943, 17944 and two wood screws 1 in. No. 10
17891	<u> </u>	Starting Lever Treadle and Pitman com- plete, Nos. 17880 and 17945
39202	8585	Stop Cam Interlocking Rod Case
55387	8583	""""""""""""""""""""""""""""""""""""""
*55284		" " " " 18440
		with 1318p, 17855, 17863, 17864, 39222, 39223 and two 1255p, for 18442 and 18458
18492	5028	Stop Cam Interlocking Rod Case 55387 with 18443 and two 1933, for 55285,
18440	5003	Stop Cam Interlocking Rod Case with 18443 and two 193J, for 18442, 18458 and 55284
18441	5003	Stop Cam Interlocking Rod Case Bracket for 18442.
39288	5003	Stop Cam Interlocking Rod Case Bracket for 18458
18442		<ul> <li>Stop Cam Interlocking Rod Case Bracket complete for all machines except 69-8, Nos. 1182E, 1196C, 1204E, 1254C, 1262C, 1508E, 1662C, 17853, 17859 to 17862, 17872, 17873, 18441, 55284 and two 898D</li> </ul>
18458		<ul> <li>Stop Cam Interlocking Rod Case Bracket</li> <li>complete for 69-8 Machine, Nos. 1182E,</li> <li>1196c, 1204E, 1254c, 1262c, 1508E, 1662c</li> <li>17853, 17859 to 17862, 17872, 17873,</li> <li>39288, 55284 and two 898D</li> </ul>
18380	5019	Stop Cam Interlocking Rod Case Exten- sion for 1255
1255d	5021	Stop Cam Interlocking Rod Case Exten- sion Screw for 18380
17860	3721	Stop Cam Interlocking Rod Case Spring for 18442 and 18458
430c	3759	Stop Cam Interlocking Rod Case Spring Adjusting Screw for 39344
17748	3722	Thread Eyelet (top of arm)
18202 - 5		· .

٠

64

65

۲. ۲

 
 NO.
 PLATE
 NAME

 18382
 —
 Throat Plate with 17924 and two 1208p, for round bottom buttons, for 55306...

 55306
 —
 Throat Plate 18382 with 1698c, 17828, 50018r and 55296, for all machines except 69-11.....

 17924
 5020
 Throat Plate Needle Hole Bushing (small needle hole) for 18382.....

Genuine Singer Needles and their Containers are marked with the Company's Trade Mark "SIMANCO," 1

Needles in Containers marked "For Singer Machines" are not Singer made needles.

## NUMERICAL LIST OF PARTS

#### FOR

## **MACHINES**

## Nos. 69-5 to 69-19

and 69-22

## NUMERICAL LIST OF PARTS

•

•

r

-

.

BUNKAPUN

NO.	PLATE	NAME				
35р	3724	Bobbin Winder Stop Latch Hinge Screw				
	for 41604 and 41713					
76c	8584	Thread Take-up Lever Hinge Screw for 56756				
79c	5021	Thread Take-up Lever Hinge Screw for 55283				
90d	3738	Clamp Arm (lower) Hinge Screw for 18452				
90d	3738	Clamp Arm (upper) Hinge Screw for 18452.				
93f	5009	Hand Stop Lever Connection Screw for 69-8 Machine				
112d	3702	Shuttle Tension Spring Screw for 44001				
129e	3761	Bobbin Winder Bracket Screw for 41714 and 41716				
129e	3761	Clamp Arm Bracket Adjusting Screw for 39336.				
134 р	5005	Cylinder Base Plate Screw for 18424				
153e	5021	Table Belt Guide Pulley Shaft Set Screw for 17892				
155c	3718	Bobbin Winder Pulley Set Screw for 41600.				
155c	3718	Needle Bar Connecting Stud Set Screw for 21629				
$158 \mathbf{E}$	3724	Crank Connecting Rod Cap Screw for 4292, obsolete				
160e	5008	Feed Across Shaft Crank (back) Clamp- ing Screw for 18360 and 18421				
160e	5008	Feed Across Shaft Crank (front) Clamp- ing Screw for 18362				
160d	5008	Feed Regulator Bracket Cap Screw for 18369 and 18469				
160c	7009	Protector Arm Clamping Screw for 39492				
161D	3724	Bobbin Winder Tension Bracket Screw				
		for 41714 and 41716				
161d	3724	Treadle Pitman Rod Clamp Screw for 17879				
164 <b>J</b>	3724	Face Plate Screw				
164E	3724	Presser Bar Lifting Lever Bracket Screw				
		for 18351, 18439, 18457, 55405 and 55406				
168E	<b>5021</b>	Table Belt Guide Set Screw for 39218				
171D	5018	Shuttle Race Screw for all machines				
		except 69-16 and 69-19.				

67

į

1

. 7

#### NUMERICAL LIST OF PARTS

19.262.825.2<sup>5</sup>1

. 68

-

, -

.

1

.

.

**'**1

1

Ę

٠

¢

. .

NO.	PLATE	NAME
$175 \mathbf{E}$	5021	Feed Across Connection Cap Screw for
		18353, obsolete
176 р	7009	Protector Rod Connection Screw for
3.	-	39498
. 181 d	3738.	Arch Clamp Frame Screw for 18436,
		18453, 18462, 55386, 55394 and 55414
. 181 <sub>J</sub>	3738.	Button Spacing Gauge Plate Screw for 124952.
. 181 d	3738	Clamp Arm (lower) Bracket Screw for
1		18452
. 184E	5021	Belt Cover Bracket Screw Stud for 39290
т 190л	3710	Arch Clamp Foot Lifter Screw for 69-8,
		69-9, 69-11, 69-14, 69-16 and 69-22
:	1.5	Machines
. 190л.	3710	Arch Clamp Foot Plate Screw for 55386,
		55394 and 55414
190j	3710	Arm Side Cover Screw
· 190j -		Button Clamp Lifter Screw for 69-5,
		69-6, 69-15, 69-17 and 69-18 Machines
190л	3710	Clamp Arm Lifter Screw for 69-7, 69-12, 69-13 and 69-19 Machines
190л	3710	Clamp Arm (upper) Lifter Screw for 69-10 Machine
190л	3710	Knife Bar Connection Screw
1905 1905	3710	" " Driving Lever Lock Stud
1903	3/10	Spring Screw for 39297
190л	3710	Needle Bar Thread Nipper Rod Support
		Screw
190j	3710	Tripping Point Screw for 17766, 18395 to 18399, 18401 to 18406, 55308, 55309 and 55395
193 <b>J</b>	5015	Stop Cam Interlocking Rod Case Wear-
1000	0010	ing Block Screw for 18440, 18492 and 55389.
· 196 <b>f</b>	3718	Needle Bar Thread Nipper Rod Arm Set Screw for 17839
196F	3718	Presser Bar Collar Set Screw for 17841
196F	3718	Starting Lever Treadle Extension Set
		Screw for 17943, obsolete
198d	5021	Shuttle Race Screw for 69-16 and 69-19 Machines
200ғ	5008	Feed Across Shaft Collar Set Screw for 18359
200c	5008	Feed Across Shaft Crank (back) Ball
		Stud Set Screw for 18360 and 18421
208e	8584	Thread Unwinder Thread Guide Rod Screw for 225324

	NUMERICAL	LIST	$\mathbf{OF}$	PARTS	
P	LATE		NAMI	8	

69

٠

NO.	PLATE	NAME
2171	3731	Arch Clamp Foot Plate Screw for 18436,
2113	0101	18449, 18453 and 18462
217ј	3731	Arch Clamp Foot Spring Screw for 18436, 18449 and 18462
217ј	3731	Arch Clamp Foot Spring Screw (lower) for 18453
217ј	3731	Belt Cover Screw
217J	3731	Button Spacing Gauge Screw for 124952
217s	3731	Cylinder End Cover Spring Screw
217J	3731	Knife Bar Cap Screw
219ĸ	5030	Arch Clamp Foot Screw for 55384, 55385,
213K	0000	55391, 55393, 55411 and 55413
220j	3729	Clamp Leveling Thumb Screw Stop Bracket Screw for 17953
220j	3729	Clamp Stretching Ring Spring Adjusting Screw for 17953
226e	8584	Oscillating Shaft Crank Slide Block Cap Screw for 15171
$229_{\rm J}$	5017	Button Clamp Spring Screw for 63928 and 63929
233ј	3722	Face Plate Thread Guard Screw for 17725
233j	3722	Thread Take-up Spring Regulator Plate Adjusting Screw for 17725
236ј	3705	Button Clamp Spring Screw for 17898 and 17904
237F	3724	Needle Set Screw for 17831
237f	5017	Oscillating Shaft Crank Set Screw for 18387
237f	7009	Protector Rod Collar Set Screw for 15261
237г	7009	" " Spring Collar Set Screw
		for 15261
335j	3759	Needle Bar Thread Nipper Driving Lever Extension Screw for 39350
337ј	3718	Needle Bar Thread Nipper Lever Spring Screw, obsolete
337j	3718	Thread Wiper Body Wire Screw
356c	8588	Starting Lever Rock Shaft Arm Set
-	-	Screw for 27683
356c	8588	Starting Lever Rock Shaft Stop Dog Set Screw for 2770
375c	3724	Crank Connecting Rod Hinge Screw
377c	3718	Needle Bar Connecting Link Hinge Screw
398E	3702	Shuttle Main Spring Screw for 39295
419E	5042	Bobbin Winder Tension Screw Stud for
		60770

NO.	PLATE	NAME
426c	7009	Protector Bracket Adjusting Screw for 39491
430c	3759	Stop Cam Interlocking Rod Case Spring Adjusting Screw for 39344, obsolete
435c	3724	Arm Shaft Bushing (back) Adjusting Screw, obsolete
443c	5042	Treadle Shaft Set Screw for 17876 and 17943.
446c	3724	Thread Take-up Cam Set Screw for 18392 and 39204
448c	7009	Protector Rod Sleeve Set Screw for 39491
448c	3722	Tension Screw Stud Set Screw for 17725
453c	5005	Cylinder Base Plate Hinge Connection
2000	0000	Hinge Pin Set Screw for 18419
453c	5007	Feed Cam Driving Worm Set Screw for
1000	0001	17796, obsolete
453c	5007	Feed Cam Driving Worm Wheel Set
403C	0007	
150		Screw for 17797, 17997 and 39212
453c	5007	Presser Bar Guide Bracket Set Screw for
		17842
454c	7009	Protector Crank Bracket Set Screw for
		39493
457c	3702	Shuttle Driver Set Screw for 39487
460c	5021	Guide Set Screw for 39205
462c	5017	Shuttle Driver Set Screw for 2441
466н	3702	" Tension Regulating Screw for
		44001
578ĸ	3729	Clamp Stretching Ring Spring Screw for 17953
591f	5017	Shuttle Tension Regulating Screw for 15277
$592 \mathrm{E}$	5017	Shuttle Bobbin Case Latch Stop Screw
		for 15277
600c	3722	Tension Screw Stud for 17725
641c	5021	Thread Wiper Body Support Set Screw
662D	5021	
	••	Shuttle Race Cap Screw for 18414 and 18430
670 E	5021	Knife Cam Lever Bracket Screw
690р	3748	Feed Across Regulator Hinge Stud Clamping Screw for 18369 and 18469.
691ғ	5015	Throat Plate Screw
810р	3759	Feed Regulator Post Guide Cap Screw for 18486
880e	3724	Arm Screw
898d	3721	Stop Cam Interlocking Rod Case Socket
		Joint Cap Screw for 18442, 18458,
		55304 and 55305
		00001 with 00000

## NUMERICAL LIST OF PARTS

71

• .

-

.

. • 4

.

4

NO.	PLATE	NAME
934j	5007	Feed Plate Carrier Bar Plate Screw for 18365, 18438, 18448, 18451 and 18486
957 ĸ	3738	Clamp Spreader Lever Cap Screw for 18452
1019c	5009	Hand Stop Lever Rod Collar Set Screw for 21678
1035c	5017	Oscillating Shaft Crank Slide Block Screw Stud for 15171
1057e	8584	Feed Across Connection Cap (lower) Screw for 55376
1057e	8584	Feed Across Connection Cap (upper) Screw for 55376
1099f	7009	Protector Rod Screw Stud for 63753
1120c	7009	" Crank Hinge Stud Set Screw for 39493
1174d	3724	Belt Shifter Screw for 17705 and 17940, obsolete
1175d	3704	Arch Clamp Foot Spring Connection Hinge Screw for 18436, 18449 and 18462
1175 <b>J</b>	3704	Arch Clamp Foot Spring Screw (upper) for 18453
1175j	3704	Button Clamp Hinge Screw for 17898, 17904, 63928 and 63929
$1175 \mathbf{E}$	3704	Clamp Hinge Screw for 17912
<b>1176</b> J	3704	Button Clamp Arm Hinge Plate Screw for 69-5, 69-6, 69-15, 69-17 and 69-18 Machines
1177 р	3710	Arch Clamp Frame Screw for 18449
1177 в	3710	Button Clamp Pressure Spring Bracket Screw for 69-5, 69-6, 69-15, 69-17 and 69-18 Machines
1177 в	3710	Clamp Pressure Spring Bracket Screw for 18452
1177 р	3710	Feed Cam Shaft Bracket Screw (back) obsolete
1177E	3710	Feed Regulator Bracket Screw
1177 р	3710	Knife Cam Lever Hinge Screw Bushing Clamping Screw for 18470
1178j	3710	Button Clamp Pressure Spring Screw for 69-5, 69-6, 69-15, 69-17 and 69-18 Machines
1178р	3761	Clamp Arm Screw for 39336
1178р	3710	" Pressure Spring Screw for 18452
1180 <i>j</i>	3705	Button Clamp Spreader Lever Locking Thumb Screw for 17898, 17904, 63928 and 63929

70

-

.

.

.

ŗ

4

•

NO.	PLATE	NAME
1181 <b>J</b>	3705	Button Clamp Spreader Spring Screw
		for 17898, 17904, 63928 and 63929
1182j	3705	Button Clamp Spreader Screw for 17898,
		17904, 63928 and 63929
1182E	3705	Clamp Spreader Spring Screw for 17912.
1182E	3705	Trip Lever Spring Screw for 18442,
		18458, 55304 and 55305
<b>118</b> 3j	3705	Button Clamp Stop Screw for 17898,
	0100	17904, 63928 and 63929
1186c	3781	Bobbin Winder Base Screw for 41714
	0.01	and 41716
1186p	5021	Stop Cam Interlocking Rod Case Spring
11000	0051	Bracket Screw for 18493 and 18494
1100 -	F000	
1190c	5009	Feed Regulator Stop Screw
1191р	5009	I humb Screw
1192c	3724	Call Get Screw 101 17700, 10555 10
		18399, 18401 to 18406, 55308, 55309
		and 55395
1193 р	3724	Feed Cam Shaft Bracket Screw (front)
		obsolete
1194 р	5007	Feed Plate Carrier Bar Pivot Block
		Screw
1195e	5013	Feed Plate Screw Stud for 18365, 18438,
		18448 and 18486
1196c	3721	Needle Bar Thread Nipper Driving Lever
		Hinge Screw.
1196c	3721	Trip Lever Hinge Screw for 18442, 18458,
		55304 and 55305
1197р	3724	Knife Cam Lever Hinge Screw, obsolete.
1198c	5015	" Screw for 55296, 55323 and 55398
1200p	3718	Needle Bar Thread Nipper Lever Hinge
14000	0,10	Screw
1001	-001	
1201c	5021	Knife Bar Driving Lever Hinge Screw,
		obsolete
1201c	5021	Presser Bar Lifting Lever Hinge Screw
1202 r	3724	Pulley (loose) Cap Screw for 17955
1203c	3724	Starting Lever Hinge Screw, obsolete
1204E	3721	Stop Cam Interlocking Rod Case Hinge
		Screw for 18442, 18458, 55304 and
		55305
1206c	3721	Stop Cam Screw for 17955
1207 р	3710	Thread Wiper Body Hinge Screw
1208р	5020	Button Clamp Spring Screw for 17931
	0010	and 17936
1208d	5020	Clamp Hook Stop Screw for 17912
1208D	5020 5020	" Spring Screw for 17912
14000	+NUZU	DUTING OCTEW TOP 17912

# NUMERICAL LIST OF PARTS 73

•

NO.	PLATE	NAME
1208d	5020	Throat Plate Needle Hole Bushing Screw
		for 18382, 55327, 55328, 55332, 55335 and 55403
1219d	3709	Clamp Spreader Stud for 17912
1220 E	3706	Button Clamp Screw Stud for 17926 and 17933
1221c	5007	Feed Plate Carrier Bar Block Screw for 18365, 18438, 18448, 18451 and 18486
1229ғ	5021	Arch Clamp Foot Spring Adjusting Screw for 55386, 55394 and 55414
1254c	5021	Stop Cam Interlocking Rod Case Stop Stud Screw Bushing for 18442, 18458, 55304 and 55305
1255 р	5021	Belt Shifter Screw for 39201, obsolete
1255d	5021	" " Clamp Screw for 55284 and 55418
1255 d	5021	Knife Cam Lever Slide Screw for 39460.
1255d	5021	Stop Cam Interlocking Rod Case Ex-
		tension Screw for 18380, obsolete
1262c	5021	Starting Lever Hinge Screw for 18442, 18458, 55304 and 55305
1263d	3729	Clamp Leveling Thumb Screw for 17953
1264 d	3729	" Stretching Ring Hinge Screw for 17953
1289d	5018	Shuttle Race Ring Spring Screw for 18414, 18430 and 55401
1299c	5007	Feed Cam Driving Worm Position Screw, obsolete
1300р	3761	Clamp Arm Bracket Hinge Block Screw for 39336
1300 р	3748	Cylinder Block Screw
1318d	3748	Stop Cam Interlocking Rod Stop Screw for 55284 and 55285
1329ј	5009	Needle Bar Thread Nipper Lever Spring Screw
1343e	5021	Stop Cam Interlocking Rod Case Bracket Screw.
1382f	5016	Knife Bar Driving Lever Hinge Screw
1420e	5016	" " " Lock Stud Stop
		Screw for 39297
1441c	5021	Feed Cam Driving Worm Set Screw for 18415, 39211 and 39231
1442c	5021	Feed Cam Driving Worm Position Screw for 18415, 39211 and 39231
1508e	5021	Stop Cam Interlocking Rod Case Stop Stud Screw Bushing Lock Nut for 18442, 18458, 55304 and 55305

1 B

ڊر. ۲

.

4

÷

4

c

÷

÷.,

. 5 .

NO.	PLATE	NAME
1513j	3724	Oscillating Rock Shaft Hinge Pin Nut for 55278 and 56812
$1518 \mathbf{E}$	3718	Crank Connecting Rod Hinge Screw Nut
1518e	3718	Needle Bar Connecting Link Hinge Screw Nut
$1519 \mathrm{E}$	5017	Oscillating Shaft Crank Slide Block Screw Stud Nut for 18387
1520e	3724	Arm Shaft Bushing (back) Adjusting Screw Nut
1520e	3759	Stop Cam Interlocking Rod Case Spring Adjusting Screw Nut for 39344
1522 E	20332	Leg Bolt Nut for 51057
1522e	20332	" Cross Member Bolt Nut for 51057
1522e	20332	Rail Bolt Nut for 51057
1522e	20332	Treadle Support Bolt Nut for 50297
1547 <b>j</b>	5021	Arch Clamp Foot Spring Adjusting Screw Lock Nut for 55386, 55394 and 55414
1560c	3722	Tension Regulating Thumb Nut for 17725
1562j	3722	BobbinWinderTensionRegulatingThumb - Nut for 60770
$1565 \mathrm{d}$	5009	Hand Stop Lever Head for 69-8 Machine
1620 <b>j</b>	5042	Bobbin Winder Frame Hinge Screw Nut for 41604 and 41713
1651e	5021	Needle Bar Thread Nipper Rod Adjust- ing Stud Lock Nut
1652р	5021	Feed Across Regulator Adjusting Stud Thumb Nut, obsolete
1653c	3724	Feed Cam Shaft Nut
1654c	3761	Clamp Arm Bracket Hinge Screw Nut for 39336
1654c	5013	Feed Plate Nut for 18436, 18449, 18453, 18462, 18490, 18491, 55386, 55394, 55414 and for 69-5, 69-6, 69-10, 69-12, 69-15 and 69-17 to 69-19 Machines
1654c	5013	Knife Cam Lever Roller and Screw Stud Nut for 1980
1655c	5021	Feed Regulator Roller and Screw Stud Nut for 1953
1656d	3706	Button Clamp Thumb Nut for 17932 and 17937
1657 р	3709	Clamp Spreader Stud Thumb Nut for 17912
1662c	5021	Starting Lever Hinge Screw Nut for 18442, 18458, 55304 and 55305
1676c	5008	Feed Across Regulator Ball Screw Stud Nut

### NUMERICAL LIST OF PARTS 75

•

NO.	PLATE	NAME
1681c	5016	Knife Bar Driving Lever Hinge Screw Nut
1698c	5021	Knife Holder Pinion Stud Bracket Screw Nut for 55306, 55329, 55330, 55333, 55336 and 55404
1819	8584	Thread Take-up Lever Roller and Stud for 3072
1822	5021	Thread Take-up Lever Roller and Stud for 18393
1952	5008	Feed Across Regulator Roller and Stud for 18356
1953	5021	Feed Regulator Roller and Screw Stud with 1655c and 14017, for 17742, 18487, 39312 and 39361
1980	3759	Knife Cam Lever Roller and Screw Stud with 1654c, for 39330
2002	3722	Arm Dowel Pin, obsolete
2022	3722	Pulley (tight) Pin
2049	5017	Oscillating Shaft Crank Pin
2049	5017	Shuttle Driver Pin
2058	5002	Presser Bar
2073	3702	Shuttle Bobbin for 39296
*2075		" Cover for 44001
2076	3702	" " Hinge Pin for 39296
2078	3702	" Delivery Eye Thread Guard for
	••••	44001
2080	3702	Shuttle Delivery Eye Thread Guard Rivet for 44001
2082	3702	Shuttle Main Spring for 39295
2084	3702	" " " Steady Pin for 39295
2086	3702	" Tension Spring for 44001
2090	3702	" " Plate for 44001
2102	3722	Tension Disc for 17725
2103	3722	" Spring for 17725
2105	3722	" Thread Guard for 63736
2107	3722	Face Plate Thread Guard for 17725
2117	3722	Feed Cam Driving Worm Pin, obsolete
2124	3722	Thread Take-up Spring for 17725
2127	3722	" " Regulator Plate
		for 17725
2211	3702	Shuttle Bobbin Retaining Spring for 39295
2212	3702	Shuttle Bobbin Retaining Spring Rivet for 39295
2269	3722	Pulley (loose) Bushing Position Pin for 17849 and 17942

, F

74

)

~

.

÷

ł

ŕł

1

J

NO.	PLATE	NAME
2441	5017	Shuttle Driver 2542 with two 462c, for
		all Machines except 69-16 and 69-19
2455	3781	Bobbin Winder Tension Disc for 60770
2523	5017	Shuttle Bobbin Case Position Finger
		Rivet for 15277
2523	5018	Shuttle Race Cap Steady Pin for 18414
		and 18430
*2542		Shuttle Driver for 2441
2770	7242	Starting Lever Rock Shaft Stop Dog
		with 356c, for 55432 and 63981
2973	5017	Shuttle Bobbin Case Latch Lever for
		•15141
2974	5017	Shuttle Bobbin Case Latch Lever Fulcrum
		Pin for 15141
2975	5017	Shuttle Bobbin Case Latch Spring for
		15277
2996	5017	Shuttle Bobbin for 21561
3012	3722	Feed Cam Driving Worm Wheel Pin
3012	3722	Stop Cam Pin
3012	3722	Thread Take-up Cam Pin
3052	8585	Oscillating Rock Shaft Hinge Pin for
		56812.
3072	5028	Thread Take-up Lever with 1819, for
		56756
4292	5002	Crank Connecting Rod
4389	5042	Arm Dowel Pin
4448	3722	" Oil Tube, for intermediate bearing.
*4449		" Shaft Bushing (front) for 18351,
		18439, 18457, 55405 and 55406
4604	5008	Cylinder End Cover Bracket Rivet for
1001	0000	18427
4794	=000	
4784	5009	Oscillating Rock Shaft Oil Pad for 6022.
5944	5015	Knife Cam Lever Slide Steady Pin,
*6000	5001	Oscillating Deck Shoft with 4781 for
*6022	5001	Oscillating Rock Shaft with 4784, for
6000	5000	16806 and 55278
6023	5028	Oscillating Shaft for 69-16 and 69-19
6400	5001	Machines
6489	5001	Oscillating Rock Shaft Hinge Pin for
7071	5008	55278 Button Spacing Gauge Screw Washer for
7071	0008	
7071	5009	124952 Knife Bar Connection Screw Washer
7071	5008 7949	
7124	$\begin{array}{c} 7242 \\ 5015 \end{array}$	Starting Lever Rock Shaft for 63981
$7298 \\ 7401$		Knife Holder Pinion Dowel Pin for 17825
/401	3738	Clamp Arm (lower) Bracket Steady Pin for 18452

-

77

ç

•

NO.	PLATE	
7569	5005	Cylinder End Cover Hinge Pin for 18378, obsolete
8422	3781	Bobbin Winder Tension Thread Guide for 60770
8589	3722	Feed Regulator Bracket Dowel Pin
8589	3722	Knife Cam Lever Bracket Dowel Pin
9311	3747	Button Clamp Spring Steady Pin for 18464, 18465, 39238 and 39239
9330	3740	Clamp Arm Pin for 18490
9525	8588	Button Spacing Gauge Plate Screw Washer for 124952
9780	3781	Bobbin Winder Tension Bracket Position Stud for 60770
10875	5023	Wrench for 1518 and 1520 (Attachments and Accessories)
11831	5023	Screw Driver, large (Attachments and Accessories)
12424	5017	Oscillating Shaft Crank Slide Block Cap Screw Washer for 15171
12620	20332	Leg Cross Member Bolt Washer for 126758
12620	20332	Rail Bolt Washer for 126758
12620	20332	Treadle Support Bolt Washer for 46712
14008	3737	Clamp Arm (upper) Bracket Hinge Pin for 18452
14017	5015	Feed Regulator Roller and Screw Stud Nut Washer for 1953
14079	3731	Arch Clamp Frame Dowel Pin for 18436, 18449, 18453, 18462, 55386, 55394 and 55414
14224		Starting Lever Rock Shaft Chain, length 101/4 in., with 56864, for 63981
15027	5017	Shuttle Bobbin Case Position Finger for 15277
15072	5009	Bobbin Winder Bobbin Position Pin for 27538
15140	5017	Shuttle Bobbin Case Latch for 15141
15141		" " Hinge for 15277, Nos. 2973, 2974 and 15140
15170	5017	Oscillating Shaft Crank Slide Block for 15171
15171	5017	Oscillating Shaft Crank Slide Block com- plete for 18387, Nos. 226E, 1035c, 12424 and 15170
15261	7009	Protector Rod Collar with 237F, for 63753
15261	7009	" " Spring Collar with 237F, for 63753

.

: •

~

Ń

۰.

....

.

NO.	PLATE	NAME
15277	5017	Shuttle Bobbin Case complete for 21561,
		Nos. 591F, 592E, 2523, 2975, 15027,
		15141, 15278 and 62739
15278	5017	Shuttle Tension Spring for 15277
16128	7242	Starting Lever Rock Shaft Hanger with
		two wood screws 1 in. No. 10, for 63981
16532	3722	Stop Cam Interlocking Rod Case Bracket
		Dowel Pin
16806		Oscillating Rock Shaft 6022 with 56812,
		for 69-19 Machine
17702	5000	Arm Shaft
17703	5001	"" " Bushing (back)
17705	5019	Belt Shifter for 17847 and 17849, obsolete
17706	3704	Button Clamp (left) with 17723, for 17898
17707	3704	Button Clamp (right) with 17723, for
		17898
17708	3710	Button Clamp Lifter with 17866, for
		69-5, 69-6, 69-15, 69-17 and 69-18
		Machines
17710	3704	Button Clamp Arm Hinge Plate for 69-5,
		69-6, 69-15, 69-17 and 69-18 Machines
17711	3704	Button Clamp Arm Hook for 17901
17712	3710	" " Pressure Spring for 17898,
		17904, 17932 and 17937
17712	3710	Clamp Pressure Spring for 17912 and
		17953
17713	3710	Button Clamp Pressure Spring Bracket
		for 69-5, 69-6, 69-15, 69-17 and 69-18
		Machines
17713	3710	Clamp Pressure Spring Bracket for 18452
17714	3704	Button Clamp Pressure Spring Guide
		Block for 17901, 17927 and 63927
17714	3704	Clamp Pressure Spring Guide Block for
		17908 and 17947
17716	3705	Button Clamp Spreader for 17898 and
		17904
17717	3705	Button Clamp Spreader Lever for 17898,
4 2 2 4 0	0705	17904, 63928 and 63929 Button Clamp Spreader Lever Locking
17718	3705	Thumb Screw Washer for 17898, 17904,
		63928 and 63929
17718	3705	Clamp Spreader Stud Thumb Nut
		Washer for 17912
17719	3705	Button Clamp Spreader Spring for 17898,
		17904, 63928 and 63929

### NUMERICAL LIST OF PARTS

•

NO.	PLATE	NAME
17720	3705	Button Clamp Spreader Steady Pin for 17722, 17903, 18466 and 39248
17721	3705	Button Clamp Spring, for flat buttons, for 17898
17722	3705	Button Clamp Stop with two 17720, for 17898
17723	3704	Button Clamp Stud for 17706, 17707, 17899, 17900, 18464, 18465, 39238 and 39239
17724	5001	Face Plate for 63736
17725		Face Plate complete, Nos. 448c, 600c, 1560c, 2103, 2107, 2124, 2127, 63736 and two each 233j and 2102
*17732		Feed Regulator Bracket Cap for 18369
17738	5008	" Across Regulator Ball Screw Stud Nut Washer
17739	5008	Feed Across Regulator Adjusting Stud Sleeve, obsolete
17741	5008	Belt Cover Bracket Stud for 39290
17742	5006	Feed Regulator with 1953, for 69-5 to
11112	0000	69-13 and 69-17 to 69-19 Machines
17743	5009	Feed Regulator Post for 18365, 18438, 18448 and 18451
17744	5009	Feed Regulator Hinge Stud
17745	5009	" " Swivel for all machines
		except 69-15 and 69-22
17748	3722	Thread Eyelet (top of arm) obsolete
17766		Feed Cam with two each 1192c, 17874 and four 190 <i>j</i> , for 69-19 Machine
17796	5005	Feed Cam Driving Worm with 453c, for 69-5, 69-6 and 69-8 to 69-11 Machines, obsolete
17797	5004	Feed Cam Driving Worm Wheel with 453c, for 69-5, 69-6, 69-8 to 69-11, 69-13, 69-14, 69-16 and 69-22 Machines
17798	5024	Feed Cam Shaft, obsolete
17799	5024	" " " Bracket, obsolete
17800	5013	" Plate (thin) for flat buttons, for 69-5, 69-6, 69-17 and 69-18 Machines
17805	5007	Feed Plate Carrier Bar Pivot Block
17806	5013	" " Position Stud for 18365,
		18438, 18448 and 18486
17806	5013	Face Plate Rivet for 18452
17808		
17822		
		18426

79

۰.

-

NO.	PLATE	NAME
17825	5015	Holder with 17826, 17830 and two 7298,
		for 55296, 55323 and 55398
17826	5015	Knife Holder Pinion for 17825
17827	5015	""" Stud for 17828
17828	5015	" " " Bracket with
		17827, for 55306, 55329, 55330, 55333, 55336 and 55404
17829	5015	Knife Thread Holder for 55296, 55323 and 55398
17830	5015	Knife Thread Holder Position Pin for 17825
17831	5002	Needle Bar with 237F
17833	5001	" " Thread Nipper Driving Lever
		Spring, obsolete.
17834	3718	Needle Bar Thread Nipper Lever with 17835
17835	3718	Needle Bar Thread Nipper Lever Bush-
		ing for 17834
17836	3718	Needle Bar Thread Nipper Lever Spring
		for 337, obsolete
17837	5019	Needle Bar Thread Nipper Rod.
17838	3718	Adjust-
17000	0710	ing Stud.
17839	3718	Needle Bar Thread Nipper Rod Arm with 196F
17840	5001	Needle Bar Thread Nipper Rod Support
17841	3718	Presser Bar Collar with two 196F
17842	3718	" " Guide Bracket with 453c
17843	5006	" " Lifting Lever
17844	5006	" " " Bracket for
		18351, 18439, 18457, 55405 and 55406.
17845	5019	Presser Bar Lifting Lever Rod
17846		"""""Chain
17847	5024	Pulley (loose) 2½ in. diam., obsolete
17848	5003	" " Bushing for 17955
17849	5024	" (tight) $2\frac{1}{2}$ in. diam., with 2269,
-	*000	obsolete
17853	5003	Starting Lever for 18442, 18458, 55304 and 55305
17854	3721	Stop Cam for 17955
17855	3721	" " Interlocking Rod for 55284
		and 55285
17859	5003	Stop Cam Interlocking Rod Case Socket Joint for 18442, 18458, 55304 and 55305
17860	3721	Stop Cam Interlocking Rod Case Spring
		for 18442 and 18458, obsolete

81

		4
NO.	PLATE	NAME
17861	3721	Stop Cam Interlocking Rod Case Stop Stud for 18442, 18458, 55304 and 55305
17862	3721	Stop Cam Interlocking Rod Case Stop Stud Spring for 18442, 18458, 55304 and 55305
17863	3721	Stop Cam Interlocking Rod Spring for 55284 and 55285
17864	3721	Stop Cam Interlocking Rod Stop for 55284 and 55285
17865	3710	Thread Wiper Body
17866	3710	" " Hook for 17708,
		17958 and 39206
17867	3710	Thread Wiper Body Support
17868	3710	" " " Wire
17869	3710	" " " Serew Washer.
17872	3721	Trip Lever for 18442, 18458, 55304 and 55305
17873	3721	Trip Lever Spring for 18442, 18458, 55304 and 55305
17874	5009	Tripping Point for 17766, 18395 to 18399, 18401 to 18406, 55308, 55309 and 55395
17876	5022	Treadle with 443c, for 17884
	N	os. 17877 to 17879 for 17880
17877	5000	Treadle Pitman Rod (lower)
17878	5000	" " " (upper)
17879	5000	" " Clamp with two
17880	5000	161b Treadle Pitman complete for 17885 and 17891, Nos. 17877 to 17879
N	los. 178	81 to 17883 for 17884 and 17945
17881	5005	Treadle Shaft
17882	5005	" Spring
17883	5022	" Stand
17884		Treadle complete for 17885, Nos. 17876,
•		17881 to 17883 and two wood screws 1 in. No. 10
17885		Treadle and Pitman complete, Nos. 17880 and 17884
17886	5019	Starting Lever Pitman.
17891	0019	Starting Lever Treadle and Pitman com-
		plete, Nos. 17880 and 17945, obsolete.
17892	5022	Table Belt Guide Bracket with two 153E,      for 39221
17893	5022	Table Belt Guide Pulley for 39221
17896	5005	" " " Shaft Plug for
	. –	39219 and 39220

18202 - 6

制作

, is

NUMERICAL	TIGT	OF	DADTS	83
NUMERICAL	LIST	UF	PARIS	84

				<u>}</u> "			
NO.	PLATE	NAME			NO.	PLATE	NAME.
17898	3703	Button Clamp (universal) complete, for	•:		17924	5020	Throat Plate Needle Hole Bushing
		14 to 36 line buttons, for 69-5, 69-6,					(small needle hole) for 18382, obsolete
		69-17 and 69-18 Machines, Nos. 236,			17926	3706	Button Clamp with 1220E and 17928,
		1180 <i>J</i> , 1181 <i>J</i> , 1182 <i>J</i> , 1183 <i>J</i> , 17706,		1		~	for 17931
		17707, 17716 to 17719, 17721 or 17938,		i_	17927	3706	Button Clamp Arm with 17714 and
		17722, 17901, 50237 x and two 1175j					63788, for 17932 and 17937
17899	3708	Button Clamp (left) with 17723, for 17904		A.	17928	3706	Button Clamp Position Stud for 17926
17900	3708	" (right) with 17723, for			1.0-0	0100	and 17933
11300	0100	(118110) WIGH 21120, 101		Ш	17929	3706	Button Clamp Spring, for flat buttons,
17001	2704	17904		· '	11020	0100	for 17931
17901	3704	Button Clamp Arm with 17711, 17714,		<b>,</b> a	17930	2706	Button Clamp Spring, for stud back
1	0 200	and 23227, for 17898 and 17904		41	11990	3100	• • • •
17902	3708	Button Clamp Spring, for flat buttons,		-	1/7001		buttons, for 17931
		for 17904	-		17931		
17903	3708	Button Clamp Stop with two 17720, for					for 17932, Nos. 17926, 17929 or 17930
		17904					and two 1208p
17904		Button Clamp (universal) complete, for		ļ.	17932		Button Clamp (end opening) with arm
		26 to 46 line buttons, for 69-5, 69-6,		÷.			complete for 69-5 and 69-6 Machines,
		69-17, 69-18 Machines, Nos. 2361,		4			Nos. 1656p, 17927 and 17931
		1180 <i>J</i> , 1181 <i>J</i> , 1182 <i>J</i> , 1183 <i>J</i> , 17716 to		21		Nor	17022 me 17025 per 17026
		17719, 17899 to 17901. 17902 or 17939,				NOS	. 17933 то 17935 гов 17936
		17903, 50237 x and two 11751			17933	3707	Button Clamp with 1220s and 17928
17905	5023	Wrench for 1178, 1654 and 1676 (Attach-		- án	17934	3707	" " Spring, for flat buttons
1,200	0020	ments and Accessories)		a di di	17935	3707	" " " stud back but-
		menus and meeessones)		<u></u> .,			tons
•	Nos	17906 TO 17911 FOR 17912			17936		Button Clamp (side opening) complete
•	1408.	11500 10 11911 FOR 11912					for 17937, Nos. 17933, 17934 or 17935
17906	3709	Clamp (left) with 23219		1			and two 1208p
17907	3709	" (right)			17937		Button Clamp (side opening) with Arm
17908	3709	" Arm with 17714 and 63788			11001		complete for 69-5 and 69-6 Machines,
17909	3709	" Spreader Spring		1			Nos. 1656D, 17927 and 17936
17910	3709	" Spring		1 T	15000	9705	
17911	3709	" Hook Stop			17938	3705	Button Clamp Spring, for stud back
17912		Clamp complete, for hooks and eyes, for		i.	1=000		buttons, for 17898
		69-5 and 69-6 Machines, Nos. 1182E,		4	17939	3708	Button Clamp Spring, for stud back
		1219b, 1657b, 17718, 17906 to 17911					buttons, for 17904.
		and two each 1175E and 1208D			17940	5019	Belt Shifter, obsolete
17915	5016	Knife Bar Connection Slide Block for			· 17941	5003	Pulley (loose) $2\frac{7}{8}$ in. diam., for 17955,
1,010	0010	17917					obsolete
17916	5016	Knife Bar Connection Slide Block Stud		-	17942	5003	Pulley (tight) 21/8 in. diam., with 2269,
11010	0010	for 17917		1	1		for 17955
					17943	3741	Starting Lever Treadle with 196r and
<b>17917</b>		Knife Bar Connection Slide Block 17915					443c, for 17945, obsolete
	-	with 17916, for 18372			17944	3741	Starting Lever Treadle Extension for
17919	5016	Knife Bar Driving Lever Lock Stud					17945, obsolete
		Spring for 39297		3	17945	·····	Starting Lever Treadle complete, for
17923	5013	Feed Plate (thick) for round bottom		1			17891, Nos. 17881 to 17883, 17943,
		buttons, for 69-5, 69-6, 69-17 and		R			17944 and two wood screws 1 in.
		69-18 Machines		- CP			No. 10. obsolete

# 7

1818 187 1 18 18

NO.	PLATE	NAME
17946	3729	Clamp with 17948, for 17953
17947	3729	" Arm with 17714 and 63788, for
17948	3729	17953 Clamp Hinge Stud for 17946
	Nos.	17949 to 17952 for 17953
17949	3729	Clamp Hinge Stud Pin
17950	3729	Clamp Leveling Thumb Screw Stop Bracket
17951	3729	Clamp Stretching Ring
17952	3729	" " " Spring
17953		Clamp complete, for tying French knots for 69-5 Machine, Nos. 578ĸ, 1263D,
	. : <u>:</u>	17946, 17947, 17949 to 17952, two 1264D and three 220J
17954	5014	Feed Plate for 17953
17955	······	Pulleys complete, Nos. 1202R, 1206c, 17848, 17854, 17942 and 63975
17957	3731	Arch Clamp Foot with 17959, for 18453
17958	3733	" " Lifter with 17866, for
		69-8, 69-9, 69-14, 69-16 and 69-22 Machines
17958	3733	Clamp Arm Lifter with 17866, for 69-7, 69-12, 69-13 and 69-19 Machines
17958	3733	Clamp Arm (upper) Lifter with 17866, for 69-10 Machine
17959	3731	Arch Clamp Foot Lifting Stud for 17957,
		17964, 17965, 18431, 18432, 18460 and 18461
17960	3731	Arch Clamp Foot Plate for 18453
17963	3731	Feed Plate for 18453
	Nos.	17964 to 17968 for 18449
17964	3733	Arch Clamp Foot (left) with 17959
17965	3733	" " (right) with 17959
17966	3733	" " " Plate
17967	3733	" " Spring Connection
17968	3732	" " Frame
17970	3740	Feed Plate for 18449
17975	5013	""" "18436, obsolete
•	Nos	. 17976 to 17984 for 18452

Ť 1

> ×. lî i

.

17976	3737	Clamp	$\mathbf{Arm}$	(lower)	left
17977	3737	"	"	"	right

۰.

....

### NUMERICAL LIST OF PARTS

.

85

.

,**7** 

NO.	PLATE	NAME
17978	3737	Clamp Arm (lower) Bracket
17979	3738	" " (upper) left, with 17986 and 39257
17980	3738	Clamp Arm (upper) right, with 17986 and 39257
17981	3737	Clamp Arm (upper) Bracket
17982	3738	" Pressure Spring
17983	3737	" Spreader Lever
17984	3738	" " " Friction Washer.
17985	3738	" " " Hinge Stud for
		18451
17986	3738	Clamp Spreader Stud for 17979 and 17980
17988	3737	Feed Plate (left) for 18452
17989	3737	" " (right) for 18452
17991	5019	Clamp Arm (lower) with two 17992, for 18490, obsolete
17992	3740	Clamp Arm (lower) Hook for 17991 and 63811
17993	5019	Clamp Arm (upper) for 18490, obsolete
17997	5004	Feed Cam Driving Worm Wheel with 453c, for 69-7 and 69-15 Machines
17999	3739	Clamp Arm with two 39257, for 18491
*18351		Arm with 4449, 17844 and two 164E, for
*18352		69-5 Machine, obsolete Cylinder for 69-5 to 69-15, 69-17, 69-18 and 69-22 Machines, obsolete
18353	5006	Feed Across Connection with 18354 and two 175E, obsolete
*18354	<u> </u>	Feed Across Connection Cap for 18353, obsolete
18355	5008	Feed Across Knuckle Joint, obsolete
18356	5006	" " Regulator with 1952
18357	-5008	" " " Hinge Stud
18358	5002	" " Shaft*
18359	5008	" " Collar with two 200F
18360	5008	" " Crank (back) with
		160E and 200c, for 69-5 to 69-7, 69-10, 69-13 to 69-18 and 69-22 Machines.
18361	5007	Feed Across Shaft Crank (back) Ball Stud for 69-5 to 69-7, 69-10 and 69-13 to 69-18 Machines, obsolete
18362	5007	Feed Across Shaft Crank (front) with 160E and 18363

### NUMERICAL LIST OF PARTS

86

NO.	PLATE	NAME
18363	5007	Feed Across Shaft Crank (front) Stud for 18362
18364	5007	Feed Across Shaft Crank (front) Stud
		Slide Block
18365		Feed Plate Carrier Bar 18445 with 934r, 1195E, 1221c, 17743, 18366, 18390, two 55300 and four 17806, for 18490, 18491 and 69-5, 69-6, 69-15, 69-17 and 69-18 Machines
18366	5007	Feed Plate Carrier Bar Block for 18365, 18438, 18448, 18451 and 18486
18367	5007	Feed Plate Carrier Bar Block Cover for 18436, 18449, 18452, 18453, 18462,
		18490, 18491, 55386, 55394, 55414 and 69-5, 69-6, 69-15, 69-17 and 69-18 Machines
18369	5006	Feed Regulator Bracket with 690D,
		17732 and two 160p, for all machines except 69-15 and 69-22
18370	5000	Knife Bar with 18373 and two 17822,
		for all machines except 69-11
18371	5015	Knife Bar Cap
18372	5016	" " Connection with 17917
18373	5015	" " Rack for 18370 and 18426
18375	5006	" Cam Lever Bracket for 1197,
		obsolete
18377	5025	Shuttle Race Ring, obsolete
18378	5024	Cylinder End Cover with 7569, obsolete
18379	5008	" " " Spring
18380	5019	Stop Cam Interlocking Rod Case Ex- tension for 1255, obsolete
18382		Throat Plate with 17924 and two 1208p, for round bottom buttons, for 55306, obsolete
18384	5007	Feed Cam Pin
18385	5002	Oscillating Shaft for all machines except 69-16 and 69-19
18386		Oscillating Shaft Crank for 18387
18387	5017	Oscillating Shaft Crank complete, Nos. 237F, 1519E, 15171 and 18386
18388	5008	Cylinder Block
18389	5015	Knife (needle thread) for 55296, obsolete
18390	5007	Feed Plate Carrier Bar Plate for 18365, 18438, 18448, 18451 and 18486
18392	5003	Thread Take-up Cam 55302 with 446c, for all machines except 69-16 and 69-19

ł

NO.	PLATE	NAME
*18393	5002	Thread Take-up Lever with 1822, for
		55283
18395	5004	Feed Cam with two each 1192c, 17874
10000	••••	and four 190, for 69-5 Machine
18396		Feed Cam with two 1192c, three 17874
10090		and six 190 <sub>J</sub> , for 69-6 Machine
10007		Feed Cam with 17874 and two each 190
18397		
		and 1192c, for 69-7 Machine
18398		Feed Cam with 17874 and two each 190j
		and 1192c, for 69-8 Machine
18399		Feed Cam with two each 1192c, 17874
		and four 1901, for 69-9 and 69-10 Ma-
		chines
18401	·	Feed Cam with 17874 and two each 190
10101		and 1192c, for 69-11 Machine
18402		Feed Cam with two each 1192c, 17874
10104		and four 190 <sub>J</sub> , for 69-12 Machine
18403		Feed Cam with two 1192c, three 17874
18403		and six 190 <i>J</i> , for 69-13 Machine
18404		Feed Cam with two each 190 <sub>J</sub> , 1192 <sub>C</sub>
		and 17874, for 69-14 Machine
18405		Feed Cam with 17874 and two each 190J
		and 1192c, for 69-15 Machine
18406		Feed Cam with two each 1901, 1192c, and
		17874, for 69-16 Machine
18411		Shuttle Race Body for 18414 and 18430.
18412	5026	" " Ring for 18414, obsolete
18413	5018	" " " Spring for 18414,
		18430 and 55401
18414	5026	Shuttle Race (flexible) complete for 18378,
	•••••	Nos. 662D, 2523, 18411, 18412, 21623
		and two each 1289D and 18413, ob-
		solete
18415	5007	Feed Cam Driving Worm with 1441c and
18419	2007	
		1442c, for 69-5, 69-6, 69-8 to 69-11,
		69-13, 69-14, 69-16 and 69-22 Machines
18416	5004	Feed Cam Shaft, obsolete
18417	5004	" " " Bracket, obsolete
18419		Cylinder Base Plate with two 453c, for
		18424
18420	5005	Cylinder Base Plate Hinge Connection
		for 18424
18421	5009	Feed Across Shaft Crank (back) with
10121	0000	160E and 200c, for 69-8, 69-9, 69-11,
		69-12 and 69-19 Machines
		00-12 and 00-10 machines

<u>,</u>

ł

....

NO.	PLATE	NAME	NO.	PLATE	
18422	5009	Feed Across Shaft Crank (back) Ball Stud for 69-8, 69-9 and 69-11 Machines, obsolete.	1844	2	Stop Cam I complete Nos. 11
18423	5005	Cylinder Base Plate Hinge Connection Hinge Pin for 18424			1262c, 1 17862, 1 1000
18424	5022	Cylinder Base Plate (hinged) complete, Nos. 18419, two each 18420, 18423, three wood screws 1¼ in. No. 12 and	1844	3 5015	two 8981 Stop Cam I Block for
		four 134D (Attachments and Accessories)	1844	4 5008	Cylinder E for 18423
18426	5000	Knife Bar with 18373 and two 17822, for 69-11 Machine	*1844 *1844		Feed Plate
18427	5001	Cylinder End Cover with 18428, 18444 and three 4604	1844	8 —	" " 1195е, Г
18428 18429	$5008 \\ 5018$	Cylinder End Cover Bracket for 18427 Shuttle Race Ring for 18430			two 5530
18430	5018	Shuttle Race (flexible) complete for all machines except 69-16 and 69-19, Nos. 662D, 2523, 18411, 18429, 21623 and		9 <u> </u>	Arch Clam Nos. 16 18367, 1 1177 D, 1
18431	5011	two each 1289p and 18413 Arch Clamp Foot (left) with 17959, for	*1845 1845		Feed Plate
18432		18436 Arch Clamp Foot (right) with 17959 for		•	1221c, 17
		Aren Champ Foot (right) with 17959 for           18436	1845	2	two 5530 Clamp con 1810, 95
- 18433 18434	5011 5011	Arch Clamp Foot Plate			17976 to 18451, tv 17806
18435 18436	5010	<ul> <li>" Frame</li> <li>Arch Clamp complete for 69-9 Machine, Nos. 1654c, 18367, 18431 to 18435, 18438, 18459, 39302, two each 181p,</li> </ul>	- 1845	3	Arch Clam Nos. 117 18367, 1 181D, 14
*18437	5012	1175 <sub>J</sub> , 14079 and five 217 <sub>J</sub> Feed Plate Carrier Bar for 18438	1845	6 5016	Feed Acro Stud for
18438		" " " 18437 with 934 <i>J</i> , 1195E, 1221c, 17743, 18366, 18390, two	*1845		Arm with 4 69-8 Ma
		55300 and four 17806, for 18436, 18453 and 18462	1845	8 —	Stop Cam I complete
*18439		Arm with 4449, 17844 and two 164E, for all machines except 69-8, obsolete			1196c, 1662c, 1
18440	5003	Stop Cam Interlocking Rod Case with 18443 and two 1933, for 18442, 18458 and 55224 absolute	1845	0 5011	17873, 3 obsolete.
18441	5003	and 55284, obsolete Stop Cam Interlocking Rod Case Bracket for 18442, obsolete	1846		Feed Plate Arch Clan 18462, o

.

i.

i.

# NUMERICAL LIST OF PARTS

ŧ

89

r

.

· . .

e

NO.	PLATE	NAME
18442	<u> </u>	Stop Cam Interlocking Rod Case Bracket
		complete for all machines except 69-8,
		Nos. 1182E, 1196c, 1204E, 1254c,
		1262c, 1508E, 1662c, 17853, 17859 to
		17862, 17872, 17873, 18441, 55284 and
		two 898D, obsolete
18443	5015	Stop Cam Interlocking Rod Case Wearing
10110	0010	Block for 18440, 18492 and 55389
18444	5008	Cylinder End Cover Bracket Hinge Pin
	0000	for 18427
18445	5002	Feed Plate Carrier Bar for 18365
	$5002 \\ 5012$	
18447	5012	10440
18448	<u> </u>	18447 WIUI 934J,
		1195е, 1221с, 17743, 18366, 18390,
		two 55300 and four 17806, for 18449
18449		Arch Clamp complete for 69-8 Machine,
		Nos. 1654c, 17964 to 17968, 17970,
		18367, 18448, 39302, two each 1175D,
		1177D, 14079 and five 217J
18450	5012	Feed Plate Carrier Bar for 18451
18451		"""""18450 with 934j,
		1221c, 17743, 17985, 18366, 18390 and
		two 55300, for 18452
18452		Clamp complete for 69-10 Machine, Nos.
		181р, 957к, 1177р, 1178р, 14008, 17713,
		17976 to 17984, 17988, 17989, 18367,
		18451, two 7401 and four each 90p and
		17806
18453		Arch Clamp complete for 69-11 Machine,
		Nos. 1175D, 1654c, 17957, 17960, 17963,
		18367, 18438, 39250, 39303, two each
		181D, 14079 and five 217J
18456	5016	Feed Across Shaft Crank (back) Ball
10100	0010	Stud for 69-12 Machine, obsolete
18457		Arm with 4449, 17844 and two 164E, for
19491		69-8 Machine, obsolete
18458		Stop Cam Interlocking Rod Case Bracket
		complete for 69-8 Machine, Nos. 1182E,
		1196c, 1204E, 1254c, 1262c, 1508E,
		1662c, 17853, 17859 to 17862, 17872,
		17873, 39288, 55284 and two 898D,
10450	F01-	obsolete
18459	5011	Feed Plate for 18436
18460	5027	Arch Clamp Foot (left) with 17959, for
		18462, obsolete

88

~~

90	NUN	MERICAL LIST OF PARTS
NO. 18461	plate 5027	NAME Arch Clamp Foot (right) with 17959, for
18462		18462, obsolete Arch Clamp complete for 69-14 Machine, Nos. 1654c, 18367, 18433 to 18435,
<b>.</b>		18438, 18460, 18461, 18463, 39302, two each 181b, 1175b, 14079 and five 217 <i>j</i> , obsolete
18463	5025	Feed Plate for 18462, obsolete
	Nos.	18464 то 18466 For 63929
18464 18465	$\begin{array}{c} 3764\\ 3764 \end{array}$	Button Clamp (left) with 9311 and 17723 " (right) with 9311 and 17723
18466	3764	Button Clamp Stop with two 17720
18468	3764	Feed Plate for 69-15 Machine
18469	5029	" Regulator Bracket with 690D, 39310 and two 160D, for 69-15 and 69-22 Ma- chines
18470	5028	Knife Cam Lever Bracket with 1177p
18471	3759	" " " Hinge Screw Bushing for 18472
*18472		Knife Cam Lever Hinge Screw Bushing 18471 with 50029c
18473	5030	Arch Clamp Foot (left) for 55384
18475	5030	" " (right) for 55385
18477	5030	" " Plate for 55386, 55394
		and 55414
18480	3739	Arch Clamp Foot Spring (heavy) for 69-14 and 69-16 Machines, obsolete
18484	5030	Feed Plate for 55386
*18485	5012	" " Carrier Bar for 18486
18486		""" " 18485 with 810р, 934л, 1195Е, 1221с, 18366, 18390,
		18488, 18489, two 55300 and four 17806, for 55386, 55394 and 55414
18487	5029	Feed Regulator with 1953, for 69-14 and 69-16 Machines
18488	3759	Feed Regulator Post for 18486
18489	3759	" " Guide for 18486
18490		Clamp complete, for 69-7, 69-12 and 69-19 Machines, Nos. 1654c, 9330,
		18365, 18367, 39304, 39336, 63811 and
	1.1	63812

.

-

. ...

91

.

NO.	PLATE	NAME
18491	<b>_</b>	Clamp complete for 69-13 Machine, Nos. 1654c, 17999, 18365, 18367, 39258 and 39336
18492	5028	Stop Cam Interlocking Rod Case 55387 with 18443 and two 1933, for 55285, obsolete
18493		Stop Cam Interlocking Rod Case Bracket 55304 with 39343, 39344 and two 1186p, for all machines except 69-8
18494		Stop Cam Interlocking Rod Case Bracket 55305 with 39343, 39344 and two 1186b, for 69-8 Machine
18498	5044	Belt Cover
19793	5015	Knife Cam Lever Slide Steady Pin for 39329
21327	8589	Starting Lever Rock Shaft Hanger with two wood screws 1 in. No. 10, for 55432
*21358		Feed Across Connection Cap (lower) for 55376
21561	5017	Shuttle, 1 <sup>11</sup> / <sub>16</sub> in. diam., for all machines except 69-16 and 69-19, Nos. 2996, 15277 and 21562
21562	5017	Shuttle Body for 21561
21623	5018	" Race Cap for 18414 and 18430
21629	3718	Needle Bar Connecting Stud with 155c.
21678	5009	Hand Stop Lever Rod Collar with 1019c, for 69-8 Machine
22003	5023	Wrench for 1651 (Attachments and Accessories)
23219	3709	Clamp Spring Steady Pin for 17906
23227	3705	Button Clamp Spring Steady Pin for 17901
23373	3741	Belt Cover, obsolete
24122	5009	Hand Stop Lever Spring for 69-8 Machine *
25297		Stand (steel work) complete, Nos. 46711 and two each 46707, 46712 and 126758
26026	5023	Screw Driver, machine (Attachments and Accessories)
26485	<b>50</b> 23	Screw Driver, shuttle tension (Attach- ments and Accessories)
27305	3781	Bobbin Winder Spindle for 41713
27321	5041	" " Frame for 41604 and 41713

ŀ

.

1

, , ,

.

ji I

ļ.

ð

ł.

NO.	PLATE	NAME
27326	3781	Bobbin Winder Stop Latch for 41713
27328	5041	" " " 41604
27538	5041	" " Spindle 27849 with 15072,
		27850 and 41828, for 41604
27662	5023	Wrench for 1508 (Attachments and Accessories)
27683	7242	Starting Lever Rock Shaft Arm with two 356c, for 55432 and 63981
27739	7234	Thread Unwinder Thread Cone (wood) for large cones, for 225396
27849	8582	Bobbin Winder Spindle for 27538
27850	8582	" " Collar for 27538.
27916	3781	" " Brake (leather) for 41598
28084	3781	" " Rivet for 41598
32134		Starting Lever Rock Shaft Spring for
		55432
32675	8582	Presser Bar Spring
39201	5019	Belt Shifter, obsolete
39202	8585	Stop Cam Interlocking Rod Case, ob-
		solete
*39203	3718	Needle Bar Connecting Link
39204	5028	Thread Take-up Cam 63749 with 446c,
		for 69-16 and 69-19 Machines
39205	5023	Guide with 460c, for 17953
39206	3731	Arch Clamp Foot Lifter with 17866, for
		69-11 Machine
39211	5005	Feed Cam Driving Worm with 1441c and 1442c, for 69-12 and 69-17 to 69-19 Machines
39212	5002	Feed Cam Driving Worm Wheel with 453c for 69-12 and 69-17 to 69-19 Machines
	Nos.	39218 то 39220 гов 39221
39218	5022	Table Belt Guide with two 168E
39219	5022	" " Pulley Shaft (long) with 17896 and 63973
39220	5022	Table Belt Guide Pulley Shaft (short)         with 17896 and 63974
39221	·	Table Belt Guide complete, Nos. 17892, 39219, 39220, two each 17893, 39218 and three wood screws 1¼ in. No. 12
39222	5001	Belt Shifter for 55284 and 55285
39223	5008	" " Clamp for 55284 and 55285, obsolete
39231	5005	Feed Cam Driving Worm with 1441c and 1442c, for 69-7 and 69-15 Machines

\_

NUMERICAL	LIST	$\mathbf{OF}$	PARTS	
-----------	------	---------------	-------	--

NO.	PLATE	NAME	
39235	5006	Knife Cam Lever Body for 39409	
39238	3747	Button Clamp (left) with 9311 and 17723, for 63928	
39239	3747	Button Clamp (right) with 9311 and 17723, for 63928	
39241	3748	Button Clamp Pressure Spring for 63928	
39242	3748	" " Spreader for 63928 and	
		63929	
N	los. 392	44 to 39247 for 63928 and 63929	
39244	3747	Button Clamp Spring (left) for flat buttons	
39245	3747	Button Clamp Spring (right) for flat buttons	
39246	3748	Button Clamp Spring (left) for stud back buttons	
39247	3748	Button Clamp Spring (right) for stud back buttons	
39248	3748	Button Clamp Stop with two 17720, for 63928.	
39250	5010	Arch Clamp Frame for 18453	
39257	5009	Clamp Arm Hook for 17999	
39257	5009	" " (upper) Hook for 17979 and	
00-01		17980	
39258	5014	Feed Plate (thin) for 18491	
39276	5009	Needle Bar Thread Nipper Lever Spring	
N	los. 392	283 TO 39287 FOR 69-8 MACHINE	
39283	5009	Hand Stop Lever	
39284	5000	" " " Rod	
39285	5009	" " " Connection	
39286	5009	" " Guide Stud (back)	
39287	5009	""""""(front)	
39288	5003	Stop Cam Interlocking Rod Case Bracket for 18458, obsolete	٠
39290	5001	Belt Cover Bracket with 184E and 17741	
*39295	0001	Shuttle Body with 398E, 2082, 2084, 2211	
09290		and two 2212, for 39296	
39296	3702	Shuttle complete for 69-16 and 69-19 Machines, Nos. 2073, 2076, 39295 and 44001	
39297	5016	Knife Bar Driving Lever with 190 <sub>J</sub> , 1420 <sub>E</sub> , 17919 and 39298	
39298	5016	Knife Bar Driving Lever Lock Stud for 39297	
39302	3731	Arch Clamp Foot Spring for 18436, 18449 and 18462	

### 93

٦,

, tr

NO.	PLATE	NAME
39303	3731	Arch Clamp Foot Spring for 18453
39304	5014	Feed Plate for 18490
*39310		" Regulator Bracket Cap for 18469
39312	5029	" " with 1953, for 69-15 Ma-
		chine
39313	3759	Feed Regulator Swivel for 69-15 and 69-22 Machines
39329	5029	Knife Cam Lever complete, Nos. 19793 and 39409
39330	3759	Knife Cam Lever Slide with 1980, for 39460
39331	3759	Knife Cam Lever Slide Screw Washer for 39460.
	No	s. 39333 то 39335 гов 39336
39333	3761	Clamp Arm Bracket
39334	3761	" " " Hinge Block
39335	3761	" " Screw Plate
39336	3761	Clamp Arm Bracket (adjustable) com-
		plete for 18490 and 18491, Nos. 129E,
		1178b, 1300b, 1654c, 39333 to 39335 and 50048j
39340		Button Clamp Spring for 39341
39341		" " 39340 with 39342.
		for flat or stud back buttons, for 17904
39342	5027	Button Clamp Spring Plate for 39341
39343	5028	Stop Cam Interlocking Rod Case Spring
		(flat) for 18493 and 18494
39344	3759	Stop Cam Interlocking Rod Case Spring
• •	,	Bracket with 1520E and 50682c, for 18493 and 18494
39346	5028	Stop Cam Interlocking Rod Case Bracket
	00-0	for 55304

5028 Stop Cam Interlocking Rod Case Bracket for 55305.....

5029 Needle Bar Thread Nipper Driving Lever (adjustable) with 39351 and two 3351

3759 Needle Bar Thread Nipper Driving Lever Extension for 39350.....

5029 Needle Bar Thread Nipper Driving Lever Spring.....

8583 Feed Regulator with 1953, for 69-22 Machine.....

Feed Plate (thick) for 69-13 Machine....

Knife Cam Lever Body 39235 with 39460,

for 39329.....

39348

39350

39351

39352

39361

39362

39409

.\_\_\_\_

39460       — Knife Cam Lever Slide 39330 with 1255p and 39331, for 39409	NO.	PLATE	NAME
39487       3702       Shuttle Driver with two 457c, for 69-16 and 69-19 Machines.         39489       7008       Protector Arm with 39490, for 63753         39490       —       " Blade for 39489         Nos. 39491 To 39494 FOR 63753         39490       —       " Blade for 39489         Nos. 39491 To 39494 FOR 63753         39491       7008       Protector Bracket with two each 426c and 448c         39492       7009       Protector Crank with 160c	39460		
and 69-19 Machines.         39489       7008       Protector Arm with 39490, for 63753         39490       —       " Blade for 39489         Nos. 39491 to 39494 FOR 63753         39491       7008       Protector Bracket with two each 426c and 448c         39492       7009       Protector Crank with 160c         39493       7009       " Bracket with 1120c and two 454c			
39489       7008       Protector Arm with 39490, for 63753         39490       —       " Blade for 39489         Nos.       39491 to 39494 FOR 63753         39491       7008       Protector Bracket with two each 426c and 448c	39487	3702	
39490       —       Blade for 39489         Nos. 39491 ro 39494 FOR 63753         39491       7008       Protector Bracket with two each 426c and 448c         39492       7009       Protector Crank with 160c			
Nos. 39491 to 39494 FOR 63753           39491         7008         Protector Bracket with two each 426c and 448c.           39492         7009         Protector Crank with 160c.           39493         7009         " Bracket with 1120c and two 454c.           39494         7008         Protector Rod.           39495         7009         " Connection for 39498           39496         7008         " Connection for 39498           39497         7009         " Spring for 63753           39498         — Protector (front of needle) complete, Nos.           39498         — Protector (front of needle) complete, Nos.           39495, 63753 and two each 176p and 50351p.           41400         5023           Machine Rest Pin, wood (Attachments and Accessories)	39489	7008	· · · · · · · · · · · · · · · · · · ·
39491       7008       Protector Bracket with two each 426c and 448c.         39492       7009       Protector Crank with 160c.         39493       7009       " Bracket with 1120c and two 454c.         39494       7008       Protector Rod.         39495       7009       " Connection for 39498         39496       7008       " Connection for 39498         39497       7009       " Spring for 63753         39498       Protector (front of needle) complete, Nos.         39498       Protector (front of needle) complete, Nos.         39495       5023         Machine Rest Pin, wood (Attachments and Accessories).         41400       5023         Machine Rest Pin, wood (Attachments and Accessories).         41598       5041         Bobbin Winder Base with 27916 and two 28084, for 41604 and 41713	39490		" Blade for 39489
and 448c		Nos	. 39491 to 39494 for 63753
39492       7009       Protector Crank with 160c.         39493       7009       " Bracket with 1120c and two 454c.         39494       7008       Protector Rod.         39495       7009       " Connection for 39498         39496       7008       " Connection for 39498         39496       7009       " Sleeve for 63753         39497       7009       " Spring for 63753         39498       —       Protector (front of needle) complete, Nos. 39495, 63753 and two each 176p and 50351p.         41400       5023       Machine Rest Pin, wood (Attachments and Accessories).         41598       5041       Bobbin Winder Base with 27916 and two 28084, for 41604 and 41713         41600       5041       Bobbin Winder for 41716, Nos. 35p, 16201, 27321, 27328, 27538, 41598, 41600, 41825 and 50356p.         41713       3780       Bobbin Winder for 41714, Nos. 35p, 16201, 27305, 27321, 27326, 41598, 41600, 41825 and 50356p.         41714       —       Bobbin Winder (swinging automatic, left hand) complete for 2073, for 69-16 and 69-19 Machines, Nos. 161 p, 41713, 60770 and two 1186c.         41715       5023       Bobbin Winder Bracket for 18352 and	39491	7008	Protector Bracket with two each 426c
39492       7009       Protector Crank with 160c.         39493       7009       " Bracket with 1120c and two 454c.         39494       7008       Protector Rod.         39495       7009       " Connection for 39498         39496       7008       " Connection for 39498         39496       7009       " Sleeve for 63753         39497       7009       " Spring for 63753         39498       —       Protector (front of needle) complete, Nos. 39495, 63753 and two each 176p and 50351p.         41400       5023       Machine Rest Pin, wood (Attachments and Accessories).         41598       5041       Bobbin Winder Base with 27916 and two 28084, for 41604 and 41713         41600       5041       Bobbin Winder for 41716, Nos. 35p, 16201, 27321, 27328, 27538, 41598, 41600, 41825 and 50356p.         41713       3780       Bobbin Winder for 41714, Nos. 35p, 16201, 27305, 27321, 27326, 41598, 41600, 41825 and 50356p.         41714       —       Bobbin Winder (swinging automatic, left hand) complete for 2073, for 69-16 and 69-19 Machines, Nos. 161 p, 41713, 60770 and two 1186c.         41715       5023       Bobbin Winder Bracket for 18352 and			and 448c
$\begin{array}{c ccccccccccccccccccccccccccccccccccc$	39492	7009	Protector Crank with 160c
39494       7008       Protector Rod	39493	7009	" "Bracket with 1120c and
39495       7009       " Connection for 39498         39496       7008       " Sleeve for 63753         39497       7009       " Spring for 63753         39498       —       Protector (front of needle) complete, Nos.         39495       63753 and two each 176b and 50351b			two 454c
39496       7008       "Sleeve for 63753	39494	7008	
39490       7008       "Spring for 63753         39497       7009       "Spring for 63753         39498       Protector (front of needle) complete, Nos.         39498       9       9495, 63753 and two each 176b and 50351b	39495		
39498       —       Protector (front of needle) complete, Nos. 39495, 63753 and two each 176p and 50351p.         41400       5023       Machine Rest Pin, wood (Attachments and Accessories).         41598       5041       Bobbin Winder Base with 27916 and two 28084, for 41604 and 41713.         41600       5041       Bobbin Winder Pulley with 155c, for 41604 and 41713.         41604       5041       Bobbin Winder for 41716, Nos. 35p, 1620r, 27321, 27328, 27538, 41598, 41600, 41825 and 50356p.         41713       3780       Bobbin Winder for 41714, Nos. 35p, 1620r, 27305, 27321, 27326, 41598, 41600, 41825 and 50356p.         41714       —       `Bobbin Winder (swinging automatic, left hand) complete for 2073, for 69-16 and 69-19 Machines, Nos. 161p, 41713, 60770 and two 1186c.         41715       5023       Bobbin Winder Bracket for 18352 and	39496		Sieeve for 03/33
39495, 63753 and two each 176p and 50351p         41400       5023       Machine Rest Pin, wood (Attachments and Accessories)         41598       5041       Bobbin Winder Base with 27916 and two 28084, for 41604 and 41713         41600       5041       Bobbin Winder Base with 27916 and two 28084, for 41604 and 41713         41600       5041       Bobbin Winder Pulley with 155c, for 41604 and 41713         41604       5041       Bobbin Winder for 41716, Nos. 35p, 1620J, 27321, 27328, 27538, 41598, 41600, 41825 and 50356p         41713       3780       Bobbin Winder for 41714, Nos. 35p, 1620J, 27305, 27321, 27326, 41598, 41600, 41825 and 50356p         41714       Bobbin Winder (swinging automatic, left hand) complete for 2073, for 69-16 and 69-19 Machines, Nos. 161 p, 41713, 60770 and two 1186c         41715       5023       Bobbin Winder Bracket for 18352 and	39497	7009	opring for 00100
50351 D.           41400         5023         Machine Rest Pin, wood (Attachments and Accessories).           41598         5041         Bobbin Winder Base with 27916 and two 28084, for 41604 and 41713.           41598         5041         Bobbin Winder Base with 27916 and two 28084, for 41604 and 41713.           41600         5041         Bobbin Winder Pulley with 155c, for 41604 and 41713.           41604         5041         Bobbin Winder for 41716, Nos. 35p, 1620r, 27321, 27328, 27538, 41598, 41600, 41825 and 50356b.           41713         3780         Bobbin Winder for 41714, Nos. 35p, 1620r, 27305, 27321, 27326, 41598, 41600, 41825 and 50356b.           41714         Bobbin Winder (swinging automatic, left hand) complete for 2073, for 69-16 and 69-19 Machines, Nos. 161 p, 41713, 60770 and two 1186c.           41715         5023         Bobbin Winder Bracket for 18352 and	39498		
41400       5023       Machine Rest Pin, wood (Attachments and Accessories)			
and Accessories)	41400	5023	Machine Rest Pin, wood (Attachments
28084, for 41604 and 41713           41600         5041         Bobbin Winder Pulley with 155c, for 41604 and 41713           41604         5041         Bobbin Winder Pulley with 155c, for 41604 and 41713           41604         5041         Bobbin Winder for 41716, Nos. 35b, 1620J, 27321, 27328, 27538, 41598, 41600, 41825 and 50356b           41713         3780         Bobbin Winder for 41714, Nos. 35b, 1620J, 27305, 27321, 27326, 41598, 41600, 41825 and 50356b           41714         Bobbin Winder (swinging automatic, left hand) complete for 2073, for 69-16 and 69-19 Machines, Nos. 161b, 41713, 60770 and two 1186c           41715         5023         Bobbin Winder Bracket for 18352 and			
41600       5041       Bobbin Winder Pulley with 155c, for 41604 and 41713         41604       5041       Bobbin Winder for 41716, Nos. 35b, 1620J, 27321, 27328, 27538, 41598, 41600, 41825 and 50356b         41713       3780       Bobbin Winder for 41714, Nos. 35b, 1620J, 27305, 27321, 27326, 41598, 41600, 41825 and 50356b         41714       Bobbin Winder for 41714, Nos. 35b, 1620J, 27305, 27321, 27326, 41598, 41600, 41825 and 50356b         41714       Bobbin Winder (swinging automatic, left hand) complete for 2073, for 69-16 and 69-19 Machines, Nos. 161b, 41713, 60770 and two 1186c         41715       5023       Bobbin Winder Bracket for 18352 and	41598	5041	Bobbin Winder Base with 27916 and two
41604 and 41713           41604         5041           Bobbin Winder for 41716, Nos. 35p, 16201, 27321, 27328, 27538, 41598, 41600, 41825 and 50356p           41713         3780           Bobbin Winder for 41714, Nos. 35p, 16201, 27305, 27321, 27326, 41598, 41600, 41825 and 50356p           41714         Bobbin Winder for 41714, Nos. 35p, 16201, 27305, 27321, 27326, 41598, 41600, 41825 and 50356p           41714         Bobbin Winder (swinging automatic, left hand) complete for 2073, for 69-16 and 69-19 Machines, Nos. 161p, 41713, 60770 and two 1186c           41715         5023         Bobbin Winder Bracket for 18352 and			28084, for 41604 and 41713
41604       5041       Bobbin Winder for 41716, Nos. 35p, 16201, 27321, 27328, 27538, 41598, 41600, 41825 and 50356p         41713       3780       Bobbin Winder for 41714, Nos. 35p, 16201, 27305, 27321, 27326, 41598, 41600, 41825 and 50356p         41714	41600	5041	
16201, 27321, 27328, 27538, 41598, 41600, 41825 and 503565           41713         3780         Bobbin Winder for 41714, Nos. 355, 16201, 27305, 27321, 27326, 41598, 41600, 41825 and 503565           41714			
41600, 41825 and 50356b           41713         3780         Bobbin Winder for 41714, Nos. 35b, 1620J, 27305, 27321, 27326, 41598, 41600, 41825 and 50356b           41714         —         Bobbin Winder (swinging automatic, left hand) complete for 2073, for 69-16 and 69-19 Machines, Nos. 161b, 41713, 60770 and two 1186c           41715         5023         Bobbin Winder Bracket for 18352 and	41604	5041	Bobbin Winder for 41716, Nos. 35D,
41713       3780       Bobbin Winder for 41714, Nos. 35D, 1620r, 27305, 27321, 27326, 41598, 41600, 41825 and 50356D         41714       — `Bobbin Winder (swinging automatic, left hand) complete for 2073, for 69-16 and 69-19 Machines, Nos. 161D, 41713, 60770 and two 1186c         41715       5023       Bobbin Winder Bracket for 18352 and			1620 <sub>J</sub> , 27321, 27328, 27538, 41598,
1620r, 27305, 27321, 27326, 41598, 41600, 41825 and 50356p         41714       ``Bobbin Winder (swinging automatic, left hand) complete for 2073, for 69-16 and 69-19 Machines, Nos. 161p, 41713, 60770 and two 1186c         41715       5023       Bobbin Winder Bracket for 18352 and			41600, 41825 and 50356D
41600, 41825 and 50356b           41714         Bobbin Winder (swinging automatic, left hand) complete for 2073, for 69-16 and 69-19 Machines, Nos. 161b, 41713, 60770 and two 1186c           41715         5023         Bobbin Winder Bracket for 18352 and	41713	3780	Bobbin Winder for 41714, Nos. 35D,
41714         `Bobbin Winder (swinging automatic, left hand) complete for 2073, for 69-16 and 69-19 Machines, Nos. 161D, 41713, 60770 and two 1186c	:		
left hand) complete for 2073, for 69-16 and 69-19 Machines, Nos. 161D, 41713, 60770 and two 1186c	·	,	
and 69-19 Machines, Nos. 161D, 41713, 60770 and two 1186c 41715 5023 Bobbin Winder Bracket for 18352 and	41714		
60770 and two 1186c 41715 5023 Bobbin Winder Bracket for 18352 and			
41715 5023 Bobbin Winder Bracket for 18352 and			
	41715	5023	
55269, for 41714 and 41716, obsolete			
41716 — Bobbin Winder (swinging automatic,	41716	<u> </u>	
left hand) complete for 2996, for 69-5,			
69-15, 69-17, 69-18 and 69-22 Ma-			
chines, Nos. 161D, 41604, 60770 and			
two 1186c		0501	•
41825 3781 Bobbin Winder Frame Spring for 41604 and 41713	41825	3781	
41828 8582 Bobbin Winder Spindle Collar Pin for	41828	8582	

27538.....

3

NUMERICAL LIST OF PARTS

.

1.7

3

ų

1

NO.	PLATE	NAME
42639	8584	Knife (stationary) Bracket Pin for 55324 and 55402
43808	5042	Bobbin Winder Tension Spring for 60770
*44001		Shuttle Cover 2075 with 112D, 466H, 2078, 2080, 2086 and 2090, for 39296.
46707	9090	Leg Brace with wood screw 1 in. No. 16, for 25297
46711	9090	Treadle Support for 25297
46712		" "Bolt 50297 R with 12620 and 46713, for 25297
46713	8589	Treadle Support Bolt Packing for 46712.
50018f	5021	Knife Holder Pinion Stud Bracket Screw for 55306, 55329, 55330, 55336 and 55404
50029c	3759	Knife Cam Lever Hinge Screw for 18472
50048j	3761	Clamp Arm Bracket Hinge Screw (ec- centric) for 39336
50117J	8584	Knife (stationary) Screw for 55329, 55330 55333, 55336 and 55404
50237 k	3705	Button Clamp Spreader Lever Hinge Screw for 17898, 17904, 63928 and 63929
50297 r	20332	Treadle Support Bolt with 1522E, for 46712
<b>50333</b> c	5042	Arm Shaft Bushing (back) Adjusting Screw
50351 d	7009	Protector Bracket Screw for 39498
50356d	5042	Bobbin Winder Frame Hinge Screw for 41604 and 41713
50598c	8584	Feed Across Regulator Ball Screw Stud for 55378 to 55380
50682c	8584	Stop Cam Interlocking Rod Case Spring Adjusting Screw for 39344
51057 r		Leg Bolt with 1522E, for 126758
51057 r		" Cross Member Bolt with 1522E, for 126758
51057r		Rail Bolt with 1522E, for 126758
51251 <b>j</b>	8588	Hand Stop Lever Hinge Screw for 69-8 Machine
52598	7009	Protector Crank Hinge Stud for 63753
*55269		Cylinder for 69-16 and 69-19 Machines, obsolete
55271	5032	Shuttle Race Ring for 55401
55278		Oscillating Rock Shaft complete for all machines except 69-19, Nos. 1513, 6022 and 6489

### NUMERICAL LIST OF PARTS

97

NO.	PLATE	NAME
55283		Thread Take-up Lever 18393 with 79c,
		for all machines except 69-16 and 69-19
*55284		Stop Cam Interlocking Rod Case 18440
		with 1318b, 17855, 17863, 17864, 39222
	· .	39223 and two 1255p, for 18442 and
		18458, obsolete
*55285		Stop Cam Interlocking Rod Case 55418
		with 1318D, 17855, 17863, 17864 and
		39222, for 55304 and 55305
*55296	<u>`</u>	Knife Holder 17825 with 1198c, 17808,
	•	17829 and 18389, for 55306, obsolete
55300	5042	Feed Plate Carrier Bar Block Steady Pin
		for 18365, 18438, 18448, 18451 and
		18486
*55302		Thread Take-up Cam for 18392
55304	·`	Stop Cam Interlocking Rod Case Bracket
00001		complete for 18493, Nos. 1182E, 1196C,
		1204E, 1254c, 1262c, 1508E, 1662c,
		17853, 17859, 17861, 17862, 17872,
		17873, 39346, 55285 and two 898p
55305		Stop Cam Interlocking Rod Case Bracket
00000		complete for 18494, Nos. 1182E, 1196c,
		1204E, 1254c, 1262c, 1508E, 1662c,
		1204E, 1204C, 1202C, 1000E, 1002C, 17853, 17859, 17861, 17862, 17872,
-		17873. 39348, 55285 and two 898D
		Throat Plate 18382 with 1698c, 17828,
55306		50018F and 55296, for all machines
		except 69-11, obsolete
		Feed Cam with two each 1192c, 17874
55308		and four 190J, for 69-17 Machine
55000		Feed Cam with two 1192c, four each 190J,
55309		and 17874, for 69-18 Machine
65010	8582	Knife (needle thread) for 55323
55319 55320	8582	" (shuttle thread) for 55323 and
00020	6964	55398
55321	8582	Knife (stationary) for 55329, 55330,
55521	0004	55333, 55336 and 55404
*55322		Knife (stationary) Bracket for 55324
55323		" Holder 17825 with 1198c, 17829,
00020		55319 and 55320, for 55329, 55330,
		55333 and 55336
55324	8586	Throat Plate with 55322 and two 42639,
00041	0000	for 55327, 55328, 55332 and 55335
55325	8586	Throat Plate Needle Hole Bushing (large
00040	0000	needle hole) for 55327 and 55403
55326	8586	Throat Plate Needle Hole Bushing (small
00040	0000	needle hole) for 55328

,<del>,,</del> `

18202 - 7

1

્રો

Ŭ.

1.

स्टिक्स स्टिप्स स्टिप्स मान

NO.	PLATE	NAME
55327	<u> </u>	Throat Plate 55324 with 55325 and two
# # 900		1208b, for 55329
55328		Throat Plate 55324 with 55326 and two 1208b, for 55330
55329	<u> </u>	Throat Plate complete for 69-5, 69-8,
		69-15, 69-17 and 69-22 Machines, Nos. 1698c, 17828, 50018F, 50117J, 55321, 55323 and 55327
55330		Throat Plate complete for 69-6, 69-9, 69-10, 69-13, 69-14 and 69-18 Machines, Nos. 1698c, 17828, 50018F, 50117J, 55321, 55323 and 55328
55331	8586	Throat Plate Needle Hole Bushing for 55332
55332		Throat Plate 55324 with 55331 and two 1208D, for 55333
55333		Throat Plate complete for 69-11 Machine, Nos. 1698c, 17828, 50018F, 50117J, 55321, 55323 and 55332
55334	8586	Throat Plate Needle Hole Bushing for 55335.
55335		Throat Plate 55324 with 55334 and two 1208D, for 55336
55336		Throat Plate complete for 69-7 and 69-12 Machines, Nos. 1698c, 17828, 50018r, 50117J, 55321, 55323 and 55335
55376	8585	Feed Across Connection with 21358, 55377 and four 1057E, for 55378 to 55380
*55377	<u> </u>	Feed Across Connection Cap (upper) for 55376.
55378		Feed Across Connection 55376 with 50598c and 55381, for 69-5 to 69-7, 69-10, 69-13 to 69-19 and 69-22 Ma- chines
55379	<u> </u>	Feed Across Connection 55376 with 50598c and 55382, for 69-8, 69-9 and 69-11 Machines
55380		Feed Across Connection 55376 with 50598c and 55383, for 69-12 Machine
55381	8584	Feed Across Shaft Crank (back) Ball Stud for 55378
55382	8584	Feed Across Shaft Crank (back) Ball Stud for 55379
55383	8584	Feed Across Shaft Crank (back) Ball Stud for 55380

#### NUMERICAL LIST OF PARTS **99**

NO.	PLATE	NAME
55384		Arch Clamp Foot (left) 18473 with 219ĸ
		and 63731, for 55386
55385	· .	Arch Clamp Foot (right) 18475 with 219x and 63732, for 55386
55386		Arch Clamp complete for 69-14 and 69-16 Machines, Nos. 1654c, 18367, 18477, 18484, 18486, 55384, 55385, 63734, two each 181D, 1229F, 1547J, 14079, 63733 and four 190J
55387	8583	Stop Cam Interlocking Rod Case for 18492, obsolete
55388	8585	Stop Cam Interlocking Rod Case for 55389
55389		Stop Cam Interlocking Rod Case 55388 with 18443 and two 193J, for 55418
55390	8582	Arch Clamp Foot (left) for 55391
· 55391	<u> </u>	" " " 55390 with 219к
		and 63731, for 55394
55392	8582	Arch Clamp Foot (right) for 55393
55393		" " " 55392 with 219x and 63732, for 55394
55394		<ul> <li>Arch Clamp complete for 69-22 Machine, Nos. 1654c, 18367, 18477, 18486, 55391, 55393, 55396, 63734, two each 181D, 1229F, 1547J, 14079, 63733 and four 190J</li> </ul>
55395	8585	Feed Cam with two each 190, 1192c and 17874, for 69-22 Machine
55396	8582	Feed Plate for 55394
55397	8582	Knife (needle thread) for 55398
55398		"Holder 17825 with 1198c, 17829, 55320 and 55397, for 55404
55399		Knife (stationary) Bracket for 55402
55400		Shuttle Race Body for 55401
55401		Shuttle Race complete for 69-16 and 69-19 Machines, Nos. 55271, 55400 and two each 1289p and 18413
55402	8587	Throat Plate with 55399 and two 42639, for 55403
55403		Throat Plate 55402 with 55325 and two 1208b, for 55404
55404		Throat Plate complete for 69-16 and 69-19 Machines, Nos. 1698c, 17828, 50018r, 50117J, 55321, 55398 and 55403
*55405		Arm with 4449, 17844 and two 164E, for all machines except 69-8

, tê

NO.	PLATE	NAME
*55406		Arm with 4449, 17844 and two 164E, for 69-8 Machine
*55407		Cylinder for all machines except 69-16 and 69-19
*55408		Cylinder for 69-16 and 69-19 Machines
55410	8588	Arch Clamp Foot (left) for 55411
55411		" " " 55410 with 219κ and 63731, for 55414
55412	8588	Arch Clamp Foot (right) for 55413
55413		" " " " 55412 w i t h 219к and 63732, for 55414
55414		Arch Clamp complete for 69-22 Machine,
		Nos. 1654c, 18367, 18477, 18486, 55411, 55413, 55417, 63734, two each 181D, 1229F, 1547J, 14079, 63733 and four 190J (For Singer Clydebank only)
55417	8588	Feed Plate for 55414
55418		Stop Cam Interlocking Rod Case 55389 with 63976 and two 1255D, for 55285.
55431		Starting Lever Rock Shaft for 55432
55432		Starting Lever Rock Shaft complete for 1800 Series Motors, Nos. 32134, 55431, 55433, wood screw 1 in. No. 12 F. H. and two each 2770, 21327 and 27683
55433	<u> </u>	Starting Lever Rock Shaft Chain, 10 <sup>1</sup> / <sub>4</sub> in. long, with 56865, for 55432
56756		Thread Take-up Lever 3072 with 76c, for 69-16 and 69-19 Machines
56812		Oscillating Rock Shaft Hinge Pin 3052 with 1513J, for 16806
56864	5042	Starting Lever Rock Shaft Chain Hook for 14224
56865	8588	Starting Lever Rock Shaft Chain Hook for 55433
60769	3780	Bobbin Winder Tension Bracket for 60770.
60770	3780	Bobbin Winder Tension Bracket com- plete for 41714 and 41716, Nos. 419E, 1562J, 8422, 9780, 43808, 60769 and two 2455
62155	8585	Feed Cam Shaft
62739	8584	Shuttle Bobbin Case for 15277
63726	8582	Arch Clamp Foot Lifting Stud for 63731 and 63732
63731		Arch Clamp Foot Shank (left) with 63726, for 55384, 55391 and 55411

### NUMERICAL LIST OF PARTS

NO,	PLATE	NAME
63732		Arch Clamp Foot Shank (right) with 63726, for 55385, 55393 and 55413
63733	8585	Arch Clamp Foot Spring for 55386, 55394 and 55414
63734	8583	Arch Clamp Frame for 55386, 55394 and 55414
*63736		Face Plate 17724 with 2105, for 17725
*63749		Thread Take-up Cam for 39204
63753		Protector (front of needle) for 39498, Nos.
		1099F, 39489. 39491 to 39494, 39496, 39497, 52598 and two 15261
63788	7205	Button Clamp Arm Hook for 17927 and 63927
63788	7205	Clamp Arm Hook for 17908 and 17947
63811	7205	" " (lower) with two 17992, for 18490
63812	7205	Clamp Arm (upper) for 18490
63927	7205	Button Clamp Arm with 17714 and 63788
		for 63928 and 63929 Button Clamp (universal) complete, for
63928		10 to 50 line thin buttons, for 69-5, 69-6, 69-17 and 69-18 Machines, Nos. 1180J, 1181J, 1182J, 1183J, 17717 to 17719, 39238, 39239, 39242, 39244 or 39246, 39245 or 39247, 39248, 50237x, 63927 and two each 229J and 1175J
63929		Button Clamp (universal) complete, for 26 to 55 line buttons, for 69-15 Ma- chine, Nos. 1180 <i>j</i> , 1181 <i>j</i> , 1182 <i>j</i> , 1183 <i>j</i> , 17717 to 17719, 18464 to 18466, 39242, 39244 or 39246, 39245 or 39247, 50237 <i>x</i> , 63927 and two each 229 <i>j</i> and 1175 <i>j</i>
63973		Table Belt Guide Pulley Shaft (long)Wick (braided cotton) for 39219
63974	<del>`</del> _	Table Belt Guide Pulley Shaft (short)         Wick (braided cotton) for 39220
63975	8583	Pulley (loose) 23/4 in. diam., for 17955
63976	8582	Belt Shifter Clamp for 55418
63981	<u> </u>	Starting Lever Rock Shaft complete for 25291, Nos. 2770, 7124, 14224 and two each 16128 and 27683
120346	4079	Oiler (copper plated) with 120347 (Attach- ments and Accessories)
120347	4079	Oiler Spout, 9 in. long, for 120346
124674	8583	Arm Side Cover
124706	8589	Button Spacing Gauge Holder for 12495 2
124950	8588	" " for 124952

7

.

÷

ħ.

NO.	PLATE	NAME
124951	8589	Button Spacing Gauge Plate for 124952
124952		Button Spacing Guage complete, Nos. 181 <i>J</i> , 9525, 124706, 124950, 124951 and two each 217 <i>J</i> , 7071 and wood
<b>12</b> 6391	8583	screws 1 in. No. 10 R. H Bobbin Winder Bracket for 55407 and 55408, for 41714 and 41716
126508	9090	Leg for 126758
126509	20332	"Bolt Nut Socket Washer for 126758
126509	20332	" Cross Member Bolt Nut Socket Washer for 126758
126509	20332	Rail Bolt Nut Socket Washer for 126758.
126530	9090	Leg Cross Member, 15 <sup>1</sup> / <sub>2</sub> in. long, for 126758
126532	9090	Rail, 16 in. long, for 126758
126758		Leg with Rail complete for 25297, Nos.
		126530, 126532, two 126508, three 12620 and four each 51057 r and 126509
200383c	8584	Thread Unwinder Spool Rest Rod Set Screw for 202490
201018c	8584	Thread Unwinder Spool Rest Set Screw for 225395
201696j	8584	Thread Unwinder Thread Guide Lock Nut for 225396
202490	7233	Thread Unwinder Spool Stand with 200383c, for 225396
225322	20332	Thread Unwinder Thread Guide Rod Washer for 225324
225324	7233	Thread Unwinder Thread Guide Rod with 208E and 225322, for 225396
225326	20332	Thread Unwinder Thread Guide Position Cup for 225396
225388	7233	Thread Unwinder Spool Rest Rod for 225396
225390	7234	Thread Unwinder Thread Cone Holder, for inverted cones, for 225396
225391	7233	Thread Unwinder Thread Guide for 225396
225395	7233	Thread Unwinder Spool Rest with 201018c, for 225396
225396	7233	Thread Unwinder complete, for two spools, Nos. 201696 <i>j</i> , 202490, 225324, 225326, 225388, 225395, two 225391 and three wood screws ½ in. No. 12

102

.

