Singer 7-22 Singer 7-24

Price List of Parts

DO NOT BUILDING

Numbers

1

7-22 110 7-24

Machines.



THE SINGER MANUFACTURING COMPANY.

INDEX.

	AGE
No. 7-22 Machine	
No. 7-24 "	
Accessories 10 &	19
Belt Shifter 10 &	19
Bobbin Winder	20
Numerical List	21

List of Parts DO NOTMBERMOVE

7-22 10 7-24

MACHINES.

In ordering from this list, use **ONLY** the **PART** number, in the first column.

Each number always indicates the **SAME PART** in whatever list it appears, or for whatever machine

The letters after some of the numbers indicate the style of finish only, as follows:

- A. Hardened, Polished and Plated.
- B. Polished and Plated.
- C. Hardened only.
- D. Polished
- E. Soft, not Polished.

These letters MUST BE USED when they appear in the list, and AFTER the number, as in the list.

In this series

1 to 1500 are Screw Numbers.

1501 " 1800 " Nut

1801 " 2000 " Roller "

2001 and upward are numbers of Machine Parts.

The figures in the second column refer only to the plates, illustrating the parts, and are **NOT TO BE USED** in ordering.

Parts marked with an asterisk (*) are furnished only when repairs are made at factory.

PARTS COMPLETE FOR

7-22 MACHINE.

TWO SHUTTLES, DROP FEED, ADJUSTABLE PRESSER, EITHER VIBRATING OR STATIONARY, BELT SHIFTER.

No. Plate	Name.		Old No.
* 19555	Arm		_
8702 887	" Dowel Pin		3
872 n 900	" Screw	. 10	
11878 838	" Shaft	. 7 00	
11354 830	" " Bushing	. 75	5
437c 899	" Set Screw	. 04	_
11913 825	" Side Cover	. 25	
65р 899	" " Screw		_
11356 896	Balance Wheel with two 354c	. 1 75	6
354c 899	" Set Screw	. 06	
* 19556	Bed	.18 50	
11361 894	" Foot Bracket (left)	. 10	
1136C 894	" " (right)	. 10	-
507E 898	" Bolt with 1515		
1515 890	" " " Nut		- -
19557 863	Cloth Plate	. 1 25	
389 901	" Screw	. 04	_
11363 825	Crank Connecting Rod	. 1 25	206
* 11364	" Cap	. —	_
145E 899	" " " Screw		
565c 898	" " Hinge Scree	w 15	
1513 890	ee ee ee ee	0.5	
2020	Nut	. 05	
19558 863	Face Plate	. 2 00	
161p 901	" Screw	. 04	_
19596	" complete, Nos. 19558 wit	h	
	190, 910o, 11867, 11868, 11878, 11874	1 ,	
	11875, 19582, 19583, 19590 and tw	'0 a ar	
	each 164D and 8800	. 6 25	
19559 873	Feed Bar	. 2 25	
307a 898	" Screw Centre		
1518 890	" Nut		
11367 830	" Cam with two 445c	. 1 00	
445a 900	" Set Screw	. 08	
11868 830	" Connecting Link	85	
565o 898	" Hinge Screw	18)
1513 890		06	
	Nut		
19560 868	Feed Dog		, -
w	hen ordering 19560, give gauge requi		
381д 899	Feed Dog Screw	06	
11870 825	" Forked Connection	1 70	
5650 898	" " Hinge Sc		5 —
0000 000	_		

No.	Plate	Name	Each	Old No.
1513	890	Feed Forked Connection Hinge Scr,		
		Nut	05	_
11371	825	Feed Lifting Rock Shaft	1 40	31
19561	_	" " " 11371 with		
40500	0.00	19562	3 40	_
19562	865	Feed Lifting Rock Shaft Crank with		
108-	. 000	135p and 1861	2 00	
1901	899	Feed Lifting Rock Shaft Crank Clamp-		•
1861	862	ing Screw	05	_
1001	002	Feed Lifting Rock Shaft Crank Roller		
564.	898	and Stud	35	
1508	890	reed Lifting Rock Shaft Scr. Centre,	12	
113017	0110	Nut	06	_
11375	830	Feed Regulator	60	208
5681	898	" Hinge Screw	15	~00
2541	902	" Thumb Screw	40	
11376	825	" Rock Shaft		21 A
11377		" " 11376 with 11379		20
11379	893	" " Crank with 4530	60	22
2117	890	" " " Pin	01	23
4530	899	" " Set Scr	02	
	898	" Screw Centre	12	
1508	890	" " " " Nut	06	
25881	894	Guide	40	34
	902	" Thumb Screw	40	
11522	855	Lifting Presser Bar	1 00	300
11523	856	" " Bell Crank	1 50	307
11524	856	" " Ad-	1 20	050
11525		justing Link	T 90	356
110.00		Lifting Presser Bar Bell Crank Adjusting Link 11524 with 1518, 1828		
		and 2718	1 00	308
611r	·	Lifting Presser Bar Bell Crank Ad-	1 00	000
•	-	justing Link Adjusting Screw	12	
8ı	898	Lifting Presser Bar Bell Crank Ad-	12	
		justing Link Hinge Screw	20	
1828	899	Lifting Presser Bar Bell Crank Ad-		
		justing Link Roller and Screw 372c	25	_
872	898	Lifting Presser Bar Bell Crank Ad-		
		justing Link Roller Screw	12	
1518	890	Lifting Presser Bar Bell Crank Ad-		
		justing Link Roller Screw Nut	04	_
2718	897	Lifting Presser Bar Bell Crank Ad-		
		justing Link Roller Scr. Nut Washer	01	309
11526	889	Lifting Presser Bar Bell Crank Con-		
		nection Stud	75	-
11527		Lifting Presser Bar Bell Crank Con-		
		nection Stud 11526 with 164D, 11528		
	000	and two 858c	95	310
164r	899	Lifting Presser Bar Bell Crank Con-		
		nection Stud Screw	04	

No.	Plate	Name Each U	iu wo.
11528	862	Lifting Presser Bar Bell Crank Con-	
		nection Stud Screw Washer 15	8 1 1
858c	900	Lifting Presser Bar Bell Crank Con-	
		nection Stud Set Screw 03	
11867	857	Lifting Presser Bar Lifter 1 00	-
11531	881	" " Bracket 1 25	805
2117	890	£4 .6 £6 £6 £6	
~11.	000	Pin 01	23
11868	860	Lifting Presser Bar Lifter Hinge Pin 10	_
	900		
0.00	. • • •	Set Screw	~~
11409	827	Lifting Presser Bar Spring 15	50
11869	860	" " Adjusting	
		Block with 5230 1 00	
5230	901	Lifting Presser Bar Spring Adjust-	
		ing Block Set Screw	_
19563	848	Needle Bar 1 00	_
19564	869	" Connecting Link 80	_
5666	898	" " " Hinge	
	-	Screw	
1513	890	Needle Bar Connecting Link Hinge	
		Screw Nut 05	_
19565	869	Needle Bar Connecting Stud with 1290	
		and 445c 1 20	_
129	901	Needle Bar Connecting Stud Clamp-	
		ing Screw	
445	g 900	Needle Bar Connecting Stud Set Scr. 03	
	p 902	" Screw Bushing 20	_
19566		" Clamp with two 207 2 50	_
10000		hen ordering 19566, give gauge required.	
	**		
2269	889	Neeme Clampi IIII	
207	901	bet betew	
11497		Oil Cup	
11917	·	" " Cover 25	
9084	889		
2205	887	" " Latch Spring 04	296
207	901	" " " " Screw 02	
8958		" or Wax Stripper (felt) 03	297
11919	888	" Cup Thread Eyelet 05	
	in 899	" " Screw 05	_
5480		" or Wax Stripper Washer (steel)	
0.00	, , , , ,	for 11497 01	
11918	888	Oil or Wax Stripper Washer (steel)	
1101	, 000	for 11917	_
20'	7 901	Oil or Wax Stripper Washer Screw 02	_
1192	•	" Cup complete, Nos. 2205, 5480,	
IIW.	1 0.00	9084, 11497, 11917, 11918, 11919,	
		two 8953 and three 207 1 25	· —
1184	1 827	7 Oscillating Rock Shaft (steel) 1 75	. —
1189		. Tit Din 76	256
150	ועס פ	Nut 06	· —

	7	
No. Plate	Name Each	Old No.
622o 899	Oscillating Rock Shaft Hinge Pin Scr.	
	Bearing	_
1508 890	Oscillating Rock Shaft Hinge Pin Scr.	
detail one	Bearing Nut	_
11165 897 11842 ——	Oscillating Rock Shaft Oil Pad 01	_
11042 ——	" " 11841 with 6220, 11165, 11398 and two 1508 2 75	
19567 863	Oscillating Shaft	_
11848 —	" " Crank 30	
11849 830	" " 11848 with	
	453c, 1513 and 1885	_
2117 890	Oscillating Shaft Crank Pin 01	23
1885 90 0	" " Roller & Scr.	
4540 **-	Stud	
1513 890	Oscillating Shaft Crank Roller and	
100 000	Screw Stud Nut	_
190 899	Oscillating Shaft Crank Roller Cap Screw	
5968 887	Oscillating Shaft Crank Roller Cap	_
5500 001	Screw Washer 02	
458a 899	Oscillating Shaft Crank Set Screw 02	
19568 866	Shuttle (cylinder), 8-in. diam. (in-	
	side), with 11910 6 00	_
Wi	hen ordering 19568, give gauge required.	
19569 866	Shuttle (cylinder), 3-in. diam. (out-	
	side), with 11910 6 00	_
11910 833	Shuttle Bobbin (solid and hardened). 25	_
19570 867	" Cylinder for 19568 2 50	
19571 867	" " 19569 2 50	
8961 890	minge I in 02	
14529 889	Laten for 19900 19	
11853 888 12002 888	10000 10	
12002 838 11854 833	" " Pin 01 " " Spring 03	
590r 901	" " Screw. 02	
19572 864	" Driver with 448c 5 00	
	hen ordering 19572, give gauge required.	
12591 879	Shuttle Driver Pin 10	
448o 900	" Set Screw 09	
19573 867	" Frame for 19568 2 75	
19574 867	" " 19569 2 76	i —
19575 864	" Race Back (inside) 1 00	
19576 864	" " (outside) 1 00)
11833 889		
19577 864		
82 _D 901	" " " Screw 18	
19578 864	Douy 9 V	
12591 879	Dowel Liff IC	
123E 901	" " Screw 06	,

	8
No. Plate	Name Each Old No-
19579	Shuttle Race complete, Nos. 19575,
	19576, two each 32D, 19577 and four
	11838 7 50
Wh	en ordering 19579, give gauge required.
773c 901	Shuttle Tension Regulating Screw 05 -
19580 866	" Spring for 19568 40
19581 866	19569 40 —
8879 887	Tension Friction Washer (felt). Old
	No. 171, No. 5 Machine 01
11043 897	Tension Friction Washer (steel) 03
1560 890	" Regulating Thumb Nut 04 -
8905 887	44 44 44 44
	Washer 01 361
850р 902	Tension Screw Stud
8791 888	Spring
11044 897	WHEEL
19582 885	" (wheel) complete, Nos. 850D,
	1560, 8791, 8905, 11043, two 11044
19583 869	I life at Dyelet for Toose
19584 869	(double) 101 2000
166р 899	Octow 1
11873 860	Cuara for 19000
19585 869	" Retainer Bracket
180р 901	
2102 888	17180 111111111
1560 890	" " Regulating Thumb Nut 04 —
8905 887	Thread Retainer Regulating Thumb
9800 991	Nut Washer 01 361
915p 908	Thread Retainer Screw Stud 15
2103 888	" Spring 03 85
19586 865	" Thread Guide Pin . 05 -
19587	" complete, Nos. 19585,
10001	19586, two each 1560, 2108, 8905
	and four 2102 1 90 —
11428 827	Thread Take-up Cam (steel) with 4340 5 00 80
8873 887	" " Pin 05 81
484c 899	" " Set Screw 04 -
19588	" Lever 1 40 -
19589 864	" 19588 with 1518
1,000 001	and 1845 1 75
567p 898	Thread Take-up Lever Hinge Screw. 15 -
1845 899	" Roller and Scr.
	Stud
1518 890	Thread Take-up Lever Roller and
••	DCIEW DURITION
11874 857	Thread Take-up Spring
164D 899	" Scr 04 —
8800 890	WARRIEL OF SO

	9		
No. Plate	Name	Each (Old No.
11875 857	Thread Take-up Spring Regulator	60	
164p 899	" " " " Scr.	04	
8800 890	16 16 66 64 48		
2000 000	Washer	06	90
19590 865	Thread Take-up Spring Thread Guard	05	
190 899	te te te te te		
	Screw	03	
19591	Throat Plate Body	1 40	
19592 868	" Needle Hole Strip	60	
401p 899	ser.	02	_
19593 868	" complete, Nos. 19591,		
	with two 19592 and four 401p	2 50	
When orde	ring 19591, 19592 or 19593, give gauge	requi	red.
381p 899	Throat Plate Screw	06	
19594	Vibrating Presser Bar	1 00	_
11559 859	" Cap Bracket		005
11,00	(upper)	50	335
11560 859	Vibrating Presser Bar Cap Bracket		
	(lower)	50	336
128E 901	Vibrating Presser Bar Cap Bracket		
	Screw (inside)	04	
612E	Vibrating Presser Bar Cap Bracket		
	Screw (outside)	06	
11561 859	Vibrating Presser Bar Guide Bracket	2 00	839
2049 853			
#010 OGG	Pin	01	236
681p 862	Vibrating Presser Bar Hinge Screw	08	
11563 862	" " Spring Stud	40	337
190 899	ec se ce ce se	00	
	Screw	03	. –
11564 862	Vibrating Presser Bar Spring Stud		
	Spring	02	338
11565 859	Vibrating Presser Bar Stop complete,		
	Nos. 682p. 3146, 11566 and 11567.	. 40	
11566 862	Vibrating Presser Bar Stop Block	. 25	342
3146 889	ee in the te		
	Washer (front)	. 01	348
11567 862		ζ	
	Washer (inside)	. 01	1 344
682D 862	Vibrating Presser Bar Stop Thum	b	_
	Screw	. 10	
19595 884		. 2 50) -:-
164p 899			4
101000			

ACCESSORIES.

No.	Plate.	Name.	Each.	Old No.
25957	895	Oiler with 4½-in. spout. Old No. 570,	,	
		A. & A	12	
25958		Oiler Spout, 4½-in. Old No. 571,		
		А. & А	04	_
26026	895	Screw Driver. Old No. 393, A. & A.	10	
11831	895	" " 5-in. blade	20	
8908	894	Wrench for 3540	10	351
8909	894	" ' 1518 and 1518	15	352
8910	894	" 1508	25	_

BELT SHIFTER PARTS.

No. Plate.	Name.	F., . h	Old No.
11446 890	Cord Eyelet	04	106
11447 874	" Pulley	35	107
567p 898	" "Screw	15	
5667 ——	Foot Lever	15	_
5669 ——	" " Bracket	10	_
6439	" 'Chain (length, 36 to 45		
	inches)	20	_
In	ordering No. 6439, state length require	ed.	
5671 897	Foot Lever Hinge Pin	01	
5672 895	" Lifting Spring	08	
5668 895	" 5667 with 5669 and 5671	40	_
11940 896	Fork	75	
434c 899	" Set Screw	04	
11941 896	Frame with 8804 and two 4840	1 75	
8804 892	" Handle	30	101
11450 828	Guide Rod	30	108
2117 890	" " Pin	01	28
11948 896	Pulley (fast) with two 854c	1 10	_
354 a 899	" Set Screw	06	_
11944 896	" (loose)	1 00	
11459 897	" Collar with two 448c	25	98
448o 900	" " Set Screw	03	
11451 828	Slide Rod	75	102
11453 887	" Collar with two 4480	25	103
448c 900	" " Set Screw	03	-
2117 890	" " Pin		23
11942 828	" " Spring	15	_
11458 887	" " Collar with two 448c		103
448c 900	" " Set Screw		_
11945 ——	Belt Shifter complete, Nos. 567p.		
	5668, 5672, 6489, 11446, 11447, 11450		
	11451, 11459, 11940 to 11944, two		
	each 2117 and 11453	7 50	

PARTS COMPLETE FOR

7-24 MACHINE.

FOR BUFF WHEELS NOT MORE THAN AINCH THICK, WITH ATTACHMENT FOR MAKING CIRCULAR ROWS OF STITCHES AND AUTOMATICALLY CHANGING FROM EACH FINISHED ROW TO THE BEGINNING OF THE NEXT.

Na	Plate.	Hallic. —	ach. Ole	d No.
* 19555		Arm1	8 50	-
8702	887	· Dowel Pin	15	3
•	g. 900	" Screw	10	
11878	888	" Shaft	7 00	
11354	830	" Bushing	75	5
	c 899	" Set Screw	04	
11913	825	" Side Cover	25	
	р 899	" " Serew	15	_
8708		" Spool Pin	05	72
11356		Balance Wheel with two 3540	1 75	6
	c 8 99	" Set Screw	06	_
* 19597		Bed	18 50	
19598		" Extension with 19633	6 00	_
12591		" Dowel Pin	10	
	E 901	" Screw	06	·
11361		· Foot Bracket (left)	10	
11360		" " (right)	10	_
	E 898	" " Bolt with 1515,	02	
1515		" Nut		_
) E 862	· Front Bearing Clamping Screw	06	
1959		Buff Wheel Clamp Carrier with 19614	1 50	_
1960		" " Cap	50	_
12590		" Pin	. 03	
69		Ser	. 04	
1960		Locking	g	
1000	. 0.0	Rack with 19614	. 3 00	_
1960	2 876	Buff Wheel Clamp Carrier Locking	.	
		Rack Hinge Bracket with two 453	o 1 50	_
1960	3 878	Buff Wheel Clamp Carrier Locking	g	
•		Rack Hinge Bracket Hinge Pin	, 25	_
202	2 879	Buff Wheel Clamp Carrier Locking	g	
		Rack Hinge Bracket Pin	. 01	
45	3c 899	Buff Wheel Clamp Carrier Lockin	g	
		Rack Hinge Bracket Set Screw	. 02	_
38	31E 899	Buff Wheel Clamp Carrier Lockin	g	
		Rack Screw	. 06	
1960)4	Buff Wheel Clamp Carrier Rac	k	
_,-		Latch, Nos. 19605 to 19608	. 1 35	_
1966	95 87	Buff Wheel Clamp Carrier Rack Late	h	
_50.		Bracket with 4530	. 75	
203	22 87	Buff Wheel Clamp Carrier Rack Late	h	
		Bracket Pin	. 01	_

	1.2			*				
No Plate	Name	Fach	Old No.		No.		Name Each O	ld No.
458c 899	Buff Wheel Clamp Carrier Rack Latch	Laun	olu III.	İ	19614		Buff Wheel Clamp Carrier Weight	
	Bracket Set Screw	00					Connection Hook for 19599 05	_
19606 880	Dog What Charles	02			19622	881	Buff Wheel Clamp Carrier Weight	
10000 000	Buff Wheel Clamp Carrier Rack Latch				•		Connection Pulley	
40.00	Pin	30			19623	880	Buff Wheel Clamp Carrier Weight	
19607 880	Buff Wheel Clamp Carrier Rack Latch				10000	000	Connection Pulley Bracket 30	_
	Pin Head	25			101	200	- · · · · · · · · · · · · · · · · · · ·	
19608 879	Buff Wheel Clamp Carrier Rack Latch				1641	899	Buff Wheel Clamp Carrier Weight	
	Spring	05					Connection Pulley Bracket Screw 04	_
19609 881	Buff Wheel Clamp Carrier Sliding	0.,			9171	900	Buff Wheel Clamp Carrier Weight	
40000 001							Connection Pulley Screw 12	
0040 050	Flange with 453c	75			19624	881	Buff Wheel Clamp Carrier Weight	
2049 853	Buff Wheel Clamp Carrier Sliding			•			Eyelet for 19617 and 19618 05	_
	Flange Pin	01	236		19625	881	Buff Wheel Clamp Carrier Weight	
453a 899	Buff Wheel Clamp Carrier Sliding				10000	001		_
	Flange Set Screw	02			10000	000		
19610 880	Buff Wheel Clamp Carrier Sliding				19626	880	Buff Wheel Clamp Spindle with three	
	Flange Shaft	15					19627 1 00	
19611 880	Buff Wheel Clamp Carrier Sliding	1,,		:	19611	880	Buff Wheel Clamp Spindle Gear with	
10011 000		~~					462c	
0040 000	Flange Gear with 462c	75	_		2049	853	Buff Wheel Clamp Spindle Gear Pin 01	236
2049 853					4626	- — c	" " Set	
	Flange Gear Pin	01	236	i			Screw	_
462c	Buff Wheel Clamp Carrier Sliding)	19627	879	Buff Wheel Clamp Spindle Spur 05	
	Flange Gear Set Screw	02			19628		" " Washer 15	_
19612 876	Buff Wheel Clamp Carrier Sliding						" " Ser. 10	
	Rack with 19613	2 00				900	001. 10	
685p	Buff Wheel Clamp Carrier Sliding	~ 00	_		19629		Cloth Plate 2 00	
0000		.~			389		" " Screw 04	
0004 000	Rack Screw	tõ			11363	825	Crank Connecting Rod 1 25	206
8734 886	Buff Wheel Clamp Carrier Sliding				* 11364		" Сар —	-
	Rack Spring	08			145	E 899	" " Screw. 04	_
19613 ——	Buff Wheel Clamp Carrier Sliding				565	o 898 °	" " Hinge Screw 15	_
	Rack Spring Hook for 19612	05	_		1513		ic ii ii le	
19614	Buff Wheel Clamp Carrier Sliding				1010	000	Nut	
	Rack Spring Hook for 19601	05			11865	955	Face Plate 2 00	_
792a 903	Buff Wheel Clamp Carrier Sliding	0.,				D 901	" " Screw 04	_
1020 500		043		7			Deleti IIII III III III III	
10015 000	Rack Stop Screw	03			11866		complete, 110. 11000 with	
19615 880	Buff Wheel Clamp Carrier Stop Dog	30					190, 910c, 11867, 11868, 11871 to	
164 m 899							11876, two each 164p and 8800 5 75	_
	Screw	04	_	9	19630	877	Feed Bar 4 00	
19616 878	Buff Wheel Clamp Carrier Stop Plate	25			307	o 898	" " Screw Centre 06	
691	66 +6 64 E6 16			1	1513		" " Nut 05	
	Screw	04			11367		" Cam with two 4450 1 00	12
19617 878	Buff Wheel Clamp Carrier Weight					o 900	" " Set Screw 08	_
	(3 lbs.) with 19624 and 19625	30					DCU DCICHTITITITITITITITITITITITITITITITITITI	16
19618 878	Buff Wheel Clamp Carrier Weight				11368		Connecting Diam.	
-	(4 lbs.) with 19624 and 19625	35		-	565	o 898	Tinge belew 10	
19610	Buff Wheel Clamp Carrier Weight	9.1			1513	890	16 16 16 16	
10010		10					Nut	
10000 0**	Connection (belt) with 19621	10			19631	879	Feed Dog 1 00	_
19620 879	Buff Wheel Clamp Carrier Weight			:	19632	877	" Carrier with 8077 2 00	_
	Connection Guide Pin for 19641	03			568	o 898	" " Hinge Screw 15	_
19621 ——	Buff Wheel Clamp Carrier Weight				8784		" " Spring 08	
	Connection Hook for 19619	02	_			879	" " Hook for	
	. = 3*			;	0011	019	1963201	
				-			200001111111111111111111111111111111111	

No. Plate	. Name	Each	Old No.	-		B	Name Each Old No.
19633 879						Plate	
	19598	05	_		11526	889	Lifting Presser Bar Bell Crank Con- nection Stud
919 o 900		06			44500		
11370 825	" Forked Connection		207		11527		Lifting Presser Bar Bell Crank Con-
565c 898	" " Hinge Scr.	15	_				nection Stud 11526 with 164p, 11528 and two 858c
1513 890	9				404	200	tille the cocci
	Nut	05			164	D 899	Lifting Presser Bar Bell Crank Con- nection Stud Screw
11371 825	Feed Lifting Rock Shaft	1 40	31				nection of the control of the contro
11372	" " " 11371 with				11528	862	Lifting Presser Bar Bell Crank Con- nection Stud Screw Washer
	11374	2 35	29				neevion Budd Ediev Washer
11874 830	Feed Lifting Rock Shaft Crank with				858	o 90 0	Lifting Presser Bar Bell Crank Con-
	453c and 1861	95	_	+			nection Stud Set Screw 08 —
2117 890	Feed Lifting Rock Shaft Crank Pin.	01	23		11867		Lifting Presser Bar Lifter 1 00 —
1861 862	Roller				11531		" " Bracket 1 25 305
	and Stud	35	_		2117		" " Pin 01 28
453o 899	Feed Lifting Rock Shaft Crank Set				11868		" " Hinge Pin. 10 —
	Screw	02	_		910	o 90 0	
564a 898		12	-				200
1508 890					11409		Lifting Presser Bar Spring 15 50
44055 000	Nut	06	_		11869	860	Block with 5230 1 00 —
11875 830	9	60	208		500	o 901	Lifting Presser Bar Spring Adjusting
568r 898	Ittilge Gerew	15	_		020	0 501	Block Set Screw
254д 902	I Humb Rolewiiiii	40	<u> </u>		11380	828	Needle Bar 1 00 35
11376 825			21 A		11381		" Connecting Link 80 298
11377	11010 WILL 11010		20			io 898	" " Hinge
11879 898	Olding with 2000	60	22		300	000	Screw 15 —
2117 896	1 111,	01	23		1518	890	Needle Bar Connecting Link Hinge
453a 899	Det Detem	02					Screw Nut 05 —
564o 898	belew behite	12			11388	887	Needle Bar Connecting Stud with
1508 890	11 116	06	_				two 445c
19634 880		35			448	5o 900	Needle Bar Connecting Stud Set Scr. 03 -
19635 876	-		_		258	3D 899	" Screw Bushing 20 -
691	DOIGHT	04			1184	7 888	" Clamp with 245 and 11385 75 —
11522 855	8		800	•	1138	5 890	" Gib 15 40
11523 856	Den Claux	T 90	307		24	5 899	" Set Screw 03 —
11524 856	ing Link	1.50	856		1149	7 —	Oil Cup 80 —
11595	Lifting Presser Bar Bell Crank Adjust-	1 00	000			7 —	" " Cover
11020	ing Link 11524 with 1518, 1828 and				908	4 889	
	2718	1.80	308		220	5 887	" " Latch Spring 04 296
611p	Lifting Presser Bar Bell Crank Adjust-	1 00	000		20	7 901	" " Screw 02 —
VIID —	ing Link Adjusting Screw	12	_		18	5D 899	" " Screw 05 —
9n 909	Lifting Presser Bar Bell Crank Adjust-	1~			1191	9 888	
00 000	ing Link Hinge Screw	20			895	3	" or Wax Stripper (felt) 03 297
1828 899	Lifting Presser Bar Bell Crank Adjust-	~0			548	0 887	
1000 081	ing Link Roller and Screw 3720.	25	_				for 11497 01 —
272a 205	Lifting Presser Bar Bell Crank Adjust-	~0			1191	8 888	" -
9160 080	ing Link Roller Screw	12	_				for 11917 03 —
1518 890	Lifting Presser Bar Bell Crank Adjust-	-~			20		- 37 AGAN \$100
1010 000	ing Link Roller Screw Nut	04			1192	1 825	
2718 897	Lifting Presser Bar Bell Crank Adjust-	VI					9084, 11497, 11917, 11918, 11919,
W110 00	ing Link Roller Screw Nut Washer	01	309	1			two 8953 and three 207 1 25 —
	Note: 1.dv II mode:	V.		-			

No.	Plate	Name	Ea	ıch	Old No.	,
11841	827	Oscillating Rock Shaft (steel)	1	75		
11398	827	" " Hinge Pin	-	75	256	
1508	890	£ 14 14 14 14 14		••	200	
		Nut		06	_	;
622c	899	Oscillating Rock Shaft Hinge Pin				
		Screw Bearing		15	_	
1508	890	Oscillating Rock Shaft Hinge Pin				
		Screw Bearing Nut		06		?
11165	897	Oscillating Rock Shaft Oil Pad		01	_	
11842		" " 11841 with				•
		622c, 11165, 11398 and two 1508	2	75		<u> </u>
11850	825	Oscillating Shaft				v.
11393	887	" Collar with two 4530		10	354	i.
453c	899	" Set Screw		02	_	
11848		" " Crank		30		
11849	830	" " 11848 with				
		4580, 1513 and 1885		75		N.
2117	890	Oscillating Shaft Crank Pin		01	23	
1885	900	" " Roller and				
1810	000	Screw Stud		40	_	V
1513	890	Oscillating Shaft Crank Roller and				
100	000	Screw Stud Nut		05		
190	899	Oscillating Shaft Crank Roller Cap Scr.		03		
59 68	887	Washer		02		
4 53a	899	Oscillating Shaft Crank Set Screw		02		
19686		Shuttle (cylinder), 3-in. diam., with		0.0		1
10000	_	11910	c	۸۸		
11910	833	Shuttle Bobbin (solid and hardened).	v	25		i
11852	883	" Cylinder	9			
8961	890	" Hinge Pin	~	02	63	
11858	833	" Latch		15		•
12002	833	" " Pin		01		
11854	888	" " Spring		03	_	m
590 E		" " Screw		02	_	
11856	830	" Driver with 4530	1	75		
2117	890	" Pin	•	01	23	į
458c		" Set Screw		02		
19637	881	" Frame	2	75	_	i
19638	877	" Race Back		00	_	1
11833	889	" " Dowel Pin	-	01		i i
11834	830	" " Spring		25	_	
32r	901	Screw		15	_	
19639	877	" Body	2	75		
11837	825	" Frame with 11838				
11888	889	" " Position Pin		08	_	
19640		" complete, Nos. 32D,				,
		11834, 19638, 19639 and two 11833.	4	00		1
1851	899	Shuttle Race Screw		05		
773c	901	Tension Regulating Screw		05		
8964	833	" " Spring		40	360	

	11		
No. Plate	Name	Each	Old No.
11043 897	Tension Friction Washer (steel)	03	
8879 887	" " (felt), Old		
	No. 171, No. 5 Machine	01	
1560 890	Tension Regulating Thumb Nut	04	
8905 887	*** *** **		
050 000	Washer	01	361
850p 902	Tension Screw Stud	25	
8791 888	" Spring	10	320
11044 897	" Wheel	75	-
11871	" (") complete, Nos. 850p,		
	1560, 8791, 8905, 11043, 11044 and		
	two 8879	1 25	
11872 861	Thread Eyelet for 11866	05	
11873 860	" Guard " "	03	_
11547	" Retainer Bracket	30	328
158р 901	" Screw	03	_
2102 888	" Disc	05	84
1560 890	" Regulating Thumb		
0005 005	Nut	04	
8905 887	Thread Retainer Regulating Thumb		
499 040	Nut Washer	01	361
633D 862	Thread Retainer Screw Stud	10	
2103 888	oping	03	85
2049 853	rineau Guide Fin.	01	2 36
11546 859	complete, mos. dood,		
	1560, 2049, 2103, 8905, 11547 and		
	two 2102	60	327
11428 827	Thread Take-up Cam (steel) with 484c		80
8873 887	гш	0/5	81
484c 899	bet berew	04	_
11844	Meyel	1 20	
11845 856	" " 11844 with 1518 and 1845	1 50	321
567p 898	Thread Take-up Lever Hinge Screw.	15	921
1845 899	" " Roller and	19	_
1040 000	Screw Stud	30	
1518 890	Thread Take-up Lever Roller and	•	
	Screw Stud Nut	04	
11874 857	Thread Take-up Spring	15	
11875 857	" " Regulator	60	_
164р 899			
	Screw	04	_
8800 890	Thread Take-up Spring Regulator		
	Screw Washer	06	90
164n 899	Thread Take-up Spring Scr	04	-
8800 890	" " Washer	06	90
11876 861	' " Thread		
	Guard	10	_
190 899	Thread Take-up Spring Thread		
	Guard Screw	03	_
19641	Throat Plate Body with 19620	1 00	_

No.	Plate	Name	Each (ld No.
19642		Throat Plate Needle Hole Strip	50	-
401τ	899	" " Scr.	02	_
19643	879	" complete, Nos. 19641,		
		19642 and two 401D	1 50	_
381r	899	Throat Plate Screw	06	_
19644	876	Vibrating Presser Bar	2 00	_
115 59	859	· · · · · · Cap Bracket		
		(upper)	50	335
11560	859	Vibrating Presser Bar Cap Bracket		
		(lower)	50	336
1281	g 901	Vibrating Presser Bar Cap Bracket		
		Screw (inside)	04	_
612	B	Vibrating Presser Bar Cap Bracket		
		Screw (outside)	06	
11561	859	Vibrating Presser Bar Guide Bracket	2 00	339
2049	853	Pin	01	236
001	- 000	Vibrating Presser Bar Hinge Screw.	08	
11563	ъ 862 862	" " Spring Stud		337
1905	899	tt (1 tt 41 tt		
100	Qua	Screw	03	_
11564	862	Vibrating Presser Bar Spring Stud		
		Spring	02	388
11565	859	Vibrating Presser Bar Stop com-		
		plete, Nos. 682D, 3146, 11566 and		
		11567	40	341
11566	862	Vibrating Presser Bar Stop Block	25	342
3146	889	17 1 (01	343
	040	Washer (front) Vibrating Presser Bar Stop Block	, 01	010
11567	862	Washer (inside)	01	344
000	ъ 862	Vibrating Presser Bar Stop Thumb)	
004	D 002	Screw		
19645	879	Vibrating Presser and Stretching Foo		_
	o 908	ti ti ti ti ti		
001	0 000	Hinge Screw	. 10	_
1620	903	Vibrating Presser and Stretching Foo	t	
10.00	. 000	Hinge Screw Nut	. 03	
25837	·	Vibrating Presser and Stretching Foo	t	
		Spring	. 05	_
19647	879	Vibrating Presser and Stretching Foo	t	
		Spring Stud	. 05	
212	e 908			
		Stop Screw	. 04	_

ACCESSORIES.

No. Plate,	Name.	Each.	Old No.
25957 895	Oiler with 44-in. spout. Old No. 570,		
	Α. & Λ	12	_
25958	Oiler Spout, 44-in. Old No. 571, A. & A.	04	
26026 895	Screw Driver " " 393, "	10	_
11831 895	" 5-in. Blade	20	_
8908 894	Wrench for 354c	10	351
8909 894	" " 1513 and 1518	15	352
8910 894	" " 1508	25	002
0010 001	1000	20	
	BELT SHIFTER.		
No. Plate	Name	Each	Old No.
11446 890	Cord Eyelet	04	106
11447 874	" Pulley	35	107
567p 898	" Screw	15	_
5667	Foot Lever	15	_
5669	" Bracket	10	
6439	" Chain (length, 36 to 45		
	inches)	20	_
In o	ordering No. 6439, state length require	d.	
5671 897	Foot Lever Hinge Pin	01	_
5672 895	" " Lifting Spring	03	_
5668 895	" 5667, with 5669 and 5671.	40	_
11940 896	Fork	75	_
434c 899	" Set Screw	04	
11941 896	Frame with 8804 and two 434c	1 75	_
8804 892	" Handle	30	101
11450 828	Guide Rod	30	108
2117 890	" " Pin	01	28
11943 896	Pulley (fast) with two 354c	1 10	
354o 899	" " Set Screw	06	_
11944 896	" (loose)	1 00	_
11459 897	" Collar with two 448c	25	98
448a 900	" Set Screw	03	_
11451 828	Slide Rod	75	102
11453 887	" Collar with two 448c	25	103
448a 900	" " Set Screw	08	_
2117 890	" Pin	01	23
11942 828	" Spring	15	
11453 887	" " Collar with two 4480		103
448c 900	" " Set Screw		-
11945	Belt Shifter complete, Nos. 567D,		_
_101-7	5668, 5672, 6439, 11446, 11447, 11450,		
	11451, 11459, 11940 to 11944, two		
	each 2117 and 11453		
	CHOM WALL BURNE ALEGO: 111111111111111111111111111111111111	,0	

BOBBIN WINDER (HAND) FOR MACHINE BED.

No. Plate	Name		Old No.
11755 ——	Belt	05	_
11756 ——	" 11755 with 25028. Old No. 104,		
	No. 11 Machine	05	
25028 889	Belt Hook	01	371
135ъ 899	Bobbin Winder Screw	05	
11758 858	Frame. Old No. 101, No. 11 Mach	50	
11759 858	Pulley. " " 103, " " "	25	_
11760 892	" Driving Wheel	50	366
8380 893	" " Handle	03	
11762 893	" " " Stud	10	_
8382 887	£\$ \$4 £6 £1 £4		
	Washer	01	
11761 859	Pulley Driving Wheel Handle com-		
	plete, Nos. 8380, 8382 and 11762	10	369
11763 887	Pulley Driving Wheel Stud	10	367
2269 889	" " " Pin,	01	153
11764 888	" " Washer.	01	368
11765 858	Spindle, Old No. 102, No. 11 Mach.	40	_
11754 855	Bobbin Winder complete, Nos. 2269,		
	11756, 11758, 11759, 11760, 11761,		
	11763, 11764 and 11765. Old No.		
	100, No. 11 Machine		_

Numerical List of Parts.

No. Plate		Each.	Old No.
8p 898	Lifting Presser Bar Bell Crank Ad-		
	justing Link Hinge Screw	20	_
32n 901	Shuttle Race Back Spring Screw	15	_
65 _D 899	Arm Side Cover Screw	15	
123r 901	Shuttle Race Screw for 7-22 Machine.		
123 թ 901	Bed Extension Screw " 7-24 "	06	_
128E 901	Vibrating Presser Bar Cap Bracket	;	
	Screw (inside)	04	
129D 901	Needle Bar Connecting Stud Clamping		
405 000	Screw for 7-22 Machine		_
135D 899	Feed Lifting Rock Shaft Crank Clamp-		
	ing Screw for 7-22 Machine	05	_
185n 899	Oil Cup Screw	05	_
135р 899	Shuttle Race Screw for 7-24 Machine.		
135ъ 899	Bobbin Winder Screw for 11754	05	-
145E 899	Crank Connecting Rod Cap Screw	04	_
158p 901	Thread Retainer Bracket Screw for		
	7-24 Machine		
161p 901	Face Plate Screw	04	
164r 899	Buff Wheel Clamp Carrier Stop Dog	•	
	Screw for 7-24 Machine	04	
164 g 899	Buff Wheel Clamp Carrier Weight		
	Connection Pulley Bracket Screw		
	for 7-24 Machine	04	
164 _D 899	Lifting Presser Bar Bell Crank Con-		
	nection Stud Screw	04	
164 _D 899	Thread Take-up Spring Regulator Scr.	04	
164р 899	ocrew	04	
164 _D 899	Vibrating Presser Foot Screw for 7-22		
	Machine	04	
166D 899	Thread Eyelet Screw for 7-22 Mach	07	
180р 901	" Retainer Bracket Screw for		
	7-22 Machine	03	_
190 899	Oscillating Shaft Crank Roller Cap		
	Screw	60	
190 899	Thread Take-up Spring Thread Guard		
	Screw	03	_
190 899	Vibrating Presser Bar Spring Stud Scr.	03	
207 901	Needle Set Screw for 7-22 Machine	02	
207 901	Oil Cup Cover Latch Spring Screw	02	
207 901	Oil or Wax Stripper Washer Screw	02	
212o 903	Vibrating Presser and Stretching Foot		
	Stop Screw for 7-24 Machine	04	•
245 899	Needle Clamp Set Screw for 7-24 Mach.	03	_
254p 902	Feed Regulator Thumb Screw	40	
254 _D 902	Guide Thumb Screw for 7-22 Mach.	40	
257р 902	Needle Bar Screw Bushing for 7-22		
	Machine	20	_

•

	_					No. Plate	Name	Each	Old No.
No. Plate	, and	ch (Old No	•		565o 898	Crank Connecting Rod Hinge Screw.	15	_
258p 899	Needle Bar Screw Bushing for 7-24					565a 898	Feed "Link Hinge Screw	15	
	Machine	20	-			5650 898	" Forked Connection Hinge Screw.	15	
307o 898	Feed Bar Screw Centre	06	_			566c 898	Needle Bar Connecting Link Hinge		
354o 899		06					Screw	15	
854c 899	Belt Shifter Pulley (fast) Set Screw					567р 898		15	
00±0 000	for 11943	06	_			567р 898			
970, 909	Lifting Presser Bar Bell Crank Ad-					0010 000	11945	15	
3120 080	justing Link Roller Screw	12	_		1	568a 898			
001-000	Buff Wheel Clamp Carrier Locking					2000 000			
991E 999	Rack Screw for 7-24 Machine	06				£00 000	7-24 Machine	15	
	TEACH COLON TO: V = 2 = ====	06			*		Feed Regulator Hinge Screw	15	_
381D 899	Feed Dog Screw for 1-22 Machine	06					Shuttle Cylinder Latch Spring Screw	02	_
381р 899		04				611p -—	Lifting Presser Bar Bell Crank Ad-		
389 901	Citti I late cerem	02					justing Link Adjusting Screw	12	_
401 p 899	I III ORG I TRUE I TOTO CELLE					612E —-	Vibrating Presser Bar Cap Bracket		
434o 899	Dell Sillici I our ser seren I	04					Screw (outside)	06	
484c 899	Thread Take-up Cam Set Screw	04				622c 899	Oscillating Rock Shaft Hinge Pin		
437c 899	Arm Shaft Bushing Set Screw	04	_				Screw Bearing	15	_
445o 900	Feed Cam Set Screw	03	_	•		633р 863	Thread Retainer Screw Stud 7-24		
445c 900	Needle Bar Connecting Stud Set Scr	03	_				Machine	10	_
448o 900	Belt Shifter Pulley (loose) Collar Set					6570 908	Vibrating Presser and Stretching Foot		
	Screw for 11459	03	_				Hinge Screw for 7-24 Machine	10	_
448a 900	Belt Shifter Slide Rod Collar Set					670E 862	Bed Front Bearing Clamping Screw		
****	Screw for 11453	08		-	:		for 7-24 Machine	06	_
448a 900	and D. Lo. College					681n 862		08	
	Set Screw for 11453	03	_	-		682p 862	0		
448a 900	Shuttle Driver Set Screw for 7-22					0042 004	Screw	10	
1100 000	Machine	03	_	-		685n	Buff Wheel Clamp Carrier Sliding		
453o 899	and the second s					GOOD	Rack Screw for 7-24 Machine		
4990 000	Rack Hinge Bracket Set Screw for					e 01	Buff Wheel Clamp Carrier Cap Screw		
	7-24 Machine	02	3 -	-		001	for 7-24 Machine		
450 000	Buff Wheel Clamp Carrier Rack Latch					201			
4030 899	Bracket Set Screw for 7-24 Machine	03	3 -	_	i.	691	• •	04	
	Bracket Set Strew 101 1-52 Blacket	-			*	244	Screw for 7-24 Machine		
4530 898	Buff Wheel Clamp Carrier Sliding	02	.	-		691		04	
	Flange Set Screw for 7-24 Machine.	۰~	•			773a 90:			_
4530 899	Feed Lifting Rock Shaft Crank Set	02	o _	_		7920 908	Buff Wheel Clamp Carrier Sliding		
	Screw for 7-24 Machine	02		_			Rack Stop Screw for 7-24 Machine.	03	
4530 891	Feed Rock Shaft Crank Set Screw	04	4			850д 909			_
453a 899	Oscillating Shaft Collar Set Screw for		٠			858c 900			
	7-24 Machine	0		_			nection Stud Set Screw		' —
4530 899	Oscillating Shaft Crank Set Screw	0		-		872 g 900	Arm Screw	10	· —
453c 899	Shuttle Driver Set Screw for 7-24 Mach	0	2		1	910o 90) Lifting Presser Bar Lifter Hinge Pir	1	
462o —	- Buff Wheel Clamp Carrier Sliding						Set Screw		-
	Flange Gear Set Screw for 7-24		_			915 _D 90	3 Thread Retainer Screw Stud for 7-22	3	
	Machine	0)2	-			Machine	. 18	-
462c	- Buff Wheel Clamp Spindle Gear Set					917р 90	0 Buff Wheel Clamp Carrier Weigh	t	
2000	Screw for 7-24 Machine)2	_			Connection Pulley Screw for 7-24		
507E 89	8 Bed Foot Bracket Bolt with 1515)2	_		•	Machine		-
2017 00	1 Lifting Presser Bar Spring Adjusting					918n 90	0 Buff Wheel Clamp Spindle Washe		
0800 80	Block Set Screw	1	18	_		910D 00	Screw for 7-24 Machine.) —
564o 89		1	12		1				
		. 1	12						
564o 89	O TOOK DUGITO DOZG CTITATO								

No.	Plate	Name	Each 0	ld No.	No.	Plate	Name	Each (Old No.
919c		Feed Dog Screw for 7-24 Machine	06		210	889	Thread Retainer Disc	05	84
1508	890	" Lifting Rock Shaft Screw Centre			2108	888	" "Spring	03	85
		Nut	06		2117	890	Belt Shifter Guide Rod Pin for 11945	01.	28
1508	890	Feed Rock Shaft Screw Centre Nut	06		2117	890	" " Slide " " " "	01	23
1508	890	Oscillating Rock Shaft Hinge Pin Nut	06		211	890	Feed Lifting Rock Shaft Crank Pin		
1508	890	" " Scr.					for 7-24 Machine	01	23
1000	000	Bearing Nut	06		2117	890	Feed Rock Shaft Crank Pin	01	28
1513	890		• •		2117		Lifting Presser Bar Lifter Bracket		
1019	งยบ	Crank Connecting Rod Hinge Screw	05		211.	000	Pin	01	28
1510	000	Nut.	05	_	211	890	Oscillating Shaft Crank Pin	01	23
1513	890	Feed Bar Screw Centre Nut	00		* 211'		Shuttle Driver Pin for 7-24 Machine	01	28
1513	890	" Connecting Link Hinge Screw	05		220		Oil Cup Cover Latch Spring	04	296
		Nut	05	_			Needle Clamp Pin for 7-22 Machine	01	~~~
1513	890	Feed Forked Connection Hinge Screw			226				
		Nu*	0 5		226	889	Bobbin Winder Pulley Driving Wheel	01	158
1513	890	Needle Bar Connecting Link Hinge					Stud Pin for 11754		100
		Screw Nut	05		271	897			
1518	890	Oscillating Shaft Crank Roller and					justing Link Roller Screw Nut		900
		Screw Stud Nut	05				Washer	01	309
1515	890	Bed Foot Bracket Bolt Nut	01		314	889	Vibrating Presser Bar Stop Block		040
1518	890	Lifting Presser Bar Bell Crank Ad-					Washer (front)	01	343
		justing Link Roller Screw Nut	04		548	887	Oil or Wax Stripper Washer (sterl)		
1518	890		l				for 11497	01	
		Screw Stud Nut			566	7	Belt Shifter Foot Lever for 5668	15	
1560	890	Tension Regulating Thumb Nut	04	_	566	8 895	" " 5667 with		
1560							5669 and 5671 for 11945		_
1000	ODO	Nut		_	566	9	Belt Shifter Foot Lever Bracket for		
1620	903						5668	10	
1020	800	Hinge Screw Nut for 7-24 Machine			567	1 897			
1828	900	Lifting Presser Bar Bell Crank Ad					5668	01	.—
1020	000	justing Link Roller and Scr. 8720.			567	2 895	Bett Shifter Foot Lever Lifting Spring	;	
4045	- 000						for 11945	03	_
1845	899	Thread Take-up Lever Roller and Scr			596	8 887	Oscillating Shaft Crank Roller Cap		
4004	000	Stud Back Shafe Charle Ballo					Screw Washer		
1861	. 86%	Feed Lifting Rock Shaft Crank Rolle			643	9 ——	Belt Shifter Foot Lever Chain (length	ι	
		and Stud		_			36 to 45 inches) for 11945	. 20	_
1886	900	Oscillating Shaft Crank Roller and			807	7 879	Feed Dog Carrier Spring Hook for	r	
		Screw Stud			.		19632, for 7-24 Machine	. 01	
202	878	Buff Wheel Clamp Carrier Lockin			838	0 893	Bobbin Winder Pulley Driving Whee	Ī	
		Rack Hinge Bracket Pin for 7-2			Obc	0 000	Handle for 11761	. 03	
		Machine	. 01	_	888	2 887		l	
202	2 879	Buff Wheel Clamp Carrier Rac	k		000	2 001	Handle Stud Washer for 11761	. 01	, · ` —
		Latch Bracket Pin for 7-24 Mach.	. 01		870	2 887		. 15	5 8
204	9 85	Buff Wheel Clamp Carrier Slidin	g					. 05	72
		Flange Pin for 7-24 Machine	. 01	236	870		m est 1 Classa Campion Sliding	er e	*.
204	9 85	3 Buff Wheel Clamp Carrier Slidir	ıg		878	4 886	Rack Spring for 7-24 Machine	. 08	ş
~01		Flange Gear Pin for 7-24 Machine		236		4 000	d ! d	4	:
204	9 85				878	34 88 6	Machine	. 08	3
~~3		for 7-24 Machine		236			~ .	. 10	
204	9 85				879				
204	. OU	for 7-24 Machine		286	. 88	0 899	Washer	. 06	8 90
204	0 95	3 Vibrating Presser Bar Guide Brack			,		AA NRITEL		
204	0 00	A TINIGETED TICCOL INT COME DIGIT			منب				

No.	Plate	Name	Each	Old No.
8800	890	Thread Take-up Spring Scr. Washer.	06	90
8804	892	Belt Shifter Frame Handle for 11941.	30	101
8873	887	Thread Take-up Cam Pin	05	81
8879	887	Tension Friction Washer (felt). Old		
		No. 171, No. 5 Machine	01	
8905	887	Tension Regulating Thumb Nut		
		Washer	01	861
8905	887	Thread Retainer Regulating Thumb		
		Nut Washer	01	361
8908	894	Wrench for 354c	10	351
8909	894	" " 1513 and 1518	15	852
8910	894	" " 1508	25	_
8953		Oil or Wax Stripper (felt)	03	297
8961	890	Shuttle Cylinder Hinge Pin	02	63
8964	833	" Tension Spring for 7-24 Mach.	40	860
9084	889	Oil Cup Cover Hinge Pin	02	
11043	897	Tension Friction Washer (steel)	03	
11044	897	" Wheel	75	
11165	897	Oscillating Rock Shaft Oil Pad	01	_
11854	830	Arm Shaft Bushing	75	5
11356		Balance Wheel with two 3540		-
11360		Bed Foot Bracket (right)	10	
11361	894	" " (left)		
11363		Crank Connecting Rod		206
* 11864		" " Cap		
11867		Feed Cam with two 4450		12
11368		" Connecting Link		
11870		" Forked Connection		
11871	825	" Lifting Rock Shaft		
11372		" " " 11371 with		
		11374, for 7-24 Machine		29
11874	830	Feed Lifting Rock Shaft Crank with		
		4530 and 1861, for 7-24 Machine	95	
11875	830	Feed Regulator	60	208
11376		" Rock Shaft		21A
11877		" " 11376 with 11879		20
11879		" " Crank with 453c	60	22
11380	828	Needle Bar for 7-24 Machine	1 00	85
11381	830	" Connecting Link for 7-24	Į	
		Machine	80	288
11888	887	Needle Bar Connecting Stud with	1	
		two 445c, for 7-24 Machine	. 1 20	
11385	890	Needle Clamp Gib		5 40
11898	887	Oscillating Shaft Collar with two 4530	•	
		for 7-24 Machine		
11898		Oscillating Rock Shaft Hinge Pin		
11409		Lifting Presser Bar Spring		
11428		Thread Take-up Cam (steel) with 4340		
11446		Belt Shifter Cord Eyelet for 11945		
11447	7 874	" " Pulley " "	. 84	5 107

	ω 1	
No. Plate	Name Each Old	i No.
11450 828	Belt Shifter Guide Rod for 11945 30	108
11451 828	" " Slide Rod " " 75	102
11453 887	" " Collar with two	
	448c, for 11945	108
11453 887	Belt Shifter Slide Rod Spring Collar	
	with two 448c, for 11945 25	103
11459 897	Belt Shifter Pulley (loose) Collar with	
	two 448c, for 11945 25	98
11497	Oil Cup	
11523 855	Lifting Presser Bar 1 00	300
11523 856	" " Bell Grank 1 50	807
11524 856	" " Adjust-	356
	ing Link	990
11525 ——	Lifting Presser Bar Bell Crank Adjust-	
	ing Link 11524 with 1518, 1828 and	808
	2718	900
11526 889	Lifting Presser Bar Bell Crank Con-	
11527	Lifting Presser Bar Bell Crank Con- nection Stud 11526 with 1640,	
		310
		010
11528 862	Lifting Presser Bar Bell Crank Con- nection Stud Screw Washer 15	311
	Lifting Presser Bar Lifter Bracket 1 25	305
11531 881	Thread Retainer complete, Nos. 633D,	000
11546 859	1560, 2049, 2103, 8905, 11547 and	
	two 2102, for 7-24 Machine 60	327
	Thread Retainer Bracket for 7-24	0.01
11547	Machine	328
41850 050	Vibrating Presser Bar Cap Bracket	
11559 859	(upper)	335
11500 950	Vibrating Presser Bar Cap Bracket	
1156 0 8 59	(lower)	336
11561 859	Vibrating Presser Bar Guide Bracket. 2 00	839
11563 862	" " Spring Stud 40.	337
11564 862	it it it it it	
11004 600	Spring 02	838
11565 859	Vibrating Presser Bar Stop complete,	
	Nos. 682p, 3146, 11566 and 11567 40	841
11566 862	Vibrating Presser Bar Stop Block 25	842
11567 862		844
	Washer (inside)01	544
11754 855	Bobbin Winder (Hand, for Machine	
	Bed) complete, Nos. 2269, 11756,	
	11758, 11759, 11760, 11761, 11768,	
	11764 and 11765. Old No. 100, No.	
	11 Machine	_
11755	- Bonntu Milliger Deie tot 11100001	
11756		
	for 11754. Old No. 104, No. 11	_
	Machine 05	

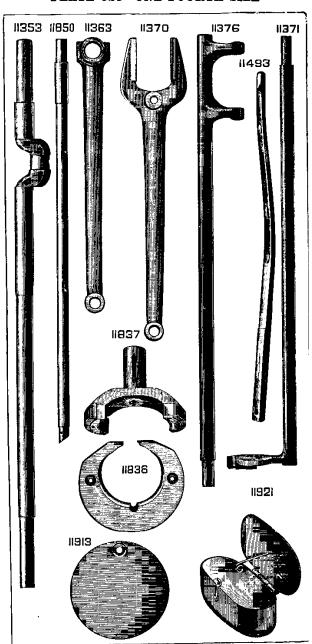
	No.	Plate	Name	Each	Old No.	Ī			
	11758	858	Bobbin Winder Frame for 11754. Old			ļ	No.	Plate	
			No. 101, No. 11 Machine	50	·	i	11871		Te
	11759	858	Bobbin Winder Pulley for 11754. Old	•••		1			
			No. 103, No. 11 Machine	25	_	!			
	11760	892	Bobbin Winder Pulley Driving Wheel	40			. 11872	861	TI
			for 11754	50	866		11873	860	
	11761	859	Bobbin Winder Pulley Driving Wheel	90	900	i	11874	857	
		400	Handle complete Non 1990 1990			!	11875	857	
		,	Handle complete, Nos. 8380, 8382	4.0		!	11876	861	
	11762	893	and 11762	10	869		110.0	001	
2,	11102	000	Bobbin Winder Pulley Driving Wheel			İ	11878	838	A
	11700	000	Handle Stud for 11761	10	_	4	11910	888	Si
	11763	887	Bobbin Winder Pulley Driving Wheel			7	11913	825	A
			Stud for 11754	10	367		11917		O
	11764	888	Bobbin Winder Pulley Driving Wheel						
		,	Stud Washer for 11754	01	868		11918	888	
	11765	858	Bobbin Winder Spindle for 11754.					000	
,			Old No 102, No 11 Machine	40			11919	888	0
	11831	895	Screw Driver, 5-in. blade	20	_		11921	825	
	11833	889	Shuttle Race Back Dowel Pin	01		:			
	11834	830	" " Spring for 7-24	٧.		!			
			Machine	25	_	i	11940	896	В
	11837	825	Shuttle Race Frame with 11838, for			i	11941	896	٠
			7-24 Machine	2 00		ŀ			
	11838	889	Shuttle Race Frame Position Pin for	~ 00			11942	828	В
			7-24 Machine	03	_		11943	896	4
	11841	827	Oscillating Rock Shaft (steel)			ļ			
·	11842		" " 11841 with 6220,	1 10	_	1	11944	896	В
			11165, 11398 and two 1508	0 70			11945		•
	11844		Thread Take-up Lever for 7-24 Mach.	2 70					
	11845	856	" " " 11944 with 1819	1 20		i			
į	11010	000	11044 MICH 1010		224				
	11847	888	and 1845, for 7-24 Machine	1 50	321	!	12002	838	SI
Ċ	11041	000	Needle Clamp with 245 and 11385 for				12591	879	В
,	11040		7-24 Machine	75			12001	010	D
	11848		Oscillating Shaft Crank	30		T	10501	070	C)
	11849	830	" 11848 with 458c,	_		:	12591	879	81
ŧ	110tn	00F	1513 and 1885	75			12591	879	_
	11850	825	Oscillating Shaft for 7-24 Machine	1 25	_		12596	879	В
	11852	888	Shuttle Cylinder " "	2 50					_
	11858	833	" Latch for 19569 and				14529	889	S
	11054	000	19636	15	_				
	11854	833	Shuttle Cylinder Latch Spring	03			* 19555		A
	11856	830	" Driver with 4530 for 7-24 Mach		_	İ			No
	11865	855	Face Plate for 7-24 Machine	2 00	· —				
	11866		" complete, No. 11865 with				* 19556		··B
			190, 910c, 11867, 11868, 11871 to			!	19557		
			11876, two each 164p and 8800 for			!	19558		
_			7-24 Machine	5 75			19559		F
	11867	857	Lifting Presser Bar Lifter	1 00		:	19560		
	11868	860	" " " Hinge Pin.	10	_ ·	!	19561		e :
	11869	860	" " Spring Adjusting	_		i i			
		• • •	Block with 5280	1 00	_	•	19562	865	F

	No.	Plate	Name	Each	Old No.
	11871		Tension (wheel) complete, Nos. 850p,		
			1560, 8791, 8905, 11043, 11044 and		
			two 8879 for 7-24 Machine	1 25	
	11872	861	Thread Eyelet for 11866 for 7-24 Mach.	05	_
	11873	860	" Guard for 11866 and 19596	03	_
	11874	857	" Take-up Spring	15	_
	11875	857	" " Regulator	60	
	11876	861	" " Thread Guard	00	_
	11010	001	for 7-24 Machine	10	_
	11878	838	Arm Shaft	7 00	
	11910	833	Shuttle Bobbin (solid and hardened).	25	
	11913	825	Arm Side Cover	25	
	11917		Oil Cup Cover	25	
	11918	888	" or Wax Stripper Washer (steel)	₩0	
	11910	000	for 11917	03	
	11919	888	Oil Cup Thread Eyelet	05	
	11921	825	" " complete, Nos. 2205, 5480,	0.)	
	11921	0.00	00mpion, 2:00 000,		
			9084, 11497, 11917, 11918, 11919, two 8958 and three 207	1 25	
	11040	000	Belt Shifter Fork for 11945	75	
	11940 11941	896 896	" " Frame with 8804 and two	10	_
	11941	ONO	4840 for 11945	1 75	
	11942	828	Belt Shifter Slide Rod Spring for 11945	15	
	11943	896	" " Pulley (fast) with two	10	
	11949	090	354c for 11945	1 10	,
	11944	896	Belt Shifter Pulley (loose) for 11945		
			" complete, Nos. 567D, 5668,	1 00	
	11940		5672, 6439, 11446, 11447, 11450,		
			11451, 11459, 11940 to 11944, two		
			each 2117 and 11453	ማ አበ	_
	12002	838		01	
	12591	879	Bed Extension Dowel Pin for 7-24	O.	
	12081	019	Machine	10	,
	12591	879	Shuttle Driver Pin for 7-22 Machine.	10	
	12591	879	"Race Dowel Pin for 7-22 Mach.	10	
	12596		Buff Wheel Clamp Carrier Cap Pin	10	
	UGUAI	010	for 7-24 Machine	03	
	14529	889	Shuttle Cylinder Latch for 19568 for	00	
	14020	000	7-22 Machine	15	
32	19555		Arm		
	10000		, ,		
			Nos. 19556 to 19596 for 7-22 Machine.		
*	19556		Bed		
	19557				
	19558		Face Plate		
	19559		Feed Bar Dog		
	19560			0 VV	,
	19561		19562	2 40	
	10500	ogs		J 20	
	19562	865	135p and 1861	2 00	
			TOOD GREET YOUTHER THE TANK THE TOO TO THE TOO	- 00	7 1

No	Plate	Name	Ea	ch	Old No.
19563	848	Needle Bar	1	00	_
19564	869	" " Connecting Link		80	
19565	869	" " Stud with			
10500	005	129p and 445o			
19566	865	Needle Clamp with two 207			_
19567	863	Oscillating Shaft	1	25	_
19568	866	Shuttle (cylinder), 3-in. diam. (inside),	_		
10500	000	with 11910	6	00	_
19569	866	Shuttle (cylinder), 3-in. diam. (outside),			
10550	007	with 11910		00	
19570 19571	867 867	Shuttle Cylinder for 19568			
19572	864	10000		50	_
19578	867	" Driver with 4480 " Frame for 19568		75	
19574	867	" " 19569			
19575	864	" Race Back (inside)		00	
19576	864	" " (outside)		00	_
19577	864	" " Spring		25	
19578	864	" " Body	5	-	
19579		" " complete, Nos. 19575,	·	••	
•		19576, two each 32p, 19577 and four			
		11838	7	50	_
19580	866	Shuttle Tension Spring for 19568		40	_
19581	866	" " 19569		40	_
19582	885	Tension (wheel) complete, Nos. 850D,			
		1560, 8791, 8905, 11048, two 11044			
		and three 8879	2	00	
19583	869	Thread Eyelet for 19596		05	
19584	869	" (double) for 19555		25	_
19585	869	" Retainer Bracket	1	50	_
19586	865	" Thread Guide Pin		0 5	
19587		combiene 1400 19000			
		19586, two each 1560, 2103, 8905		••	
10500		and four 2102			
19588 19589	864	Thread Take-up Lever	7	40	
19999	004	and 1845	1	75	<u>·</u>
19590	865	Thread Take-up Spring Thread Guard		05	
19591		Throat Plate Body	1	40	
19592	868	" Needle Hole Strip		60	_
19593	868	" complete, Nos. 19591			
		with two 19592 and four 401p	2	50	_
19594		Vibrating Presser Bar	1	00	
19595	884	" Foot	3	50	_
19596		Face Plate complete, No. 18558 with			
		190, 910c, 11867, 11868, 11873,			
		11874, 11875, 19582, 19588, 19590			
		and two each 164p and 8800	6	2 5	
		Nos. 19597 to 19647 for 7-24 Machine.			
19597		Bed	18	50	<u>.</u>
19598		" Extension with 19638			_

No.	Plate	Name E	ach	Old No.
19599	876	Buff Wheel Clamp Carrier with 19614 1	50	
19600	878	" " Cap	50	
19601	876	" " " Locking		
10001	0.0	Rack with 19614	0 0	_
19602	876	Buff Wheel Clamp Carrier Locking		
		Rack Hinge Bracket with two 458c 1	50	
19603	878	Buff Wheel Clamp Carrier Locking		
10000		Rack Hinge Bracket Hinge Pin	25	
19604		Buff Wheel Clamp Carrier Rack Latch,		
10001		Nos. 19605 to 19608	1 35	· —
19605	877	Buff Wheel Clamp Carrier Rack Latch		
19000	0	Bracket with 4580	75	· —
19606	880	Buff Wheel Clamp Carrier Rack Latch		
19000	000	Pin	30)
10000	880	Buff Wheel Clamp Carrier Rack Latch		
19607	000	Pin Head	25	. –
40000	orn	Buff Wheel Clamp Carrier Rack Latch		
19608	879	Spring	08	· —
40000	001	Buff Wheel Clamp Carrier Sliding		
1960 9	881	Flange with 4530	70	5 —
	000	Buff Wheel Clamp Carrier Sliding		
19610	880	Flange Shaft	1	5 —
	200	Buff Wheel Clamp Carrier Sliding		
19611	880	Flange Gear with 4620	7	5 —
		Buff Wheel Clamp Spindle Gear with	-	
19611	880	4620	7	5 —
			•	•
19612	876	Buff Wheel Clamp Carrier Sliding Rack with 19613	2 0	0 -
		Buff Wheel Clamp Carrier Sliding		•
19618	!	Rack Spring Hook for 19612	0	5 —
		Buff Wheel Clamp Carrier Sliding	•	•
19614		Rack Spring Hook for 19601	0	5
		Rack Spring Hook for Tool Weight	·	•
19614	l ——	Buff Wheel Clamp Carrier Weight Connection Hook for 19599	0	ĸ
		Connection Hook for 19099	8	
19615		Buff Wheel Clamp Carrier Stop Dog	_	5 —
19616		Weight	~	.
1961	7 878	(3 lbs.) with 19624 and 19625	3	0
		Woight	-	-
19618	878	(4 lbs.) with 19624 and 19625	8	5 -
		Buff Wheel Clamp Carrier Weight		_
19619	9	Connection (belt) with 19621	1	0
		week 1 Cl Cameios Waight		
1962	0 879	Connection Guide Pin for 19641	0	8 —
		Buff Wheel Clamp Carrier Weight	٠	-
1962	1	Connection Hook for 19619	0	2 —
		Weight	•	
1962	2 881	Buff Wheel Clamp Carrier Weight	9	l5
		Connection Pulley Buff Wheel Clamp Carrier Weight	_	
1962	3 880	Connection Pulley Bracket	ç	i0
		Connection Pulley Bracket	•	

	No.	Plate	Name	Ea	ach	Old No.
	19624	881	Buff Wheel Clamp Carrier Weight			
			Eyelet for 19617 and 19618		05	_
	19625	881	Buff Wheel Clamp Carrier Weight			
			Eyelet Hook		05	
	19626	880	Buff Wheel Clamp Spindle with three			
			19627	1	00	
	19627	879	Buff Wheel Clamp Spindle Spur		05	_
	19628	880	" Washer		15	
	19629		Cloth Plate	2	00	
	19630	877	Feed Bar	4	00	
	19631	879	" Dog	1	00	
	19632	877	" Carrier with 8077	2	00	
	19633	879	" " Spring Hook for			
			19598		05	_
	19684	880	Guide Pin for circular stitching		85	_
	19635	876	" Plate for circular stitching	1	2 5	
	19636		Shuttle (cylinder), 3-in. diam., with			
			11910			
	19637	881	Shuttle Frame			
-	19638	877	" Race Back			** *
	19689	877	" " Body	2	75	
_	19640		" complete, Nos. 32p,			
			11884, 19688, 19639 and two 11833.			_
	19641		Throat Plate Body with 19620	1	00	
	19642		" Needle Hole Strip		50	_
	1 964 3	879	" complete, Nos. 19641,			
			19642 and two 401p			
	19644	876	Vibrating Presser Bar			
	19 64 5	879	" and Stretching Foot	2	00	_
	19647	879				
	05000	000	Spring Stud		05	 OR4
	25028	889	Bobbin Winder Belt Hook		01	371
	25887		Vibrating Presser and Stretching Foot		^=	
-	07001	204	Spring for 7-24 Machine		05	
-	25881	894	Guide for 7-22 Machine		40	84
	25957	895	Oiler with 4½-inch spout. Old No.		10	
	05050		570, A. & A		12	_
-	25958		Oiler Spout, 41-in. Old No. 571,		٠,	
_	04004	one.	A. & A		04	
_	26026	895	Screw Driver. Old No. 393. A. & A.		10	



THE SINGER MANUFACTURING COMPANY use and recommend exclusively the WILLIMANTIC SPOOL COTTON.

PLATE 827—ONE-HALF SIZE

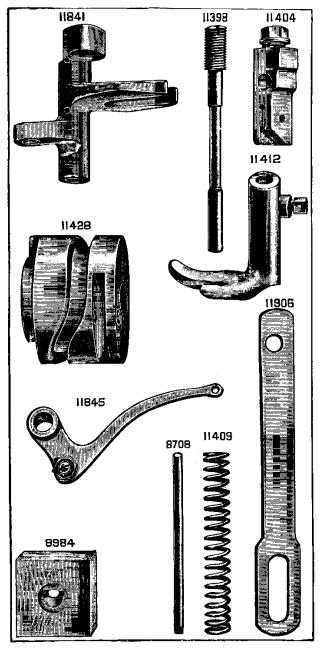


PLATE 828—ONE-HALF SIZE

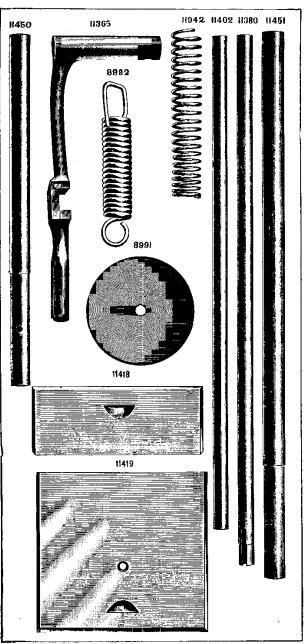


PLATE 830-ONE-HALF SIZE

, II38I

PLATE 833—FULL SIZE

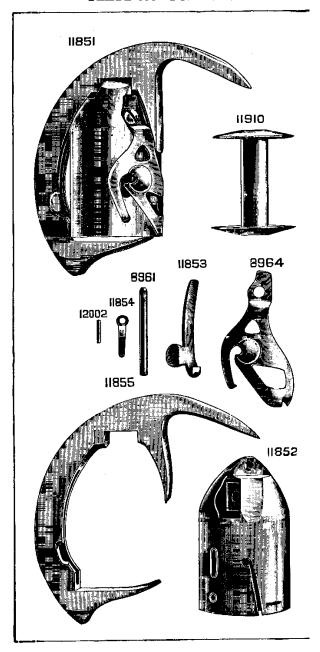
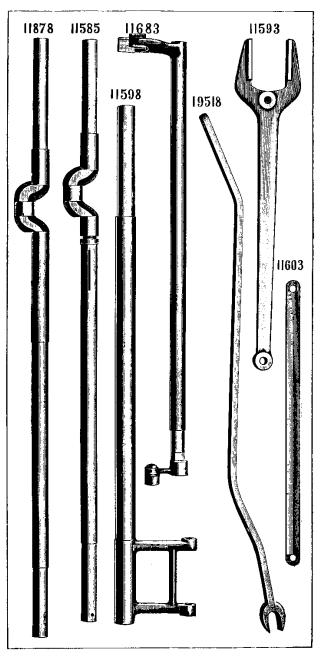


PLATE 838-ONE-FOURTH SIZE

PLATE 848—ONE-HALF SIZE



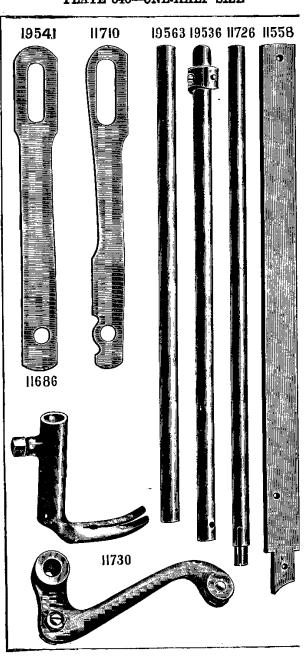


PLATE 853-FULL SIZE

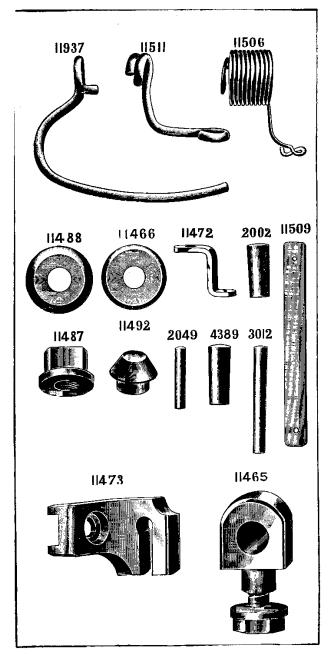


PLATE 855-ONE-FOURTH SIZE

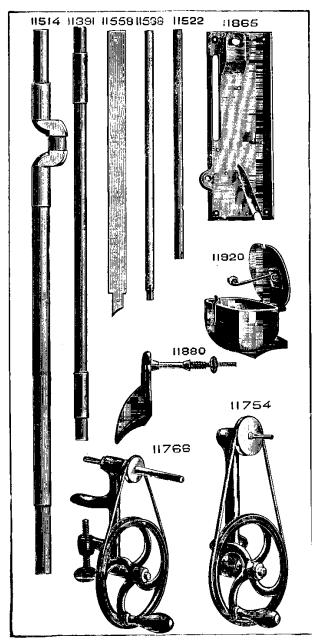


PLATE 856-ONE-HALF SIZE

11556 11557

PLATE 857-ONE-HALF SIZE

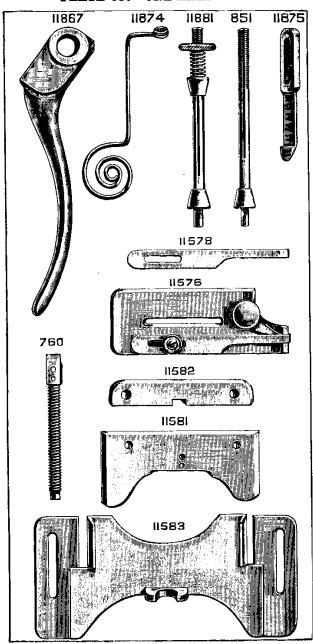


PLATE 858—ONE-HALF SIZE

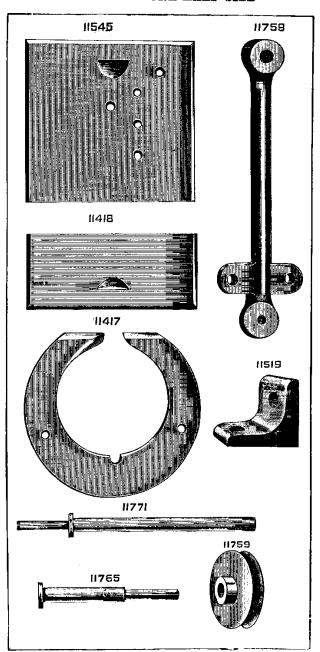


PLATE 859-ONE-HALF SIZE

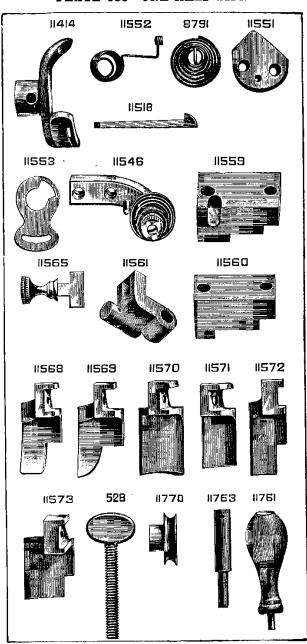


PLATE 860—FULL SIZE




PLATE 861—FULL SIZE




PLATE 862—FULL SIZE

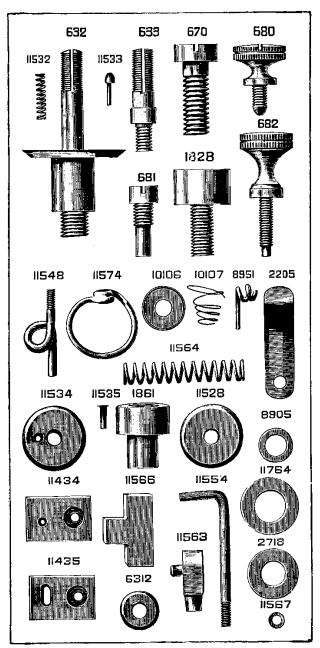


PLATE 863-ONE-FOURTH SIZE

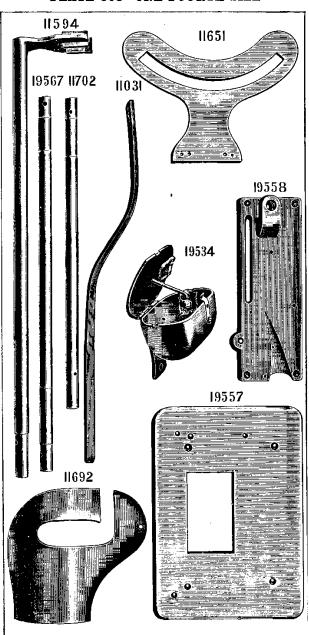


PLATE 864-ONE-HALF SIZE

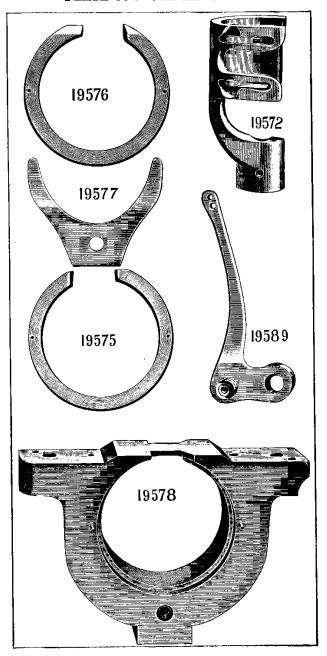


PLATE 865—FULL SIZE




PLATE 866—FULL SIZE

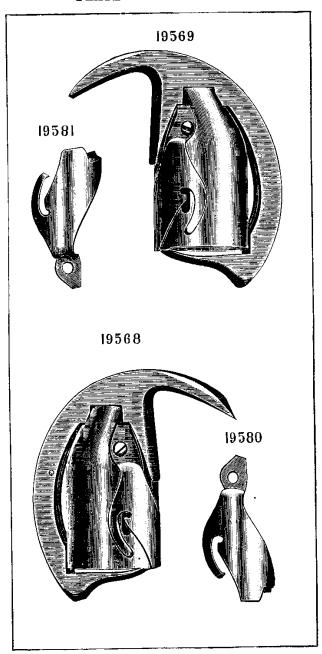


PLATE 867—FULL SIZE

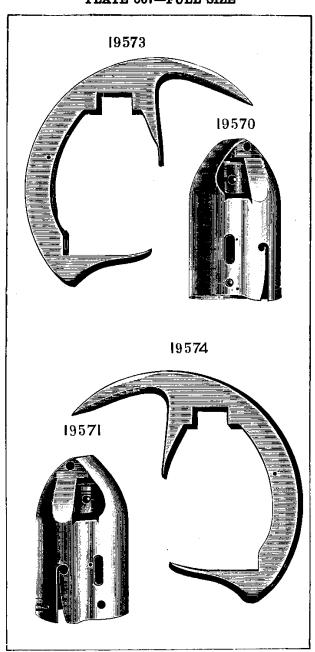
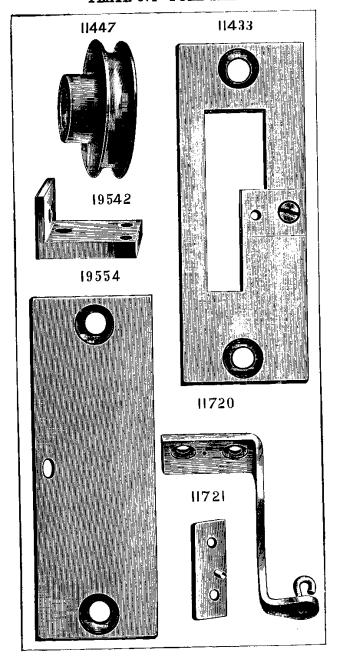


PLATE 874—FULL SIZE

PLATE 876—ONE-HALF SIZE

Ť



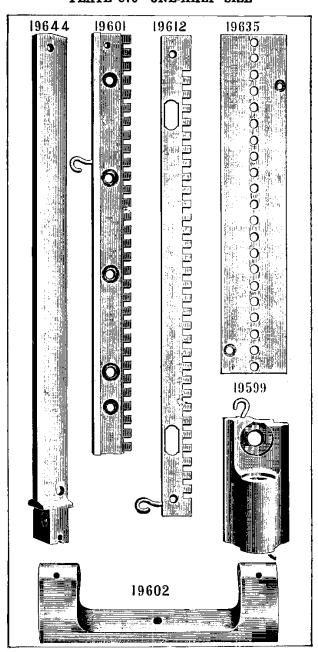


PLATE 877-ONE-HALF SIZE

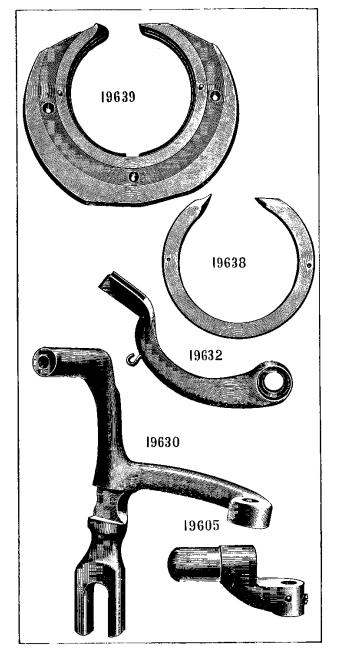


PLATE 879—FULL SIZE

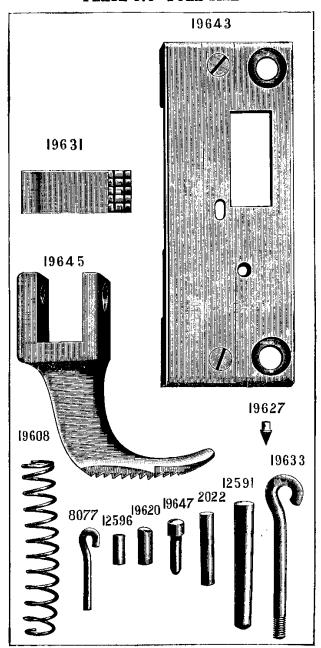


PLATE 880—FULL SIZE

PLATE 881—FULL SIZE

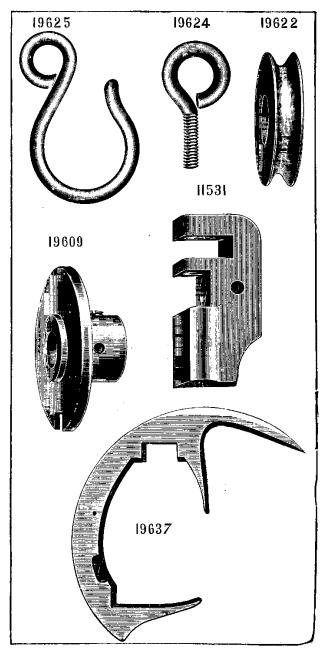


PLATE 885-FULL SIZE

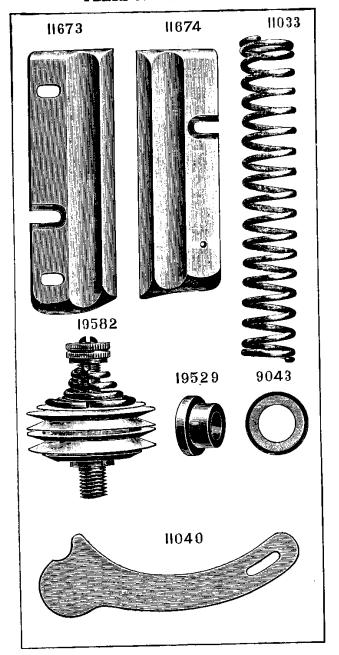


PLATE 886—FULL SIZE

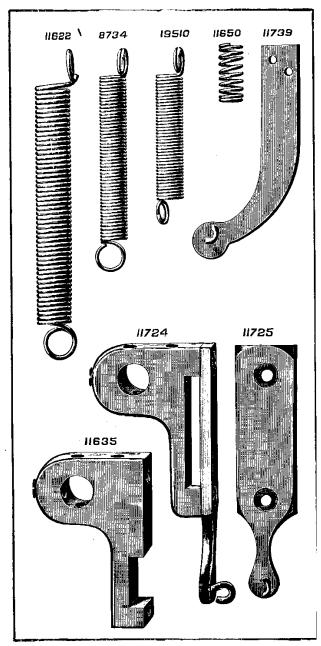


PLATE 889—FULL SIZE

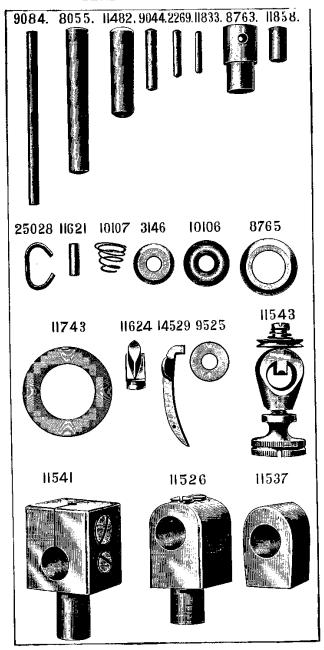


PLATE 890—FULL SIZE

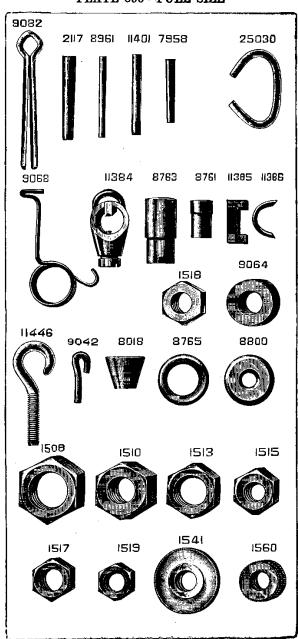


PLATE 892—ONE-HALF SIZE

PLATE 893—FULL SIZE

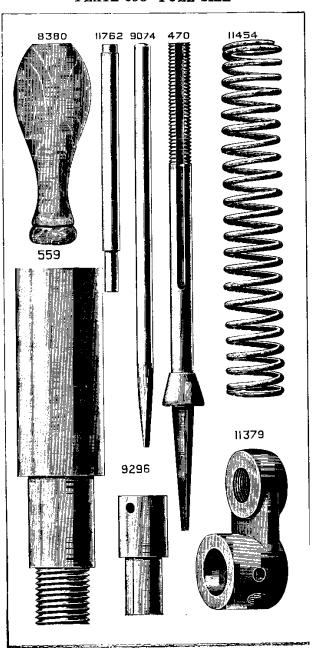
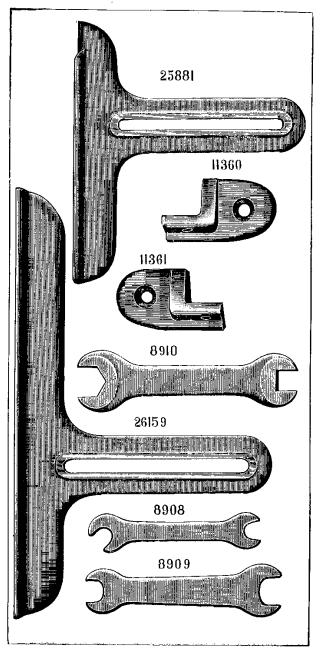


PLATE 894-ONE-HALF SIZE



'PLATE 895-ONE-HALF SIZE

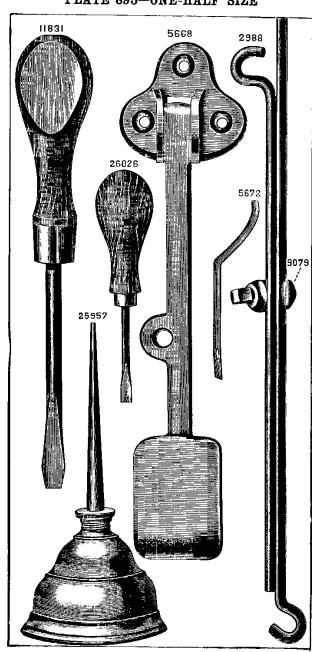


PLATE 896—ONE-EIGHTH SIZE

PLATE 897—FULL SIZE




PLATE 898—FULL SIZE




PLATE 899—FULL SIZE




PLATE 900—FULL SIZE

445 858

PLATE 901—FULL SIZE




PLATE 902-FULL SIZE




PLATE 903—FULL SIZE




PLATE 904-FULL SIZE

