Singer 81-6

Form 18164 Supersedes Form 832: June, 1926 PRINTED IN U. S. A.

LIST

OF

PARTS



MACHINE No. 81-6

THE SINGER MANUFACTURING COMPANY

INDEX

PA	GE
CESSORIES	14
IAIN CUTTER PARTS	15
OOT LIFTER PARTS	15
NEE LIFTER PARTS	15
NIFE GRINDER	16
ACHINE No. 81-6	7
UMERICAL LIST OF PARTS	19
SOLETE PARTS	18
TREAD UNWINDER	17

Copyright, U. S. A.,
1916, 1922, 1923 and 1926,
BY THE SINGER MANUFACTURING COMPANY
ALL RIGHTS RESERVED FOR ALL COUNTRIES

INSTRUCTIONS FOR ORDERING

In ordering from this list, use ONLY the PART number in the FIRST column.

The number stamped on a Sewing Machine part is in every case the number of the single part only.

Every combination of parts sent out as such has its specific number, which, although not stamped on the parts, must be used when ordering the combination.

Each number always indicates the SAME PART in whatever list it appears, or for whatever machine.

The letters after some of the numbers indicate the style of finish only, as follows:

- A. Hardened, Polished and Plated.
- B. Polished and Plated.
- C. Hardened only.
- D. Polished only.
- E. Soft, not Polished.
- F. Hardened and Polished.
- G.
- H. Blued.
- J. Plated only.
- K. Hardened and Plated.
- L. Brass or Gilt.
- M. Oxidized.
- P. Japanned.
- R. Merlized.
- T. Copper-plated.

These letters MUST BE USED when they appear in the list, and AFTER the number as in the list.

In this series:

1 to 1500 and 50001 to 51500 are Screw Numbers.

1501 to 1800 are Nut Numbers.

1801 to 2000 are Roller Numbers.


2001 to 50000 and 52001 and upward are numbers of Machine Parts.

The figures in the second column refer only to the plates, illustrating the parts, and are NOT TO BE USED in ordering.

Parts marked with an asterisk (*) are furnished only when repairs are made at factory.

LIST OF PARTS COMPLETE

FOR



MACHINE No. 81-6

FOR TRIMMING, OVEREDGING AND BLIND STITCH HEMMING OR WELTING IN KNIT UNDERWEAR. HAS AUXILIARY FEED TO PREVENT FULLING OR "BELLING" THE EDGES WHILE STITCHING. TWO-THREAD STITCH. FOOT LIFTER.

NO.	PLATE	NAME
*42251		Arm with two each 462c and 42253
4389	5585	" Dowel Pin
949E	5587	" Screw
42001		Balance Wheel, $2\frac{3}{16}$ in. pulley, with 424c
		and 1354c
1354c	5587	Balance Wheel Position Screw
424c	5587	" Set Screw

NO. PLATE	NAME
42145 5577	Cloth Plate
42146	Cloth Plate complete, Nos. 42003, 42005,
	42108, 42145, two 236c and five 229E.
42003 5577	Cloth Plate Extension (lower)
229E 5587	" " " Screw
42108 5577	" " (upper)
229E 5587	" " Screw
1437p 5587	" " Hinge Screw
1655E 5587	" " " Nut
42005 5577	" Lock Spring
236c 5587	" " " Screw
42147 5557	Feed (back) Bar
61c 5557	" " Hinge Screw
42148 5557	" Connecting Link
1132c 5557	" " " Hinge Screw
42149 5580	•
	inch)
203c 5587	Feed (back) Dog Screw
42150 5557	" " Regulator
1132c 5557	" " Hinge Screw
190 _D 5557	" " Set Screw
1444c 5557	" " Thumb Screw
42151 5557	" (front) Bar with 1253c
42007 5578	
1253c 5587	" " Set Screw
42008 5578	
	and two 1057E
*42009	Feed (front) Connecting Rod Cap
1057E 5578	
1373c 5578	
1520c 5578	
	Nut
42182 5539	(,
	the inch)
190p 5557	
42011 5578	
42153 5577	
207F 5587	Screw
453c 5578	
42 012 5578	
	462c
42013 5578	
462c 5544	bet betew
1374c 5578	
1680c 5578	-
42290 5578	,
	Washer

NO.	PLATE			NAI		
42014	5579			-		3D and two
42015	5578	Feed ((front)	Regulate	or Conne	ection with
1012E	5578					ection Ad-
		just	ing Sci	rew		
13730	5578			_		ction Hinge
1520 c	5578	Feed ((front)	Regulate	or Conne	ction Hinge
42016	5579					Stud
42010	5580	reeu (44	iceguian		or
42017	5580		"	"	illuica:	Plate
		66	"	"	"	" Screw
	5580	"	"	"	"	
	5587	"	"	"		Screw
	5579	"	"	"		ew
	5579				-	crew
42154	5557	"				
42155			. ,			plete, Nos.
42021	5578	Feed (Rock Sh	aft Cran	k with 157E
1571	5578	"	"	"	" "	Clamping
		Scre	ew			
42098	5579	Feed (front)	Rock Sha	aft Hinge	Pin
42079	5579	"	"	"	" "	" Bushing
	5579 5569			"		" Bushing
		"	"	" "		" "
10366		" Set	" Screw			
10366 *42022	5569	" Set	" Screw			
10366 *42022 42023	5569 	" Set Frame	" Screw			
10366 *42022 42023 42024	5576 5576	Set Frame	" Screw Rota	" ' ' ' ' ' ' ' ' ' ' ' ' ' ' ' ' ' ' '		" "
10366 *42022 42023 42024	5569 	Set Frame	Screw Rota	" "	Bushing	" "(front)
10366 *42022 42023 42024 10366	5576 5576 5576 5569	Set Frame	Screw Rota "	" " "	Bushing	(front)
10366 *42022 42023 42024	5576 5576	Set Frame	Screwe Rota " ew	" ' ' ' ' ' ' ' ' ' ' ' ' ' ' ' ' ' ' '	Bushing	(front)
10366 *42022 42023 42024 10366 42025	5576 5576 5576 5579	Set Frame " " Scree Frame and	Screwes Rota "" ew 13756	" ' ' ' ' ' ' ' ' ' ' ' ' ' ' ' ' ' ' '	Bushing "	(front)
10366 *42022 42023 42024 10366 42025	5576 5576 5576 5579 5579	Set Frame " " " Sero Frame and Frame	Screw Rota " ew Rota 13750	ry Shaft " ary Shaft	Bushing " t Crank	(front)
10366 *42022 42023 42024 10366 42025 13756 12596	5576 5576 5576 5579 5579	Set Frame " Ser Frame Frame and Frame	Screwes Rota " ew e Rota 1375c e Rota	ry Shaft " ary Shaft ry Shaft "	Bushing " t Crank Crank Po " Se	(front) Set with 1259c
10366 *42022 42023 42024 10366 42025	5576 5576 5576 5579 5579	Set Frame " Ser Frame Ser Frame and Frame " "	Screw Rota " ew e Rota 1375c e Rota " "	ry Shaft " ary Shaft ry Shaft " "	Bushing " t Crank Crank Po " Se Elange	(front)
10366 *42022 42023 42024 10366 42025 13756 12596 42026	5576 5576 5576 5579 5579 5579 5579	Set Frame " " " " " " " " " " " " " " " " " "	Screw Rota Rota Rota 13756 Rota w ck) wi	ry Shaft ry Shaft ry Shaft th 54967	Bushing " t Crank Crank Po " Se Flange	(front)
10366 *42022 42023 42024 10366 42025 13756 12596	5576 5576 5576 5579 5579	Set Frame " " " " " " " " " " " " " " " " " "	Screw Rota Rota Rota 1375ce Rota (" " " " " " " " " " " " " " " " " "	ry Shaft " " ry Shaft " ry Shaft " th 54967 ary Sha	Bushing " t Crank Po " Se Flange	(front)
*42022 42023 42024 10366 42025 13756 12596 42026 54967	5576 5576 5576 5579 5579 5579 5579 5576 7403	Set Frame Ser Frame Ser Frame and Frame (ba	Screw Rota Rota a ew Rota a ew Rota a ck) wi e Rota ck) wi e Rot ck) Oi	ry Shaft " ary Shaft " ry Shaft " th 54967 ary Sha	Bushing " t Crank Po " Se Flange ft Flang	(front)
*42022 42023 42024 10366 42025 13756 12596 42026 54967	5576 5576 5576 5579 5579 5579 5579	Set Frame " " Serrame and Frame " (ba Fram (ba Fram	Screw Rota Rota a ew 1375c e Rota ck) wi e Rot ck) Oi e Rot	ry Shaft " ary Shaft " th 54967 ary Sha i Pad (br	Bushing t Crank Po Se Flange ft Flange aided cot	(front)
*42022 42023 42024 10366 42025 13756 1259 42026 54967 10366	5576 5576 5576 5579 5579 5579 5576 7403	Set Frame " " " Sere Frame and Frame " " (ba Fram (ba Fram (ba	Screwer Rota " ew Rota " e Rota 1375c e Rota " ck) wi e Rot ck) Oi e Rot ck) Oi ck) Se	ry Shaft " ary Shaft " th 54967 ary Sha t 1 Pad (br ary Sha t Screw.	Bushing " t Crank Po " Se Flange ft Flang	(front)
*42022 42023 42024 10366 42025 13756 12596 42026 54967	5576 5576 5576 5579 5579 5579 5576 7403	Set Frame " " " " " " " " " " " " " " " " " "	Screwer Rota "" Rota "" e Rota 1375c e Rota "" ck) wi e Rot ck) Oi e Rot ck) See	ry Shaft " " th 54967 ary Shaft " th 54967 ary Sha l Pad (bu ary Sha t Screw.	Bushing t Crank Po See Flange ft Flang t Flang	(front)
*42022 42023 42024 10366 42025 13756 12596 42026 54967 10366 42367	5569 5576 5576 5579 5579 5579 5579 7403 c 5569 5585	Set Frame " " " Sere Frame and Frame " (ba Fram (ba Fram Pace	" Screw Rota " ew e Rota 13750 e Rota " ck) wi e Rot ck) Oi e Rot ck) See Rot k) Gee Rot k) Gee Rot	ry Shaft " ary Shaft " th 54967 ary Sha I Pad (br ary Sha t Screw. ary Shaft	Bushing " t Crank Po " Se Flange raided cot ft Flang t Front on)	(front)
*42022 42023 42024 10366 42025 13756 12596 42026 54967 10366 42367 42027	5576 5576 5576 5579 5579 5579 5576 7403 5585 5585	Set Frame " " " Sere Frame and Frame " (ba Fram (ba Fram Pace	" Screw Rota " ew e Rota 13750 e Rota " ck) wi e Rot ck) Oi e Rot ck) See Rot k) Gee Rot k) Gee Rot	ry Shaft " ary Shaft " th 54967 ary Sha I Pad (br ary Sha t Screw. ary Sha ded cotte	Bushing t Crank Po See Flange of the Flang raided cot ft Flang raided ft Flang ft	(front)
*42022 42023 42024 10366 42025 1375- 12596 42026 54967 1036- 42367 42027 19045	5576 5576 5576 5579 5579 5579 5576 7403 5585 5585	Set Frame " " " " " " " " " " " " " " " " " " "	" Screw Rota " ew Rota " e Rota " " ck) wi e Rot ck) Oi e Rot ck) Oi e Rot ck) E Rot ck) G e Rot ck) Oi e Rot ck) Se e Rota	ry Shaft " th 54967 ary Shaft th 54967 ary Shaft ary Shaft chary Shaft ded cotte	Bushing t Crank Po See Flange ft Flang tt Front on ftt Flang th Flang	(front)

NO.	PLATE				NAME			
42028	5577	Frame	e Side C	over	(right)	hing	ed	
42101	5580	46	"	"	44			ng
330p	5587	"	"	"	"	Scre	w	
42029	5576	"	Top C	over				
42030	5580	"	"	"				
42102	5582	"	"	"	66		Holder	
283p		"	44	"	"	•		Thumb
2001	0002	Sar	ew					
05.40	****							
2749	5582	Fram						\mathbf{Holder}
		Thu	ımb Sc	rew	Washer	`. .		
176p	5580		е Тор С					
742F	5587	46	"	"	Screw.			
42111	£581	Knife	(moval	ole)				
N	оте: Т		. 42111					
42112	5581	Knife	(moval	ile) (lib.			
42035	5581	"	"		Holder.			
42113		44	"		" ,	12036	wit l	h 133 г ,
12110		490	37, 420	10 49				
42037	5581		(moval					
	5581	Kime	(movai	ле) т	Torder v	cap.	3	
42038	5581	"	"					
+ + + +	000	"	"		"	Guid		336г
42039	5581	"	"		"	"	Plate	e
	5581		"					Screw
	5581	"			"	"		Screw
	5581	"	"					
42040	5581	"	"		"			ension
			• • • • • •					
42041	5581	Knife	(moval	ole) I	lolder	Sprin	g	
42042	5581	44	"	J	ever	. <i>.</i>		
42043	5581	"	"		" C	onne	ection	with
		420	44 and	two	175E			
*42044		Knife	(mova	ble)	Lever	Con	nectio	n Cap
175E	5581	"	"		"		"	u T
	•	Sere	w			.		
1373c	5578	Knife	(mova	ble)	Lever (Conn	ection	Hinge
1500	* F. T. O.	Ser	•w					
1520c	5578		(mova ew Nut					
42045	5582		(moval	ole) I			Stud.	
1229c	5586	"	"		44	"	"Se	t Screw
42046	5580	"	(station	nary)	with 4	2049	. .	
N	оте: Т	wo No	. 42046					
42048	5581	Knife	(statio	narv'	Clam	oing S	Stud	
1534p		44	(3000000)		, Clain			humb
10010	0001	Nu	t. 					
		, 11u				• • • •		

NO. PLATE	NAME
42156 5580	Knife (stationary) Holder
1376c 5587	" " Regulating Thumb
	Screw
1101c 5587	Knife (stationary) Holder Screw
440r 5580	" " Stop Screw
1547D 5584	" " " Nut.
42049 5580	" " Stud
42114 5582	Looper (left hand)
42051 5579	" " Lever with 209H
42052 5579	" " Connecting Link
50562c 7396	
30302C 1330	Hinge Screw
1520c 5569	Looper (left hand) Lever Connecting Link
10200 0008	Hinge Screw Nut
42053 5579	Looper (left hand) Lever Hinge Stud
1036c 5569	" " " " " Set
1090C 9909	Screw
000 - 5550	Looper (left hand) Set Screw
209н 5579 42166 5582	" (right hand)
	" " and Spreader Lever
42073 5582	with 1259c
10051 5500	Looper (right hand) and Spreader Lever
42074 5582	Ball Stud
1010 5550	Looper (right hand) and Spreader Lever
1259c 5579	Ball Stud Set Screw
400EF = 500	Looper (right hand) and Spreader Lever
42075 5582	Connection with 42059, 42076 and four
*10080	896E
*42076	Looper (right hand) and Spreader Lever
	Connection Cap (lower)
896E 7396	Looper (right hand) and Spreader Lever
	Connection Cap (lower) Screw
*42059	Looper (right hand) and Spreader Lever
	Connection Cap (upper)
896E 7396	Looper (right hand) and Spreader Lever
	Connection Cap (upper) Screw
42077 5584	Looper (right hand) and Spreader Lever
	Connection Guide
171 _F 5544	Looper (right hand) and Spreader Lever
	Connection Guide Screw
42106 5584	Looper (right hand) and Spreader Lever
	Connection Oil Tube and Bracket with
	29599
29599 5584	Looper (right hand) and Spreader Lever
	Connection Oil Tube Packing (felt)
42078 5584	Looper (right hand) and Spreader Lever
	Hinge Pin

12

NO.	PLATE	NAME	
42079	5579	Looper (right hand) and Spreader Leve	Г
		Hinge Pin Bushing	
1259c	5579	Looper (right hand) and Spreader Leve	r
		Hinge Pin Bushing Set Screw	
197n	5582	Looper (right hand) Screw	
42054	5544	Needle Bar	
42253	5544	" " Bushing	
	5544	" " Set Screw	
42061	5544	" Connecting Bracket with 187	D
		and 223F	
187n	5544	Needle Bar Connecting Bracket Clampin	g
		Screw	
42055	5544	Needle Bar Connecting Link	
40247	5544	" " Hinge Pin	
223 _F	5544	"""""Se	
		Screw for 42061	
904c	5544	Needle Bar Connecting Link Hinge Pi	
		Set Screw for 42104	
42057	5544	Needle Bar Connecting Rod with 42059	١,
* 400=0		42076 and four 896E	
*42076		Needle Bar Connecting Rod Cap (lower)
896E	7396		
* 40050		Screw	
*42059	7000	Needle Bar Connecting Rod Cap (upper)
890E	7396		
42077	5584	Screw	•
171s		Needle Bar Connecting Rod Guide " " Screw	•
42103	5544	" Crank (back) with 1258c and	
42103	0014		
42074	5582	two 1259c Needle Bar Crank (back) Ball Stud	-
	5579	" " " " Se	
12000	0010	Screw	
12590	5579	Needle Bar Crank (back) Position Screw.	•
	5544	" " Set Screw	•
42104	5544	" " (front) with 904c, 1258	
		and 1259c	
1259c	5579	Needle Bar Crank (front) Position Screw.	
12580	5544	" " " Set Screw	
42105	5544	" " " Shaft	
42115	5544	" " Thread Retainer Bracket	
228r	5544	" " " " Scret	V
10106	5544	" " " Disc	
936	5544	" " " Screw	
10107	5544	" " " Spring	
16290	5544	" Clamping Nut	
42066	5544	" Guard	

NO. PLATE	NAME
171r 5544	Needle Guard Screw
42183	Presser Foot Body
42184 5539	" " Chaining-off Finger
233р 5579	" " Screw
9320 5585	" " Hinge Pin
42159	" " Plate
14058 5585	" " Spring
42160 5585	" " Adjusting Pin
464c 5587	" " Set Screw
42185 5539	Presser Foot (spring hinged) complete,
	Nos. 233p, 464c, 9320, 14058, 42159,
	42160, 42183 and 42184
1324c 5587	Presser Foot Screw
39541 5586	" " Washer
42069 5576	" Lever
42045 5582	" " Hinge Stud
1120c 5582	" " Set Screw
42070 5584	" " Lifter
85p 5584	" " Hinge Screw
1377c 5584	" Screw Stud (eccentric)
1547p 5584	" " " Nut
42071 5584	" " Spring
1378p 5584	Pressure Regulating Thumb Screw
42072 5584	Spreader
197р 5580	" Screw
2102 5585	Tension (looper, left hand) Disc
1560c 5585	" " " Regulating
20000 5555	Thumb Nut
828c 5585	Tension (looper, left hand) Screw Stud
42121 5581	" " " Spring
2102 5585	" (looper, right hand) Disc
1560c 5585	" " Regulating
19000 9999	regulating
	Thumb Nut
828c 5585	Tension (looper, right hand) Screw Stud
10148 5585	oping
17547 5585	Thread Guide
2102 5585	" (needle thread) Disc
1560c 5585	" " Regulating Thumb
	Nut
916c 5585	Tension (needle thread) Screw Stud
10148 5585	" " Spring
42082 5585	" " Thread Guide
42242 7396	Thread (looper, left hand) Eyelet
233p 5579	" " " " Screw
42084 5585	" " " Tube
462c 5544	" " " Set Screw

NO. J	PLATE				NAN	Æ			
42093	5585	Threa	d (loo	per,	right l	hanc	l) Stap	Je	
190 _D	5557	"		4	"	"	44	Se	rew
42127	5585	"	4	4	"	"	Tak	e-up	. .
197 F	5580	"	4	•	"	"	•		Screw
42096	5585	"	(nee	edle)	Eyele	t			
217F	5585	"	4	4	"		rew		
42162	5580	"	•	4	Take-	up.			
197г	5580	"	6	6	"		Screw.		
42186	5539	Throat	Plat	e for	42149	and	14218	2	
42452	7403	44	"	"	"	"	44	for l	heavy
42452	7403	_							•
42452 742г		worl Throat	Plat	e Sci	 ew	 			
742г		worl Throat	Plat	e Sci	 ew	 			
742F 42188	5587	worl	Plat	e Sci (hir	ew	 		 	
742 _F 42188 42187	5587 5539	work Throat Welt C	c Plat Juide	e Sci (hir (sol	 rew iged). id)	 			
742 _F 42188 42187	5587 5539 5539 5539	work Throat Welt C	r Plat Juide	e Sci (hir (sol	rew ged). id) der	 			
742F 42188 42187 42189 1209c	5587 5539 5539 5539	work Throat Welt C	Plat Juide	e Sci (hir (sol Hol	 rew iged). id) der	 			
742F 42188 42187 42189 1209c	5587 5539 5539 5539 5539 5539	work Throat Welt (Plat Fuide	e Scr (hir (sol Hol	rew ged). id) der	erew			
742F 42188 42187 42189 1209c 19044	5587 5539 5539 5539 5539 5539 5539	world Throat Welt (Platuide " " " " "	e Scr (hir (sol Hol	rew ged). id) der ' So	erew	Wash	er.	· · · · · · · · · · · · · · · · · · ·

IRON BASE

	PLATE 5564		Base wit b. 12 and and 6670	l four	e woo each	935d,	4718	8,
4718	5586	Machine	Base Cu	shion	(felt).			
42088	5586	"	Cushion	(felt)	. .			
935р	5586	"	"	Screw	<i>.</i>			
66707	7403	"	"	"	Was	her		

ACCESSORIES

NO.	PLATE			N	AME		
1407E	5563	Machin	e Base '	Thumb	Screv	v, for 3	in. table
1408E	5563	"	46	"	44		in. table
14063	5586	"	"	"	44	Sprin	ıg
9842	5586	"	"	"	"	"	Washer
120344	5566	Oiler (co	pper p	lated) v	vith 1	20345	
120345	5566	" Sp	out, 5 i	n. long			
120440	5566	Screw I	river				
42090	5566	Threadi	ng Wir	e			
120341	5566	Tweezer	s (curv	red)			
42089	5566	Wrench	for 132	4, 1374	and .	1629	
8908	5566	"	" 152	0 and 1	655.		. <i>.</i>
4822	5566	46	" 154	7			. . <i></i>

CHAIN CUTTER PARTS

NO.	PLATE				ME	
42410	7403	Chain	Cutting	Blade	(lower)	
217r	5585	44	44	"	"	Screw
42411	7403		")
2171	5585	"	44	46	44	Screw
42412	7401	Frame	Top Co	ver		
42413	7401	Lifting	Lever.			
42414		Chain	Cutter	comp	olete, N	los. 42410 to
		4241	3 and f	our 21	7D.,.,	

FOOT LIFTER PARTS

NO. PLATE 6439 ——	NAME Chain, 36 in. to 45 in., with 56864 and 56865
Note: Wh	en ordering No. 6439, give length required
4879 5566	Chain Connecting Link
56864 5566	" Hook (large)
56865 7396	" " (small)
42130 5586	Lifting Lever
42131 5586	" " Bracket
1229c 5586	" " " Screw
1301р 5586	" " Hinge Screw
42132 5586	" " Spring
1148г 5586	" " Stop Screw
1547p 5584	" " " Nut
4881 5564	Treadle
4882 5566	" Shaft
4883 5566	" Spring
4884 5564	" Stand
4885 5564	Treadle complete, Nos. 4879, 4881 to 4884
	and two wood screws 1 in. No. 16
42133	Foot Lifter complete, Nos. 1301p, 4885,
	$6439,42130\mathrm{to}42132\mathrm{and}\mathrm{two}\mathrm{each}1148$ F,
	1229c and 1547p

KNEE LIFTER PARTS

NO.	PLATE			NAME	
42130	5586	Lifting	Lever		
42131	5586	"	"	Bracket	
1229c	5586	"	66	" Screw	
42142	5564	"	"	Connecting Rod	
1301n	5586	"	. 44	Hinge Screw	

NO.	PLATE				NA)	ME		
42132	5586	Liftin	e Lev	er Sp	ring			
1148	5586	"	.5	Sto	n Se	rour		
	5584	"	"	"	יט עני			•••••
2763	5564	Dools	Chaft					
12242	5564	TOUR.	SHRT		· · · ·			
12242	9904							ood screws
0505								
2765	5564							
2766	5564	"	"		"	Hub	with	1356c
356c	5587	"	"	"	"	"	Set	Screw
2768		Rock	Shaft	Knee	Arm	com	plete	, Nos. 2765
								<i></i>
2767	5564							Sc
356c	5587	44	"	"	"			W
6337	5564	"	"	Liftin	g Bi	acke	t wit	h two 356c
7125	5564	"	"	"	_	"		ok
356c	5587	"	"	"		"	"	Set Screw
356c	5587	"	"	"		"		Screw
2770	5564	"	"	Stop 1	Dog ·	with	356c	
356c	5587	"	ш	"	"	Set S	crew	
42143	5564	Rock	Shaft	com				763, 2768,
		633	7, 712	5 and	two	each	2770	and 12242
42144								01р, 42130
								l two each
			- ,				· · · · ·	

KNIFE GRINDER

NO. P	LATE			N.	AME
41326 5	568	Emery	Whee	al	
1508E 5	569	44	46		oing Nut
41327 5	568	"	**		· · · · · · · · · · · · · · · · · · ·
41328 5	568	"	"		Pulley with 1036c
1036c 5	569	. 44	"	44	" Set Screw
41513 5	569	"	"	Washe	er
41329 5	567	Frame	with 1	1036c	
878d 5		44	Oil H	ole Stop	Screw
41330 5	568	Knife l	Holder	with tv	wo 14222
41331 5	568	"	"	Bracke	et with 157E
157E 5	569	"	44	44	Clamping Screw
42065 5	569	"	"	"	Hinge Stud
1036c 5	569	"	46	44	" Set Screw
717c 5	569	"	44	"	Stop Screw
1520E 5	569	"	"	"	" " Nut
41333 5	569	"	"	Clamp	
41334 5	569	"	"	"	Spring
14222 - 58	569	"	"	"	Steady Pin

NO. PLATE			NAME
771D 5569	Knife l	Holde	r Clamp Thumb Screw
970p 5569	"	"	Regulating Thumb Screw
313c 5569	"	"	Screw Centre
1519E 5569	"	"	" " Nut
41332 5569	"	"	Spring
41335	Knife	Grind	ler complete, Nos. 717c, 970p,
	1508	ßE, 15	520E, 41326 to 41332, 42065,
	two	each :	313с, 771р, 878р, 1519е, 41333,
	4133	34, 41	513 and three wood screws $1\frac{1}{4}$
	in. I	No. 12	2

THREAD UNWINDER

FOR THREE SPOOLS

NO.	PLATE			NAME
225389	7165	Spool	Rest (for one spool) with 201018c
225395	7165	"	" (for two spools) with 201018c
225388	7165	"	" I	lod
200383c	7396	"	"	" Set Screw
201018c	7396	"	" S	et Screw
202490	7165	44	Stand	with 200383c
225391	7165	Threa	d Guid	le
201696л	7396	46	"	Lock Nut
225392	7165	44	"	Rod with 208E and 225393
208E	5587	"	**	" Screw
225393	7396	44	**	" Washer
225397	7165	-Three	d Unv	rinder complete, Nos. 201696J,
		202	490, 23	25388, 225389, 225392, 225395,
		thre	ee 22 5	391 and wood screws 1/8 in.
		No	. 13	
27739	7234	Threa	d Con	e (wood) for large cones
225390	7234	46	"	Holder, for inverted cones

Note: Nos. 27739 and 225390 are used with, but not included in, 225397

OBSOLETE PARTS

NO.	PLATE	NAME
378c	5579	Looper (left hand) Lever Connecting Link
		Hinge Screw
42091	5584	Looper (right hand) use 42166
1057E	5578	" " and Spreader Lever
		Connection Cap (lower) Screw for 42075
1057E	5578	Looper (right hand) and Spreader Lever
		Connection Cap (upper) Screw for 42075
1057e	5578	Needle Bar Connecting Rod Cap (lower)
		Screw for 42057
1057E	5578	Needle Bar Connecting Rod Cap (upper)
		Screw for 42057
42083	5585	Thread (looper, left hand) Eyelet, use
		42242
42092	5585	Thread (looper, right hand) Eyelet, use
		42127

NUMERICAL LIST OF PARTS

NO. PLATE	NAME
61c 5557	Feed (back) Bar Hinge Screw Presser Lever Lifter Hinge Screw
85p 5584	Needle Bar Thread Retainer Screw
93c 5544	
133г 5581	Knife (movable) Holder Screw for 42113
157E 5578	Feed (front) Rock Shaft Crank Clamping Screw for 42021
157E 5569	Knife Grinder Knife Holder Bracket
	Clamping Screw for 41331
171F 5544	Looper (right hand) and Spreader Lever Connection Guide Screw
171F 5544	Needle Bar Connecting Rod Guide Screw
171F 5544	" Guard Screw
175E 5581	Knife (movable) Lever Connection Cap
	Screw for 42043
176p 5580	Frame Top Cover Extension Screw
187р 5544	Needle Bar Connecting Bracket Clamping
	Screw for 42061
190р 5557	Feed (back) Regulator Set Screw
190p 5557	" (front) Dog Screw
190 _D 5557	Thread (looper, right hand) Staple Screw
190 _D 5557	Welt Guide Screw
197 _D 5582	Looper (right hand) Screw
197 _D 5580	Spreader Screw
197r 5580	Thread (looper, right hand) Take-up Screw
197 _F 5580	" (needle) Take-up Screw
203c 5587	Feed (back) Dog Screw
207F 5587	" (front) Eccentric Cover Screw
207F 5587	" " Regulator Indicator Screw
208E 5587	Thread Unwinder Thread Guide Rod
	Screw for 225392
209н 5579	Looper (left hand) Set Screw for 42051
217D 5585	Chain Cutting Blade (lower) Screw for 42414
217р 5585	Chain Cutting Blade (upper) Screw for 42414.
217г 5585	Thread (needle) Eyelet Screw
223F 5544	Needle Bar Connecting Link Hinge Pin
220F 0044	Set Screw for 42061
228p 5544	Needle Bar Thread Retainer Bracket
440D 9944	Screw
229E 5587	Cloth Plate Extension (lower) Screw for
449E 3381	42146
	44140

NO. PLATE	NAME
229E 5587	Cloth Plate Extension (upper) Screw for 42146
233д 5579	Feed (front) Regulator Stop Screw for 42014
233р 5579	Presser Foot Chaining-off Finger Screw for 42185
233р 5579	Thread (looper, left hand) Eyelet Screw
236c 5587	Cloth Plate Lock Spring Screw for 42146
283D 5582	Frame Top Cover Extension Holder Thumb Screw
313c 5569	Knife Grinder Knife Holder Screw Centre for 41335
330р 5587	Frame Side Cover (left) Screw
330р 5587	" " (right) Screw
336ғ 5581	Knife (movable) Holder Guide Set Screw for 42038
337р 5580	Feed (front) Regulator Indicator Plate Screw
356c 5587	Rock Shaft Knee Arm Hub Set Screw for 2766
356c 5587	Rock Shaft Knee Plate Set Screw for 2767
356c 5587	" " Lifting Bracket Hook Set Screw for 6337
356c 5587	Rock Shaft Lifting Bracket Set Screw for 6337
356c 5587	Rock Shaft Stop Dog Set Screw for 2770
378c 5579	Looper (left hand) Lever Connecting Link Hinge Screw, obsolete
404p 5581	Knife (movable) Holder Cap Screw for 42113
424c 5587	Balance Wheel Set Screw for 42001
440F 5580	Knife (stationary) Holder Stop Screw
453c 5578	Feed (front) Eccentric Set Screw for 42011
462c 5544	" Lifting Eccentric Set Screw for 42012
462c 5544	Needle Bar Bushing Set Screw for 42251
462c 5544	Thread (looper, left hand) Tube Set Screw
464c 5587	Presser Foot Spring Adjusting Pin Set
	Screw for 42185
621p 5581	Knife (movable) Holder Guide Plate Screw
717c 5569	" Grinder Knife Holder Bracket Stop Screw for 41335
742F 5587	Frame Top Cover Screw
742F 5587	Throat Plate Screw
771 _D 5569	Knife Grinder Knife Holder Clamp Thumb

NAME
Tension (looper, left hand) Screw Stud
" (looper, right hand) Screw Stud
Knife Grinder Frame Oil Hole Stop Screw for 41335
Looper (right hand) and Spreader Lever Connection Cap (lower) Screw for 42075
Looper (right hand) and Spreader Lever Connection Cap (upper) Screw for 42075
Needle Bar Connecting Rod Cap (lower) Serew for 42057
Needle Bar Connecting Rod Cap (upper) Screw for 42057
Needle Bar Connecting Link Hinge Pin Set Screw for 42104
Tension (needle thread) Screw Stud
Machine Cushion Screw for 42086
Arm Screw
Knife Grinder Knife Holder Regulating Thumb Screw for 41335
Feed (front) Regulator Connection Adjusting Screw for 42015
Feed (front) Rock Shaft Hinge Pin Bushing Set Screw
Frame Rotary Shaft Bushing (front) Set Screw
Frame Rotary Shaft Flanged Bushing (back) Set Screw
Knife Grinder Emery Wheel Shaft Pulley Set Screw for 41328
Knife Grinder Knife Holder Bracket Hinge Stud Set Screw for 41329
Looper (left hand) Lever Hinge Stud Set Screw
Feed (front) Connecting Rod Cap Screw for 42008
Looper (right hand) and Spreader Lever Connection Cap (lower) Screw for 42075 obsolete
Looper (right hand) and Spreader Level Connection Cap (upper) Screw for 42075 obsolete
Needle Bar Connecting Rod Cap (lower) Screw for 42057, obsolete
Needle Bar Connecting Rod Cap (upper Screw for 42057, obsolete
Knife (stationary) Holder Screw
Welt Guide Regulating Thumb Screw

NO. PLATE	NAME
1120c 5582	Presser Lever Hinge Stud Set Screw
1132c 5557	Feed (back) Connecting Link Hinge Screw
1132c 5557	" Regulator Hinge Screw
1148г 5586	Lifting Lever Stop Screw for 42133 and 42144
1209c 5539	Welt Guide Holder Screw
1229c 5586	Knife (movable) Lever Hinge Stud Set
12200 0000	Screw
1229c 5586	Lifting Lever Bracket Screw for 42133 and
12230 0000	42144
1253c 5587	Feed (front) Bar Hinge Pin Set Screw for
12000 000.	42151
1258c 5544	Needle Bar Crank (back) Set Screw for
	42103
1258c 5544	Needle Bar Crank (front) Set Screw for
	42104
1259c 5579	Feed (front) Regulator Set Screw for 42014
1259c 5579	Frame Rotary Shaft Crank Set Screw for
	42025
1259c 5579	Looper (right hand) and Spreader Lever
	Ball Stud Set Screw for 42073
1259c 5579	Looper (right hand) and Spreader Lever
	Hinge Pin Bushing Set Screw
1259c 5579	Needle Bar Crank (back) Ball Stud Set
	Screw for 42103
1259c 5579	Needle Bar Crank (back) Position Screw
1050- 5570	for 42103
1259c 5579	Needle Bar Crank (front) Position Screw for 42104
1301p 5586	Lifting Lever Hinge Screw for 42133 and
10012 0000	42144
1324c 5587	Presser Foot Screw
1354c 5587	Balance Wheel Position Screw for 42001
1373c 5578	Feed (front) Connecting Rod Hinge Screw
1373c 5578	" Regulator Connection Hinge
	Screw
1373c 5578	Knife (movable) Lever Connection Hinge
	Screw
1374c 5578	Feed (front) Regulating Screw Stud
1375c 5579	Frame Rotary Shaft Crank Position Screw
	for 42025
1376c 5587	Knife (stationary) Holder Regulating
•	Thumb Screw
1377c 5584	Presser Lever Screw Stud (eccentric)
1378р 5584	Pressure Regulating Thumb Screw
1407 _E 5563	Machine Base Thumb Screw, for 3 in. table
	(Accessories)

NO. PLATE	NAME
1408E 5563	Machine Base Thumb Screw, for 2 in. table
14006 3000	(Accessories)
1437р 5587	Cloth Plate Hinge Screw
1444c 5557	Feed (back) Regulator Thumb Screw
1508E 5569	Knife Grinder Emery Wheel Clamping
1300E 3003	Nut for 41335
1519E 5569	Knife Grinder Knife Holder Screw Centre
1013E 0000	Nut for 41335
1520c 5578	Feed (front) Connecting Rod Hinge Screw
10200 00.0	Nut
1520c 5578	Feed (front) Regulator Connection Hinge
10200	Screw Nut
1520E 5569	Knife Grinder Knife Holder Bracket Stop
	Screw Nut for 41335
1520c 5578	Knife (movable) Lever Connection Hinge
	Screw Nut
1520c 5569	Looper (left hand) Lever Connecting Link
	Hinge Screw Nut
1534D 5581	Knife (stationary) Clamping Stud Thumb
	Nut
1547D 5584	Knife (stationary) Holder Stop Screw Nut
1547p 5584	Lifting Lever Stop Screw Nut for 42133
	and 42144
1547p 5584	Presser Lever Screw Stud Nut
1560c 5585	Tension (looper, left hand) Regulating
	Thumb Nut
1560c 5585	Tension (looper, right hand) Regulating
	Thumb Nut.
1560c 5585	Tension (needle thread) Regulating Thumb
	Nut
1629c 5544	Needle Clamping Nut
1655E 5587	Cloth Plate Hinge Screw Nut
1680c 5578	Feed (front) Regulating Screw Stud Nut
2102 5585	Tension (looper, left hand) Disc
2102 5585	" (looper, right hand) Disc
2102 5585	Frame Top Cover Extension Holder Thumb
2749 5582	Screw Washer
0500 5504	
2763 5564	Rock Shart for 42145
	Nos. 2765 to 2767 for 2768
2765 5564	
2766 5564	
2767 5564	
2768	
	Nos. 2765 to 2767
2770 5564	Rock Shaft Stop Dog with 356c, for 42143

NO.	PLATE	NAME
4389	5585	Arm Dowel Pin
4718	5586	Machine Base Cushion (felt) for 42086
4822	5566	Wrench for 1547 (Accessories)
4879	5566	Chain Connecting Link for 4885
		Nos. 4881 to 4884 for 4885
4881	5564	Treadle
4882	5566	" Shaft
4883	5566	" Spring
4884	5564	" Stand
4885	5564	Treadle complete for 42133, Nos. 4879,
		4881 to 4884 and two wood screws 1 in.
		No. 16
6337	5564	Rock Shaft Lifting Bracket with two 356c, for 42143
6439		Chain, 36 in. to 45 in., with 56864 and
		56865, for 42133
7125	5564	Rock Shaft Lifting Bracket Hook for 42143
8908	5566	Wrench for 1520 and 1655 (Accessories)
9320	5585	Presser Foot Hinge Pin for 42185
9842	5586	Machine Base Thumb Screw Spring
		Washer (Accessories)
10106	5544	Needle Bar Thread Retainer Disc
10107	5544	" " " Spring
10148	5585	Tension (looper, right hand) Spring
10148	5585	" (needle thread) Spring
12242	5564	Rock Shaft Hanger with two wood screws
		1 in. No. 10, for 42143
14058	5585	Presser Foot Spring for 42185
14063	5586	Machine Base Thumb Screw Spring (Accessories)
14222	5569	Knife Grinder Knife Holder Clamp Steady
		Pin for 41330
17547	5585	Tension (looper, right hand) Thread Guide
19044	5539	Welt Guide Holder Screw Washer
19045	5585	Frame Side Cover (left) Handle for 42027
27739	7234	Thread Cone (wood) for large cones, for 225397
29599	5584	Looper (right hand) and Spreader Lever
		Connection Oil Tube Packing (felt) for 42106
39541	5586	Presser Foot Screw Washer
40247	5544	Needle Bar Connecting Link Hinge Pin.
	N	оѕ. 41326 то 41334 гог 41335
41326	5568	Knife Grinder Emery Wheel
41327	5568	" " " Shaft

NO.	PLATE	NAME
41328	5568	Knife Grinder Emery Wheel Shaft Pulley
		with 1036c
41329	5567	Knife Grinder Frame with 1036c
41330	5568	Kniie Holder with two
		14222
41331	5568	Knife Grinder Knife Holder Bracket with
		157E
41332	5569	Knife Grinder Knife Holder Spring
41333	5569	" " " Clamp
41334	5569	" " " Spring
41335	0000	Knife Grinder complete for 42046 and
41000		42111, Nos. 717c, 970b, 1508e, 1520e,
		41326 to 41332, 42065, two each 313c,
		771d, 878d, 1519E, 41333, 41334, 41513
		and three wood screws $1\frac{1}{4}$ in. No. 12 .
41513	5569	Knife Grinder Emery Wheel Washer for
		41335
42001	5576	Balance Wheel, $2\frac{3}{16}$ in. pulley, with 424c
		and 1354c
42003	5577	Cloth Plate Extension (lower) for 42146
42005	5577	" Lock Spring for 42146
42007	5578	Feed (front) Bar Hinge Pin
42008	5578	" " Connecting Rod with 42009
12000	00.0	and two 1057E
*42009	- '	Feed (front) Connecting Rod Cap for
*42009		
40011	F F F O	42008
42011	5578	Feed (front) Eccentric with two 453c
42012	5578	" " Lifting Eccentric with two
		462c
42013	5578	Feed (front) Lifting Eccentric Connection
42014	5579	" Regulator with 2330 and two
		1259c
42015	5578	Feed (front) Regulator Connection with
		1012E
42016	5579	Feed (front) Regulator Hinge Stud
42017	5580	" " Indicator
42018	5580	" " " Plate
42021	5578	" " Rock Shaft Crank with 157E,
	00.0	for 42155

*42022 42023	E E 7.0	Frame
	5576	Rotary Shart
42024	5576	Dusning (nont)
42025	5579	Clank with 12000 and
		1375c
42026	5576	Frame Rotary Shaft Flanged Bushing
		(back) with 54967

NO.	PLATE	NAME
42027	5577	Frame Side Cover (left) with 19045
4 2028	5577	" " (right) hinged
42029	5576	" Top Cover
42030	5580	" " Extension
42035	5581	Knife (movable) Holder for 42113
42037	5581	" " Cap for 42113
42038	5581	" " Guide with 336F
42039	5581	" " " Plate
42040	5581	" " Screw Extension
		Pin for 42113
42041	5581	Knife (movable) Holder Spring
42042	5581	" Lever
42043	5581	" " Connection with
		42044 and two 175E
*42044		Knife (movable) Lever Connection Cap for 42043
42045	5582	Knife (movable) Lever Hinge Stud
42045	5582	Presser Lever Hinge Stud
42046	5580	Knife (stationary) with 42049
42048	5581	Champing Budg
42049	5580	Stud for 42040
42051	5579	Looper (left hand) Lever with 209н " " Connecting Link
42052	5579	" " " Hinge Stud
42053	5579	Tinge Stud
42054	5544	Needle Bar " " Connecting Link
42055	5544	" " Rod with 42059,
42057	5544	42076 and four 896E
*42059		Looper (right hand) and Spreader Lever
42009		Connection Cap (upper) for 42075
*42059		Needle Bar Connecting Rod Cap (upper)
		for 42057
42061	5544	Needle Bar Connecting Bracket with 187p
		and 223F
42065	5569	Knife Grinder Knife Holder Bracket Hinge
		Stud for 41335
42066	5544	Needle Guard
42069	5576	Presser Lever
42070	5584	" " Lifter
42071	5584	" " Spring
42072	5584	Spreader
42073	5582	Looper (right hand) and Spreader Lever
		with 1259c
42074	5582	Looper (right hand) and Spreader Lever
		Ball Stud
42074	5582	Needle Bar Crank (back) Ball Stud

NO.	PLATE	NAME
42075	5582	Looper (right hand) and Spreader Lever
		Connection with 42059, 42076 and four 896E
*42076		Looper (right hand) and Spreader Lever Connection Cap (lower) for 42075
*42076		Needle Bar Connecting Rod Cap (lower) for 42057
42077	5584	Looper (right hand) and Spreader Lever Connection Guide
42077	5584	Needle Bar Connecting Rod Guide
42078	5584	Looper (right hand) and Spreader Lever Hinge Pin
42079	5579	Feed (front) Rock Shaft Hinge Pin Bushing
42079	5579	Looper (right hand) and Spreader Lever Hinge Pin Bushing
42082	5585	Tension (needle thread) Thread Guide
42083	5585	Thread (looper, left hand) Eyelet, obsolete, use 42242
42084	5585	Thread (looper, left hand) Tube
42086	5564	Machine Base with three wood screws 11/4
		in. No. 12 and four each 935D, 4718, 42088 and 66707
42088	5586	Machine Cushion (felt) for 42086
42089	5566	Wrench for 1324, 1374 and 1629 (Accessories)
42090	5566	Threading Wire (Accessories)
42091	558 4	Looper (right hand) obsolete, use 42166
42092	5585	Thread (looper, right hand) Eyelet, obsolete, use 42127
42093	5585	Thread (looper, right hand) Staple
42096	5585	" (needle) Eyelet
42098	5579	Feed (front) Rock Shaft Hinge Pin
42101	5580	Frame Side Cover (right) Lock Spring
42102	5582	" Top Cover Extension Holder
42103	5544	Needle Bar Crank (back) with 1258c and two 1259c
42104	5544	Needle Bar Crank (front) with 904c, 1258c and 1259c
42105	5544	Needle Bar Crank Shaft
42106	5584	Looper (right hand) and Spreader Lever Connection Oil Tube and Bracket with 29599
42108	5577	Cloth Plate Extension (upper) for 42146
42111	5581	Knife (movable)
42112	5581	" " Gib for 42113

NO.	PLATE	NAME
42113		Knife (movable) Holder 42035 with 133F,
		42037, 42040, 42112 and two 404b
42114	5582	Looper (left hand)
42115	5544	Needle Bar Thread Retainer Bracket
42121	5581	Tension (looper, left hand) Spring
42127	5585	Thread (looper, right hand) Take-up
	Nos. 42	2130 to 42132 for 42133 and 42144
42130	5586	Lifting Lever
42131	5586	" " Bracket
42132	5586	" " Spring
42133		Foot Lifter complete, Nos. 1301D, 4885,
		6439, 42130 to 42132 and two each 1148F,
		1229c and 1547p
42142	5564	Lifting Lever Connecting Rod for 42144
42143	5564	Rock Shaft complete for 42144, Nos. 2763,
1-110	3332	2768, 6337, 7125 and two each 2770 and
		12242
42144		Knee Lifter complete, Nos. 1301p, 42130
111		to 42132, 42142, 42143 and two each
		1148F, 1229c and 1547D
42145	5577	Cloth Plate for 42146
42146		Cloth Plate complete, Nos. 42003, 42005,
15110		42108, 42145, two 236c and five 229E
42147	5557	Feed (back) Bar
42148	5557	" " Connecting Link
42149	5580	" Dog, 3 teeth (16 teeth to the
12110		inch)
42150	5557	Feed (back) Regulator
42151	5557	" (front) Bar with 1253c
42153	5577	" " Eccentric Cover
42154	5557	" " Rock Shaft for 42155
42155		Feed (front) Rock Shaft complete, Nos.
		42021 and 42154
42156	5580	Knife (stationary) Holder
42159		Presser Foot Plate for 42185
42160	5585	" " Spring Adjusting Pin for
		42185
42162	5580	Thread (needle) Take-up
42166	5582	Looper (right hand)
42182	5539	Feed (front) Dog, 17 teeth (16 teeth to
		the inch)
42183		Presser Foot Body for 42185
42184	5539	" Chaining-off Finger for 42185
42185	5539	Presser Foot (spring hinged) complete,
	2000	Nos. 233p, 464c, 9320, 14058, 42159,
		42160, 42183 and 42184

NO.	PLATE	NAME
42186	5539	Throat Plate for 42149 and 42182
42187	5539	Welt Guide (solid)
42188	5539	" (hinged)
42189	5539	" " Holder
42242	7396	Thread (looper, left hand) Eyelet
*42251		Arm with two each 462c and 42253
42253	5544	Needle Bar Bushing for 42251
42290	5578	Feed (front) Regulating Screw Stud Nut Washer
42367	5585	Frame Rotary Shaft Front Bearing Oil Pad (braided cotton)
	N	os. 42410 to 42413 for 42414
42410	7403	Chain Cutting Blade (lower)
42411	7403	" " (upper)
42412	7401	" Cutter Frame Top Cover
42413	7401	" Lifting Lever
42414		Chain Cutter complete, Nos. 42410 to
		42413 and four 217p
42452	7403	Throat Plate for 42149 and 42182, for heavy work
50562c	7396	Looper (left hand) Lever Connecting Link
*		Hinge Screw
54967	7403	Frame Rotary Shaft Flanged Bushing
		(back) Oil Pad (braided cotton) for
		42026
56864	5566	Chain Hook (large) for 6439
56865	7396	" (small) for 6439
66707	7403	Machine Cushion Screw Washer for 42086
120341	5566	Tweezers, curved (Accessories)
120344	5566	Oiler (copper plated) with 120345 (Accessories)
120345	5566	Oiler Spout, 5 in. long, for 120344
120440	5566	Screw Driver (Accessories)
200383c		Thread Unwinder Spool Rest Rod Set
		Screw for 202490
201018c	7396	Thread Unwinder Spool Rest Set Screw for 225389 and 225395
201696ј	7396	Thread Unwinder Thread Guide Lock Nut for 225397
202490	7165	Thread Unwinder Spool Stand with 200383c, for 225397
	Nos	. 225388 то 225392 гоя 225397
225388 225389	7165 7165	Thread Unwinder Spool Rest Rod " " (for one spool)
<i></i>	1100	with 201018c

NO.	PLATE	NAME
225390	7234	Thread Unwinder Thread Cone Holder, for
		inverted cones
225391	7165	Thread Unwinder Thread Guide
225392	7165	" " " Rod with
		208E and 225393
225393	7396	Thread Unwinder Thread Guide Rod
		Washer for 225392
225395	7165	Thread Unwinder Spool Rest (for two
		spools) with 201018c, for 225397
225397	7165	Thread Unwinder complete, for three
		spools, Nos. 2016961, 202490, 225388,
		225389, 225392, 225395, three 225391
		and wood screws 1/2 in. No. 13





PLATE 5557-FULL SIZE



18164-8

PLATE 5563-FULL SIZE




PLATE 5564-ONE-FOURTH SIZE

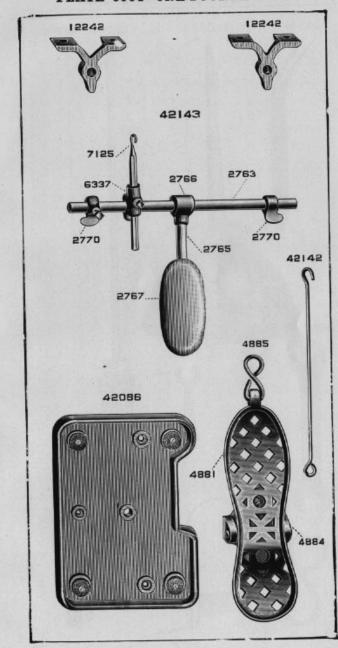


PLATE 5566-ONE-HALF SIZE 120440 42090

PLATE 5567--ONE-HALF SIZE



PLATE 5568-ONE-HALF SIZE




PLATE 5569-FULL SIZE




PLATE 5576-ONE-HALF SIZE








PLATE 5577-ONE-HALF SIZE

















PLATE 5585-FULL SIZE 42083 42092 42096




PLATE 5587-FULL SIZE 203 208 193 1253 207 229 456 464




PLATE 7234-ONE-HALF SIZE




PLATE 7401-ONE-HALF SIZE




PLATE 7403-FULL SIZE

