Singer 7-31 Singer 7-33 Singer 7-41 Form 18275, Revised (640) Printed in U.S.A.

Sec. of

27

Ġ

# LIST OF PARTS

MACHINES Nos. 7-31, 7-33 and 7-41

# INSTRUCTIONS FOR OILING

<

2

To ensure easy running and prevent unnecessary wear of the parts which are in movable contact, the machine requires oiling and when in continuous use, "TYPE B" or "TYPE D" OIL, sold only by Singer Sewing Machine Company, should be applied at least twice each day to all oil holes marked "OIL", as instructed in Form 8183.

> Copyright, U. S. A., 1918, 1928 and 1940 by The Singer Manufacturing Co. All Rights Reserved for all Countries

# INDEX

Page
Accessories 14
Belt Shifter Parts for No. 7-41 Machine 14
Bobbin Winders15 to 17
Driving Attachment for No. 7-31 Machine 18
Driving Attachment for No. 7-31 Machine, obsolute 19
Iron Work for No. 5283 21
Iron Work for No. 5376 2:
Numerical List of Parts 39
Obsolete Parts 33
Machine No. 7-31
Machine No. 7-33 13
Machine No. 7-41 13
Stand (Rocking Treadle) for No. 7-33 Machine 2
Stand (Rotary Treadle) for No. 7-33 Machine 2
Steel Work for Nos. 29707, 29708 and 29712 2
Steel Work for No. 29711, for S.A. No. 5410 Motor 2
Steel Work for No. 29711 with S.D.A 2
Steel Work for No. 29710 2
Table Belt Guide for No. 29711, for No. 7-31 Machine 3
Thread Unwinder for No. 5201, for No. 25207 3
Under Driver Parts 3

### INSTRUCTIONS FOR ORDERING

In ordering from this list, use CNLT the part NUMBER in the FIRST column. The number stamped on a Sewing Machine Part is in every case the number of the single part only.

Every combination of parts sent out as such has its specific number, which, although not stamped on the parts, must be used when ordering the combination. Each number always indicates the SAME PART in whatever list

it appears, or for whatever machine. The letters after some of the numbers indicate the style of

finish only, as follows:

A-Hardened, Polished, Nicksl Plated and Buffed A.A-Buffed and Chromium Plated A.B-Hardened, Polished, Buffed and Chromium Plated A.C-Brown Baking Enamel Finish A.D.Gray Baking Enamel Finish

H-Blued

A.E-Hardened, Bright Rumbled and Nickel Flated A.F-Hardened, Bright Rumbled, Nickel Plated, Bright Rumbled and Chromium Plated B-Polished, Nickel Plated and Buffed C-Hardened Only

C.R-Hardened and Merlized D-Polished Only E-Soft, Not Polished F-Hardened and Polished

F.J-Hardened, Polished and Nickel Plated G-Bright Rumbled and Nickel Plated J-Nickel Plated Only K-Hardened and Nickel Plated L-Brass Flated M-Oxidized

N-Japanned, Dull P-Japanned, Bright P.P-Wrinkle Finish R-Merlized S-Cedmium Plated T-Copper Plated T.A-Hardened, Polished, Copper and Nickel Plated and Buffed T.B-Copper and Nickel Plated and Polished T.J-Copper and Nickel Plated Only T.K-Hardened, Copper and Nickel Plated T.L-Copper and Brass Plated T.M-Copper Plated and Oxidized U-Zinc Plated V-Silver Plated W-Polished and Nickel Plated X-Black Oxide, for Iron and Steel X.C-Hardened and Black Oxide, for Iron or Steel Y-Black Nickel Plated Only Z\_Chromium Plated Z.A-Hardened, Polished, Nickel Plated, Buffed and Chromium Plated Z.B-Polished, Nickel Plated, Buffed and Chromium Plated Z.C-Hardened and Chromium Plated Z.D-Polished and Chromium Plated Z.G-Bright Rumbled, Nickel Plated, Bright Rumbled and Chromium Plated Z.J-Nickel and Chromium Plated

Z.T-Copper and Chromium Plated These letters MUST BE USED when they appear in the list; and AFTER the number as in the list. In this series: 1 to 1500, 50001 to 51500 and 140001 to 142000

are Screw Numbers 1501 to 1800 and 51501 to 51800 are Nut Numbers 1801 to 2000 and 51801 to 52000 are Roller Numbers 2001 to 50000 and 52001 to 140000 and 142001 to 190000 are Sewing Machine Parts, 190001 and upward are numbers of Electrical Parts. The figures in the second column refer only to the plates,


illustrating the parts, and are NOT TO BE USED in ordering. Parts marked with an asterisk (\*) are furnished only when repairs are made at factory.

# LIST OF PARTS COMPLETE FOR

× .

.....

÷



# MACHINE No. 7-31

Heavy Work in Canvas. Length of stitch 2 to 8 to the inch. Clearance under presser foot %16 inch. Alternating pressers. S.D.A. Speed up to 550, according to the material being stitched.

No.	Plate	Name
+58257		Arm with 15404 and two 15405
8702	4475	" Dowel Pin
872E	4479	Screw
58648	22798	" Shaft
11354	4463	Bushing
4370	4478	* * Set Screw
94.9E	22796	Screw
49095	22796	Washer
11913	4462	* Side Cover
65D	4477	<pre># # # Hinge Screw</pre>
58649	22798	Balance Wheel with two 354C
58650		<ul> <li>58649 with 58657, 122469,</li> </ul>
00000		two 1402D and four 401J
25362	7978	Balance Wheel Ball, size 3/16 in
58651	22796	# # Ring with eighteen
00001		25362

PARTS FOR MACHINE No. 7-31

7

No.	Plate	Name	-	-	No.	Plate	Name
58652	22796	Balance Wheel Ball Washer (left)	ł		11375	4464	Feed Regulator
122469	22796	* * * * (right)	1		568E	4477	" " Hinge Screw
1402D	7871	# # # # # Screw.		-	50322D	4477	Thumb Screw
58657	22798	" " Friction Washer (paper)			58243	4461	Rock Shaft
40LJ	4476	" " " Screw			58244		Feed Rock Shaft complete, Nos. 58235 and
354C	4479	* * Set Screw					58243
*19832		Bed			58235	4465	Feed Rock Shaft Crank with 346E
58222	4462	Cloth Plate with four 58221, for 19855			346E	4465	" " Clamping Screw
58221	4402	" " Packing Rivet			10150	4478	# # Screw Center (left)
		Lacking Miscossessessesses	,		1503E	4478	n n n n Nut.
389F	4476	" Screw Crank Connecting Rod with two 575E	l.		294C	4478	# # # # " (right)
19758	4462		1		1503E	4478	n n n n n n Nut.
575E	4476	cap Screw			36114	4456	Guide (6 in. face) for 19855
115 <b>1</b> C	4476	ninge ociew			26419	4463	" (6 in. face) for 19858
1646E	4479	14404			885D	4477	Thumb Screw
11365	4464	Feed Bar	•	-	58258	4464	Lifting Presser Bar
50358C	4478	" Screw Center				22797	Bilting Hessel Dar
1513J	4479	" " " Nut			58617		# # # # # Hinge Stud
11367	4463	" Cam with two 445C	l. l		58618	22796	
445C	4478	*	<b>▲</b> 4	•	500830	22796	
11368	<b>44</b> 65	Connecting Link					Set Screw
5650	4476	" " Hinge Screw	1		58619	22796	Lifting Presser Bar Bell Crank Slide
1513J	4479	" " " Nut					Block
19834	4436	<pre>" Dog (double)</pre>			58621		Lifting Presser Bar Bell Crank Slide
19835	4437	* * (single)	8				Block 58619 with 610D
166D	4476	" * Screw	4		610D	4465	Lifting Presser Bar Bell Crank Slide
19762	4461	* Forked Connection					Block Screw
5650	4478	" " Hinge Screw			1518E	4465	Lifting Presser Bar Bell Crank Slide
1513J	4479	n a a <sup>n</sup> <sup>n</sup> Nut	i. i				Block Screw Nut
9225	4461	" Lifting Rock Shaft with 134D, 2022	:		2718	4465	Lifting Presser Bar Bell Crank Slide
0000		and 19967	1				Block Screw Nut Washer
58288		Feed Lifting Rock Shaft complete, Nos.			58643	22797	Lifting Presser Bar Bracket with two
00000		9225 and 19837	,	•			145E
19837	4463	Feed Lifting Rock Shaft Crank with 692D			145E	4473	Lifting Presser Bar Bracket Clamping
19037	4400	and 1861	1				Screw
2000	4400	Feed Lifting Rock Shaft Crank Clamping			11909	4464	Lifting Presser Bar Lifter with 8761 and
692D	4479		-		11000		8763
		Screw			8760	4465	Lifting Presser Bar Lifter Friction
1861	<b>447</b> 5	Feed Lifting Rock Shaft Crank Roller and	ŕ		0700	1100	Washer
		Stud			16D	4477	Lifting Presser Bar Lifter Hinge Screw
10150	4478	Feed Lifting Rock Shaft Screw Center			8761	4465	" " " Stop Pin
		(left)			11907	4463	" " Lifting Link
1503E	<b>44</b> 78	Feed Lifting Rock Shaft Screw Center		í		4476	# # # " * Cap Screw
		(left) Nut			166D		a a a a a Hinge
294C	4478	Feed Lifting Rock Shaft Screw Center			8763	4465	0
		(right)					Stud
1503E	4478	Feed Lifting Rock Shaft Screw Center			8973	4465	Lifting Presser Bar Lifting Link Hinge
		(right) Nut					Stud Pin
19967	4465	Feed Lifting Rock Shaft Wearing Block		t i	43267	<b>44</b> 65	Lifting Presser Bar Lifting Link Hinge
2022	4465	* * * * * *		1			Stud Washer
		Position Pin		1	11479	4466	Lifting Presser Bar Rock Shaft
134D	4465	Feed Lifting Rock Shaft Wearing Block	-	•	58578	22796	Adjusting
		Screw					Arm with 453C

Ą Ń

6

•

PARTS FOR MACHINE No. 7-31

			44. 44	No.	Plate	Name
No.	Plate	Name		12590	4478	Lifting Presser Foot Set Screw
2117	4475	Lifting Presser Bar Rock Shaft Adjusting		11538	4464	Needle Bar
		Arm Pin		11539	4468	" " Connecting Link
453C	4466	Lifting Presser Bar Rock Shaft Adjusting	<b>a</b> 16	5660	4468	" " Hinge Screw
		Arm Set Screw		1513J	4479	
11481	4463	Lifting Presser Bar Rock Shaft Bracket		19100	4315	Nut
2002	4475			11383	<b>44</b> 68	Needle Bar Connecting Stud with two
		Dowel Pin (lower)		11000	4100	445F
4389	4475	Lifting Presser Bar Rock Shaft Bracket		445F	4478	Needle Bar Connecting Stud Set Screw
		Dowel Pin (upper)		258E	4477	" " Screw Bushing
123E	4476	Lifting Presser Bar Rock Shaft Bracket		19702	4468	" Clamp with 680F and 11385
		Screw		/11385	4468	" " Gib
11484	<b>44</b> 66	Lifting Presser Bar Rock Shaft Crank		680F	4468	* * Thumb Screw
		with 453C and 1850		58253	4400	011 Cup
2117	4475	Lifting Presser Bar Rock Shaft Crank Pin				" " Cover
1850	<b>44</b> 66		• •	11917	4468	" " " Hinge Pin
		Roller and Stud		9084 2205	4468 4468	* * * Latch Spring
453C	4466	Lifting Presser Bar Rock Shaft Crank Set				n n n n n n Screw
		Screw		207 <b>F</b>	4468 4468	011 or Wax Stripper (felt)
11486	850	Lifting Presser Bar Rock Shaft Eccentric	a 72	8953		" " " Washer (steel) for
		Strap with two each 141E and 1528C		11918	4468	11917
141E	4476	Lifting Presser Bar Rock Shaft Eccentric		- 4 - 0	44.00	011 or Wax Stripper Washer (steel) for
		Strap Adjusting Screw		8482	4468	58253
15280	4479	Lifting Presser Bar Rock Shaft Eccentric				011 or Wax Stripper Washer Screw
		Strap Adjusting Screw Nut		207F -	4468	
608C	4466	Lifting Presser Bar Rock Shaft Eccentric		58254	4462	011 Cup complete, Nos. 2205, 8482, 9084,
		Strap Hinge Screw				11917, 11918, 58253, two 8953 and
1518D	4465	Lifting Presser Bar Rock Shaft Eccentric				three 207F
		Strap Hinge Screw Nut		134D	4465	011 Cup Screw
11487	4466	Lifting Presser Bar Rock Shaft Eccentric		58550	22797	Oscillating Rock Shaft
		Strap Hinge Screw Slide		58558		Oscillating Rock Shaft complete, Nos.
58259	4466	Lifting Presser Bar Rock Shaft Eccentric	, ,			1503J, 11165, 512270, 58550, 58560
		Strap Hinge Screw Slide Stop		_		and 58595
11488	4466	Lifting Presser Bar Rock Shaft Eccentric		58552	22796	Oscillating Rock Shaft Hinge Pin
		Strap Hinge Screw Slide Washer		58595		
258E	4477	Lifting Presser Bar Screw Bushing	• •			with 1503J
11489	4466	" " Sleeve (lower)		1503J	4478	Oscillating Rock Shaft Hinge Pin Nut
11490	4466	• • • • • (upper)		512270	22796	2019W
11491		* * * 11490				Bearing
		with 11492		1503J	4478	Oscillating Rock Shaft Hinge Pin Screw
11492	4466	Lifting Presser Bar Sleeve (upper) Cap.				Bearing Nut.
11493	4461	" " " Spring (flat)	•	11165	4469	Oscillating Rock Shaft Oil Pad
58252	4463	# # Bracket		68350	22796	" " " Tube Oil Cup. " " " " With
11770	4476	" " Screw		58559	22796	
4389	4475	" " " Guide Pin				
50323D	4479	Regulating		58554	22796	Oscillating Rock Shaft Oil Tube Joint
		Thumb Screw		49191	22796	* * * * Sleeve
58260	4467	Lifting Presser Foot with 1259C, for	• •	58560	22796	Oscillating Rock Shaft 011 Tube and
		19834				Joint complete, Nos. 58554,58559 and
58261	4467	Lifting Presser Foot with 1259C, for				68350
00001	1101	19835	• •	19842	4461	Oscillating Shaft
				9152	4469	" Collar with two 448C

**∳**\_\_\_\_

8

			- 1	-			Nama
No.	Plate	Name	i.		No.	Plate	Name
448C	4469	Oscillating Shaft Collar Set Screw			9122	4472	Shuttle Race Slide (left) for 19858
19770		" " Crank with 445C	i		58255	4472	Spool Holder Bracket
19789	4469	Oscillating Shaft Crank complete, Nos.	4	•	58256	4472	Spool Holder Bracket complete, Nos.11881
		1508E, 19770 and 19773	i				and 58255
8873	4475	Oscillating Shaft Crank Pin	1		11770	<b>44</b> 76	Spool Holder Bracket Screw
445C	4478	* * * Set Screw	1		851E	4473	* * Tension Spool Pin with
19771	4469	" " " Slide Block	1				fixed cone
19773	<b>44</b> 69	Oscillating Shaft Crank Slide Block com-			8018	4473	Spool Holder Tension Spool Pin Cone
		plete, Nos. 164E, 1136C, 19771 and	1		154 <b>1</b> E	4473	NUC
		19772	ĺ		8019	4473	" " Spring
164E	4469	Oscillating Shaft Crank Slide Block Cap			1188 <b>1</b>		Spool Holder Tension Spool Pin complete,
		Screw	1				Nos. 851E, 1541E, 8018 and 8019
19772	4469	Oscillating Shaft Crank Slide Block Cap			11502	4473	Tension Bracket and Vibrating Presser
		Screw Washer					Bar Cap with 11424
11560	4469	Oscillating Shaft Crank Slide Block Cap	-	-	11501		Tension Bracket and Vibrating Presser
		Screw Stud					Bar Cap complete, Nos. 122E, 9525,
1508E	4469	Oscillating Shaft Crank Slide Block Cap	1				11502,11506,11936,11937,12042 and
		Screw Stud Nut				2,	two 1901
16901	3563	Shuttle Bobbin	-	-	159F	4473	Tension Bracket and Vibrating Presser
58207	4470	" Cylinder					Bar Cap Screw (left)
58271		# 58207 with 1323F and			145F	4473	Tension Bracket and Vibrating Presser
		58209					Bar Cap Screw (right)
8777	3564	Shuttle Cylinder Hinge Pin			5983	4473	Tension Friction Washer (felt)
58644	22795	" Latch			11423	4473	#
43236	4471	" " Hinge Pin			15600	4473	* Regulating Thumb Nut
58666	22795	" " Spring			8905	4473	# # # # Washer
58667	22795	* Frame			607C	4473	Screw Stud
58668		* 58667 with 43236,58644 and			58598		<pre># 607C with 1560C</pre>
00000		58666		1	122E	4473	* * /* Clamping Screw
1323F	3564	Shuttle Tension Regulating Screw			8791	4474	* Spring
58209	4471	" " Spring		ί.	11044	4474	Wheel
58669	22795	Shuttle (cylinder) 4 in. diam., com-		1	12042		Tension (wheel) complete, Nos. 8791,
00000		plete, Nos. 8777,16901,58271,58668					8905 (11044, 11423, 58598 and two 5983.
		and 120571			11424	4474	Thread Eyelet for 11502
120571	22795	Shuttle (cylinder) Opener	•	•	11950	4474	<b>* *</b> 11503
19845	4472	" Driver with 445C			11495	4468	# " (side of arm)
8873	4475	" " Pin,		1	190J	4468	* * * * * Screw
445C	4478	Set Screw		1	2102	4474	" Retaining Disc
19846	4441	" Race Back		1	15600	4473	" Regulating Thumb Nut
2049	4475	" " Position Pin			8905	4473	* * * * *
19847	4441	" " Spring		1			Washer
660D	4477	# # # Screw		1	606E	4474	Thread Retaining Screw Stud
19848		Body			58597		" " " 606E with
19849	4441	Shuttle Race complete, Nos. 660D, 19846		1			1560C
10010	1111	to 19848 and two 2049		Ì	2103	4474	Thread Retaining Spring
134D	4465	Shuttle Race Screw	-		11503		Thread Retainer complete, Nos. 2103,
19850	4462	" " Frame with 11838	•	i T			8905, 58597 and two 2102
19850 116D		" " " Clamping Screw		1	11505	4461	Thread Take-up Cam with two 434C
	4475	<pre># # Position Pin</pre>		1	8873	4475	# # <sup>#</sup> Pin
11838	4472	" " Slide (right) for 19858	•	i =	434C	4478	" " Set Screw
9121	4416	Waldo (Light) for Storette		i	1010	~ * / V	

Ì

- į

10

12

10		
No.	Plate	Name
*58331		Thread Take-up Lever
58332	7874	" " 58331 with 1995 and
00000		9219
50437D	4477	Thread Take-up Lever Hinge Screw
1995	4475	Roller and Screw
		Stud with 1518E
1518E	4465	Thread Take-up Lever Roller and Screw
		Stud Nut
9219	7872	Thread Take-up Lever Thread Eyelet Bush-
		ing
11506	4474	Thread Take-up Spring
11936	4474	Regulator Plate
190J	4468	
		Adjusting Screw
11937	4474	Thread Take-up Spring Staple
9525	4474	wabite1
19853		Throat Plate Body for 19855
19854	4436	" " Needle Hole Strip for 19855 " " " " Screw
389F	4476	Throat Plate complete for 19834, Nos.
19855	4436	19853. 19854 and two 389F
10050		Throat Plate Body for 19858
19856 19857	4437	* * Needle Plate for 19858
19657 231F	4437 4476	# # # <sup>#</sup> Screw
19858	4437	Throat Plate complete for 19835, Nos.
19090	1107	231F. 19856 and 19857
No	to: Uhen	Throat Plate No. 19858 is used, Shuttle
NO		lides Nos. 9121 and 9122 are also required.
381D	4476	Throat Plate Screw
*15404		Trade Mark
15405	7871	" " Rivet
11508	850	Vibrating Presser Bar
11509	4475	" " Cushion (rawhide).
233D	4475	# # # Screw
58620	22797	" " Hinge Bracket with
		145E
145E	4473	Vibrating Presser Bar Hinge Bracket Ad-
		justing Screw
164D	4469	Vibrating Presser Bar Hinge Cap Screw
41544	4475	
		Washer
11512	4475	Vibrating Presser Bar Spring
11939	4475	# # # Adjusting
•		Staple
1903	4468	Vibrating Presser Bar Spring Adjusting
		Staple Screw
223D	4475	Vibrating Presser Bar Spring Screw
19860	4467	" " Foot for 19834
58262	4467	19000
698D	4476	Screw
1547D	4479	* * Nut

# MACHINE No. 7-33

~ C

-

- | -

No. 19747

19991

×

Has Balance Wheel No. 58411, for under driver. Diameter of Belt Groove,  $4 \frac{11}{16}$  inches, or Balance wheel (two speed) No. 58563 for Foot Power Stand. Diameter of belt grooves,  $4 \frac{5}{16}$  and 7 inches.

# THIS MACHINE IS THE SAME AS NO. 7-31 MACHINE, WITH THE FOLLOWING EXCEPTIONS:

No.	Plate	Name
19923	7875	Arm Shaft, in place of 58648
58563	22798	Balance Wheel (two speed) with two 9090,
	j.	for Stand, in place of 58650
909C	22796	Balance Wheel Set Screw, in place of
		354C
5841 <b>1</b>	7879	Balance Wheel with two 354C, for Under
		Driver, in place of 58650

# MACHINE No. 7-41

Has Belt Shifter for Flat Belt. Balance wheel and pulley (tight) No. 19991. Diameter of pulley, 7 inches.

THIS MACHINE IS THE SAME AS NO. 7-31 MACHINE, WITH THE FOLLOWING EXCEPTIONS:

Plate	Name
7875	Arm Shaft, in place of 58648
787 <del>)</del>	Balance Wheel and Pulley (tight) with
	two 354C, in place of 58650

. . .

. . .

### BELT SHIFTER PARTS

Plate	Name
7878	Fork
4478	* Set Screw
7876	Frame with 8804 and two 434C
7874	Handle
7874	Guide Rod
7871	* * Pin
7876	Pulley (loose)
7872	" Collar with two 448C
4469	" " Set Screw
7874	Slide Rod
4475	* * Pin
7874	* * Spring
7872	Collar with two 448C
4469	* * * * Set Screw
7876	Treadle
7871	" Shaft
7872	* Spring
7876	Stand
7876	Treadle complete, Nos. 4879, 4881 to
	4884 and two wood screws 1 in. No.16
	Belt Shifter complete, Nos. 10D, 2117,
	3012,4885,6439,9137,11446,11451,
	11453,11454,11459,11940,11941 and
	19991 to 19993

# BOBBIN WINDERS

# BOBBIN WINDER

(SWINGING AUTOMATIC, LEFT HAND)

FOR NO. 7-31 MACHINE

No.	Plate	Name
41894	4485	Base with 449C
894E	4476	Screw
60213	4483	Bobbin Position Pin
41896	4485	Frame
41441	4485	# Hinge Pin
449C	4478	" " Set Screw
4784	4487	Oil Pad (felt)
41897	4485	Spring
43270	4486	Friction Pulley with 43271, two 448C and ten 26070
43271	4486	Friction Pulley Ring (leather)
26070	22796	" " Rivet
<b>44</b> 80	4469	# Set Screw

- i

. .

. [ -

\*

- -

. .

k

i

-

No.

11940

19994

434C 11941

No.	Plate	Name
11361	4482	Bed Bracket (left) with wood screw 1 in.
		No. 16 (for machine on top of table)
11360	4482	Bed Bracket (right) with wood screw 1 in.
		No. 16 (for machine on top of table)
507E	4476	Bed Bracket Bolt with 1515E
1515E	4479	" " Nut
41124	4480	Bridle Iron with four each 41125 and
		51080E, for 5283, 5376, 29707, 29708
		and 29711
51080E	7873	Bridle Iron Bolt with 51578E
51578E	7873	" " Nut
41125	4483	" " Washer
120344	4484	Oiler (copper plated) with 120345
120345	4484	" Spout, 4 1/2 in. long
11831	4484	Screw Driver (large)
26026	4484	" " (small)
126501	7871	Table Clamp
51092P	7873	" " Bolt with 1600E
126612		# 51092P with 126079 and
		126501 (for attaching tables to new
		steel work)
1600E	7873	Table Clamp Bolt Nut
126079	7871	" " Lock Washer
8908	4484	Wrench for 1520
8909	4484	692, 1513, 1524 and 50323
8910	4484	* * 1508
8911	4484	* * 1503
23535	4484	# 346, 1528 and 1547

# BELT SHIFTER PARTS

# FOR NO. 7-41 MACHINE

No.	Plate	Name
6439		Chain, 36 in. to 45 in., with 56864 and
		56865
	Note: When	ordering No. 6439, give length required.
4879	7871	Chain Connecting Link
56864	7871	# Hook (large)
56865	7871	" " (small)
11446	7871	" Eyelet
9137	7872	Pulley
10	D 7872	" " Screw

### BOBBIN WINDER

16

No.	Plate	Name
60214	4486	Spindle
454C	4478	* Set Screw
60215	4486	Shaft with 454C and 60213
60216	4486	Stop Latch
11107	4486	" Hinge Pin
2269	4483	* * Pin
41899	4486	Tripping Arm with 176E
176E	4476	Clamping Screw
60217	4485	Bobbin Winder, Nos. 2269, 11107, 41441, 41894, 41896, 41897, 41899, 43270, 60214 to 60216 and two 4784
60218	4481	Bracket
50124D	4479	* Screw
9842	4475	" " Washer

### THREAD UNWINDER PARTS

No.	Plate	Name
27555	7285	Spool Pin
27583	7285	" Rest
27556		27583 with 138B and two 27555
138B	4476	Set Screw
27557	7285	Stand with 1388
2102	4474	Tension Disc
156CC	4473	Regulating Thumb Nut
828C	4474	Screw Stud
42418		# # 8280 with 15600
2103	4474	* Spring
5769	4474	Thread Eyelet
17547	4474	# # Guard
60608	7285	Thread Guard
27560	7285	Rod, 26 in. long
138B	4476	Set Screw
330 E	4478	Set Screw
60609		Thread Guard complete, Nos. 330E, 2103, 5769,17547,42418,60608 and two 2102.
41823	7285	Thread Unwinder complete, for two large spools, Nos. 27556,27557,27560,60609 and three wood screws 1 1/4 in. No. 12
60219		Bobbin Winder (swinging automatic, left hand) complete, Nos. 9642, 41823, 50124D, 60217, 60218 and three 894E.

### BOBBIN WINDER

# (SWINGING AUTOMATIC, LEFT HAND)

# FOR NO. 16901

# FOR NO. 58411, FOR NO. 7-33 MACHINE

# THIS BOBBIN WINDER IS THE SAME AS NO. 60219, WITH THE FOLLOWING EXCEPTIONS:

No.	Plate	Name
60274	22797	Bracket, in place of 60218
60276		Bobbin Winder (swinging automatic, left
		hand) complete, Nos. 9842, 41823,
		50124D, 60217, 60274 and three 894E.

### BOBBIN WINDER

### (SWINGING AUTOMATIC, LEFT HAND)

## FOR NO. 16901

### FOR NO. 58563, FOR NO. 7-33 MACHINE

# THIS BOBBIN WINDER IS THE SAME AS NO. 60219,

### WITH THE FOLLOWING EXCEPTIONS:

No.	Plate
60227	22797
60279	

Name Bracket, in place of 60218..... Bobbin Winder (swinging automatic, left hand) complete, Nos. 9842, 41823,

# 50124D, 60217, 60227 and three 894E.

### BOBBIN WINDER

# (SWINGING AUTOMATIC, LEFT HAND) FOR NO. 16901, FOR NO. 7-41 MACHINE

THIS BOBBIN WINDER IS THE SAME AS NO. 60219, WITH THE FOLLOWING EXCEPTIONS:

No.	Plate	Name
60264	22797	Bracket, in place of 60218
60278		Bobbin Winder (swinging automatic, left hand) complete, Nos. 9842, 41823,
		50124D, 60217, 60264 and three 894E.

# DRIVING ATTACHMENT

# FOR NO. 7-31 MACHINE

No.	Plate	Name
58649	22798	Balance Wheel with two 354C
58650		58649 with 58657, 122469,
00000		two 1402D and four 401J
25362	7978	Balance Wheel Ball, size 3/16 in
58651	22796	Ring with eighteen
00001		25362
58652	22796	Balance Wheel Ball Washer (left)
22469	22796	" " " (right)
1402D	7871	# # # # Screw.
58657	22798	* * Friction Washer (paper)
401J	4476	Screw
354C	4479	Set Screw
8984	4482	Brake Block (wood)
58458	22796	* * Stud
10360	22796	# # Set Screw
58653	22798	Friction Pulley, 7 in. diam., 1 1/2 in.
		face, with 448C and 58654
58654	22798	Friction Pulley Center Bearing
4480	4469	Set Screw
58459	22798	Lever with 1036C and 58458
58460		* 58459 with 134D, 8984, 8991, 8992,
		58462 and two 497E
59462	22797	Lever Bracket
497E	4479	Bolt with 1522E
1522E	4479	* * * Nut
134D	4465	Screw
8991	4482	Washer
8992	4482	" Spring
14785	4482	Hook (for machine on top of
		table)
19863	4482	Lever Spring Hook (for machine flush
		with table)
1520E	4479	Lever Spring Hook Nut
<b>60</b> 55	4483	# # Washer
9091	<b>44</b> 80	Shaft Driving Pulley (sectional) 10 in.
		diam., 1 1/2 in. face, 1 3/16 in.
		bore, with two 597C
597C	4479	Shaft Driving Pulley Clamping Screw
126036	7878	Treadle
126037		126036 with 2718, 50581R and
		126038
126205	7876	Treadle Bracket (left)
126207	7871	# # Hook

# DRIVING ATTACHMENT

19

ή

٠

А.

No.	Plate	Name
23258	7871	Treadle Bracket (left) Hook Friction
		Washer
126208	7871	Treadle Bracket (left) Hook Rivet
126206		Treadle Bracket (left) complete, Nos.
		23258,126205,126207,126208 and two
		wood screws 1 in. No. 14
46681	7876	Treadle Bracket (right)
60502		# # 46681 with two
00000		wood screws 1 in. No. 14
126038	7876	Treadle Extension
50581R	7873	" Screw
2718	4465	Washer
60858	7870	Hanging Hook
27639	4462	Pitman Rod
80223	22796	Clamp with 361C
3610	22796	* * * * Screw
		Treadle Pitman complete, Nos. 80223 and
60626	7875	
	2	27639
126211		Treadle complete, Nos. 60502, 126037 and
		126206
126212		Treadle and Pitman complete, Nos. 60626,
		60858 and 126211
58655		Driving Attachment complete, Nos. 1520E,
		6055, 9091, 14785, 58460, 58650 to
		58653 and 126212

# DRIVING ATTACHMENT

# FOR NO. 7-31 MACHINE

# (OBSOLETE)

No.	Plate	Name
58247	4480	Balance Wheel with two 354C
58289		# 58247 with 11442 and four
		401E
8873	4475	Balance Wheel Pin
354C	4479	* * Set Screw
8984	4482	Brake Block (wood)
9D	4477	Screw
11440	4480	Friction Pulley, 7 in. diam., 1 1/2 in.
		face, with 4480 and 11441
11441	4483	Friction Pulley Center Bearing
448C	4469	# Set Screw
11442	4480	" " Washer (paper)
401E	4476	* * Screw
58248	4480	Lever

# DRIVING ATTACHMENT

20

No.	Plate	Name
58286		Lever 58248 with 9D,134D,8984,8991,8992,
00000		19663 and two 497E
19663	4480	Lever Bracket
497E	4479	Bolt with 1522E
1522E	4479	* * * Nut
134D	4465	* Screw
8991	44.82	" Washer
8992	4482	<pre>     Spring </pre>
14785	4482	" Hook (for machine on top of
		table)
19863	4482	Lever Spring Hook (for machine flush with table)
1520E	4479	Lever Spring Hook Nut
6055	4483	" " " Washer
11864	7879	Shaft Driving Pulley (sectional) 10 in.
		diam., 1 1/4 in. face, 1 3/16 in.
		bore, with two 597C
597C	4479	Shaft Driving Pulley Clamping Screw
126036	7878	Treadle
126205	7876	Bracket (left)
126206		Treadle Bracket (left) complete, Nos.
		23258,126205,126207,126208 and two
		wood screws 1 in. No. 14
126207	7871	Treadle Bracket (left) Hook
23258	7871	Friction
		Washer
126208	7871	Treadle Bracket (left) Hook Rivet
46681	7876	# * (right)
60502		# 46681 with two
		wood screws 1 in. No. 14
27637	4462	Treadle Pitman Rod (lower)
150208	22796	* * * * Spring
6055	4483	• • • • • Washer
27639	4462	<b>* * * (</b> upper)
80223	22796	Clamp with 361C
361C	22796	• • • • Screw
27640	4462	Treadle Pitman complete, Nos. 2762,6055, 27637, 27639, 80223 and 150208
2762	4483	Treadle Stop Collar with 362C
3620	4483	" " Bet Screw
126209		Treadle complete, Nos. 60502, 126036 and
100000		126206
126210		Treadle and Pitman complete, Nos. 27640
TUCUTO		and 126209
19862		Driving Attachment complete, Nos. 1520E,
10000		6055,8873,11440,11864,14785,58286,
		58289 and 126210

# IRON WORK FOR No. 5283 (OBSOLETE)

No.	Plate	Name
27279		Brace (table)
27006	4480	# 27279 with 499E and two each
2,000		12620 and wood screws 1 1/2 in. No.
		14
499E	7288	Brace Bolt with 1522E
1522E	4479	" " Nut
12620	7288	* * Washer
12620	7288	# Washer
27042	4480	Leg, 25 1/2 in. wide, with four each
		1114E and 9281
1114E	7873	Leg Foot Screw
9281	7872	" " Washer
27095	4480	Rail, 30 in., single flat, with two
		492E, four each 12620, wood screws 1
		in. No. 10 and eight wood screws
		1 1/2 in. No. 14
492E	7288	Rail Bolt with 1522E
1522E	4479	* * Nut
12620	7288	* * * Washer
12620	7288	# Washer
41163		Iron Work complete, two each Nos. 27006,
		27042 and 27095

# IRON WORK FOR No. 5376 (OBSOLETE)

No.	Plate	Name
27279		Brace (table)
27006	4480	# 27279 with 499E and two each
		12620 and wood screws 1 1/2 in. No.
		14
499E	7288	Brace Bolt with 1522E
1522E	4479	* * Nut
12620	7288	Washer
12620	7288	Washer
27022	4481	Journal Box with 27029, 27030, 41157,
		41158 and two 121E
+41157		Journal Box Bottom
+41158		" Top

22

# IRON WORK

- <sup>1</sup> •

- •

i i

i

- 1 -

1

. .

. .

- | -

.

- - -

N	<b>5</b> 3	Nomo
No.	Plate	Name
27025	4481	Journal Box Bracket, 6 in. drop, with 421E and 1507J
27028	4481	Journal Box Bracket Adjusting Slide
	7288	Bolt with 1522E
489E	7200 4479	* * * * Nut
1522E		Washer
12620	7288	Washer
12620	7288	<pre>* Oil Feeder (felt)</pre>
27029	4483	Reservoir
27030		10001+011
121E	4476	<pre>* * Screw * Set Screw</pre>
421E	4478	Nut
1507J	4479	144 0
27042	4480	Leg, 25 1/2 in. wide, with four each
00040		1114E and 9281 Leg complete, Nos. 489E, 27022, 27025,
27043		
		27028, 27042 and two each 12620 and
		41300
1114E	7873	Leg Foot Screw
9281	7872	Wd31101 · · · · · · · · · · · · · · · · · ·
27061	4480	Pulley (sectional) 6 in. diam., 1 1/4
		in. face, 1 3/16 in. bore, with two
		5970
597C	4479	Pulley Clamping Screw
27095	4480	Rail, 30 in., single flat, with two
		492E, four each 12620, wood screws 1
		in. No. 10 and eight wood screws
		1 1/2 in. No. 14
492E	7288	Rail Bolt with 1522E
1522E	4479	Nut
12620	7288	Wabiter
12620	7288	Washer
27104	7876	Safety Guard Bracket (left)
27105	7876	" " (right)
41300		Safety Guard Bracket complete, Nos.492E,
		27104, 27105 and two 12620
492E	7288	Safety Guard Bracket Bolt with 1522E
1522E	4479	MU
12620	7288	#G01101 + + + + +
12620	7288	HCDICI
27108	4481	Shaft Collar with 432C
4320	4478	" Set Screw
		Four feet two inches of 1 3/16 in.shaft-
		ing
		Thirteen feet of 1 in. flat belting
41164		Iron Work complete, Nos. 27061, two each
		27006,27043,27095,27108, four feet
		two inches of 1 3/16 in. shafting
		and thirteen feet of 1 in. flat
		belting

# STAND

# (ROCKING TREADLE) FOR NO. 7-33 MACHINE

No.	Plate	Name
25004	7882	Band Wheel (two speed) 11 15/16 in. and
		14 3/16 in. diam., with 9296
55 <b>9E</b>	7870	Band Wheel Stud
1503E	4478	* * * Nut
150D	7881	# # Screw
25011	7881	# # # Washer
25114	7881	# # # Washer
25012		Belt, size 3/8 in., length 80 1/2 in.,
	3	with 25030
25030	7881	Belt Hook
25034	1860	Brace with two 46629
534E	7881	* Bolt with 1510E
1510E	7881	" Nut
25061	1860	Leg (left)
25062	1860	<pre>" (right)</pre>
25073	7882	Pitman (wood)
25089	7881	Cotter Pin
9296	7881	* Stud
11743	7881	Washer
25080	7882	Treadle with two each 164D, 25085 and
		41544
2970	22795	Treadle Screw Center
46629		# # 2970 with 1507R
1507R	4479	# # " Nut
25085	•	* Strap (leather)
164D	4469	# Screw
41544	4475	Washer
25086	7870	Wrench for 1507 and 1510
25206		Stand (iron work) complete, Nos. 150D,
		559E,1503E,25004,25011,25034,25061,
		25062, 25073, 25080, 25114, two each
		11743, 25089 and four 534E

24

# STAND

(ROTARY TREADLE)

FOR NO. 7-33 MACHINE

No.	Plate	Name
25087	4460	Band Wheel (two speed) 12 in. and 14 in.
		diam., with 25088
8873	4475	Band Wheel Pin
25090	4460	# Shaft
25091	7870	" " Crank with 355C and 25088
8873	4475	• • • • Pin
3550	7881	<pre># # # Set Screw</pre>
25013		Belt, size 3/8 in., length 86 1/2 in.,
		with 25030
25030	7881	Belt Hook
25093	4459	Brace with 4480
534E	7881	Bolt with 1510E
1510E	7881	* * Nut
25094	4459	Leg
25326	4460	Stay Rod
15880	7873	#
25327	7881	" " " Packing
25328		Leg Stay Rod complete, Nos. 25326 and
		two each 1588C and 25327
25095	4460	Pitman with four wood screws 1 1/8 in.
		No. 6 R.H.B
25089	7881	Pitman Cotter Pin
25088	7881	" Stud
11743	7881	<b>*</b> Washer
25096	7875	Treadle with four 129E
129E	7881	* Screw
25097	<b>44</b> 60	Shaft
25098	7870	# Bushing
448C	4469	" " Set Screw
25091	7870	Crank with 355C and 25088.
8873	4475	<b>* * *</b> Pin
3550	7881	" " Set Screw
25099	7881	Collar with 448C
448C	4469	" " Set Screw
25086	7870	Wrench for 1510
25207		Stand (iron work) complete, Nos. 25087,
		25090,25093,25097 to 25099,25328,two
		each 25094 to 25096, three 25091 and
		four each 534E,8873,11743 and 25089.

# STEEL WORK

# FOR NOS. 29707, 29708 AND 29712

No.	Plate	Name
126611	7880	Brace (table) with 1 1/4 in. No. 12
		F.H.B. wood screw
126508	7880	Leg
51057N	7873	" Bolt with 1522E
1522E	4479	" " Nut
12620	7288	" " Washer
126509	7871	* * Socket Washer
126512	7880	Cross Member, 25 1/4 in. long
51057N	7873	Bolt with 1522E
1522E	4479	* * * * Nut
12620	7288	wasner
126509	7871	Socket Washer
51038E	7873	* Foot Screw
9842	4475	" " Washer
126514		Leg with Rail complete, Nos. 126512,
		126516, two 126508 and four each
		9842,12620,51038E,51057N and 126509.
126516	7880	Rail, 32 3/8 in. long
	7000	
126616		Steel Work complete, two each Nos.126514
		and 126611

# STEEL WORK

FOR NO. 29711, FOR S. A. NO. 5410 MOTOR

No.	Plate	Name
126611	7880	Brace (table) with 1 1/4 in. No. 12
120011		F.H.B. wood screw
27022	4481	Journal Box with 27029,27030,41157,41158
		and two 121E
*41157		Journal Box Bottom
*41158		* * Top
27121	7878	" Bracket, 8 in. drop, with
		421E and 1507J
839R	7873	Journal Box Bracket Bolt with 1522E
1522E	4479	" " " Nut
12620	7288	* * * * * Washer
126504	7876	# Hanger Bracket
126957		# # " # 126504 with
		839R, 12620, 51057R and 126509

- -

. .

• •

• •

- -

. .

. .

# 26

# STEEL WORK

No.	Plate	Name
51057R	7873	Journal Box Hanger Bracket Bolt with
020010		1522E
1522E	4479	Journal Box Hanger Bracket Bolt Nut
12620	7288	# # # # # # Wash-
		er
126509	7871	Journal Box Hanger Bracket Bolt Socket
100000		Washer
126505		Journal Box Hanger Bracket complete,
100000		Nos. 27022, 27121 and 126957
27029	4483	Journal Box Oil Feeder (felt)
27030		" " Reservoir
121E	4476	* * Screw
421E	4478	* Set Screw
1507J	4479	" " " Nut
126508	7880	Leg
51057N	7873	* Bolt with 1522E
1522E	4479	" " Nut
12620	7288	* * Washer
126509	7871	Socket Washer
126512	7880	" Cross Member, 25 1/4 in. long
51057N	7873	Bolt with 1522E
1522E	4479	W W W Nut
12620	7288	# # # # Washer
126509	7871	* * * * Socket Washer
120509 51038E	7873	* Foot Screw
9842	4475	Washer
9042 126514		Leg with Rail complete, Nos. 126512,
120314		126516, two 126508 and four each
		9842,12620,51038E,51057N and 126509.
27061	4480	Pulley (sectional) 6 in. diam., $1 \frac{1}{4}$
27001	4400	in. face. 1 3/16 in. bore, with two
		59%
5970	4479	Pulley Clamping Screw
126516	7880	Rail, 32 3/8 in. long
27108	4481	Shaft Collar with 432C
4320	4478	" Set Screw
4020		Four feet two inches of 1 3/16 in.shaft-
		ing
		Thirteen feet of 1 in. flat belting
126620		Steel Work complete, Nos.27061, two each
100000		27108,126505,126514,126611,four feet
		two inches of $1 3/16$ in, shafting
		· · · · · · · · · · · · · · · · · · ·
		and thirteen feet of 1 in. flat
		belting

# STEEL WORK

# FOR NO. 29711 WITH S. D. A.

No.	Plate	Name
126611	7880	Brace (table) with 1 1/4 in. No. 12
INCOLL	,000	F.H.B. wood screw
27015	7878	Floor Stand or Hanger Foot, 5 in., with
<b>N, 01</b> 0		six wood screws 1 1/2 in. No. 16
27018		Floor Stand complete, Nos. 492E, 12620,
		27015, 27022, 27026 and 27028
27022	4481	Journal Box with 27029, 27030, 41157,
		41158 and two 121E
<b>*411</b> 57		Journal Box Bottom
+41158		" " Top
27026	<b>, 7878</b>	" " Bracket, 6 in. high, with
		421E and 1507J, for 27018
27121	7878	Journal Box Bracket, 8 in. drop, with
		421E and 1507J, for 126505
27028	4481	Journal Box Bracket Adjusting Slide
492E	7288	" " Bolt with 1522E, for
		27018
839R	7873	Journal Box Bracket Bolt with 1522E, for
		126505
1522E	4479	Journal Box Bracket Bolt Nut
12620	7288	# # # # Washer
126504	7876	Hanger Bracket
126504 126957	7876	# # # # 126504 with
126957		" " " 126504 with 839R, 12620, 51057R and 126509
	7876  7873	Journal Box Hanger Bracket Bolt with
126957 51057R	7873	Journal Box Hanger Bracket Bolt with 126509
126957 51057R 1522E	 7873 4479	Journal Box Hanger Bracket Bolt Nut
126957 51057R	7873	Journal Box Hanger Bracket Bolt Nut Journal Box Hanger Bracket Bolt with 1522E
126957 51057R 1522E 12620	7873 4479 7288	Journal Box Hanger Bracket Bolt With 1522E Journal Box Hanger Bracket Bolt With 1522E Journal Box Hanger Bracket Bolt Nut
126957 51057R 1522E	 7873 4479	Journal Box Hanger Bracket Bolt Nut Journal Box Hanger Bracket Bolt Nut. Journal Box Hanger Bracket Bolt Nut. Journal Box Hanger Bracket Bolt Socket
126957 51057R 1522E 12620 126509	7873 4479 7288	Journal Box Hanger Bracket Bolt Nut Journal Box Hanger Bracket Bolt Nut Journal Box Hanger Bracket Bolt Nut Journal Box Hanger Bracket Bolt Nut
126957 51057R 1522E 12620	7873 4479 7288	Journal Box Hanger Bracket Bolt Nut Journal Box Hanger Bracket Bolt Nut Journal Box Hanger Bracket Bolt Nut Journal Box Hanger Bracket Bolt Socket Washer Journal Box Hanger Bracket Complete,Nos.
126957 51057R 1522E 12620 126509 126505	7873 4479 7288 7871	Journal Box Hanger Bracket Bolt Nut """""""""""""""""""""""""""""""""
126957 51057R 1522E 12620 126509 126505 27029	7873 4479 7288	<pre># # # 126504 with 839R, 12620, 51057R and 126509 Journal Box Hanger Bracket Bolt with 1522E Journal Box Hanger Bracket Bolt Nut # # # # Washe er Journal Box Hanger Bracket Bolt Socket Washer Journal Box Hanger Bracket complete,Nos. 27022, 27121 and 126957 Journal Box 011 Feeder (felt)</pre>
126957 51057R 1522E 12620 126509 126505 27029 27030	7873 4479 7288 7871  4483	Journal Box Hanger Bracket Bolt Nut Journal Box Hanger Bracket Bolt Nut Journal Box Hanger Bracket Bolt Nut """""""""""""""""""""""""""""""""
126957 51057R 1522E 12620 126509 126505 27029	7873 4479 7288 7871  4483	Journal Box Hanger Bracket Bolt Nut Journal Box Hanger Bracket Bolt Nut Journal Box Hanger Bracket Bolt Nut """""""""""""""""""""""""""""""""
126957 51057R 1522E 12620 126509 126505 27029 27029 27030 121E	7873 4479 7288 7871  4483 -4476	Journal Box Hanger Bracket Bolt Nut Journal Box Hanger Bracket Bolt Nut Journal Box Hanger Bracket Bolt Nut Journal Box Hanger Bracket Bolt Socket Washer Journal Box Hanger Bracket Bolt Socket Washer Journal Box Hanger Bracket complete,Nos. 27022, 27121 and 126957 Journal Box Oil Feeder (felt) Screw Screw
126957 51057R 1522E 12620 126509 126505 27029 27030 121E 421E	7873 4479 7288 7871  4483 -4476 4478	Journal Box Hanger Bracket Bolt Nut Journal Box Hanger Bracket Bolt Nut Journal Box Hanger Bracket Bolt Nut Journal Box Hanger Bracket Bolt Socket Washer Journal Box Hanger Bracket Bolt Socket Washer Journal Box Hanger Bracket complete,Nos. 27022, 27121 and 126957 Journal Box Oil Feeder (felt) Screw Set Screw
126957 51057R 1522E 12620 126509 126505 27029 27030 121E 421E 1507J	7873 4479 7288 7871  4483 -4476 4478 4479	Journal Box Hanger Bracket Bolt Nut Journal Box Hanger Bracket Bolt Nut Journal Box Hanger Bracket Bolt Nut Journal Box Hanger Bracket Bolt Socket Washer Journal Box Hanger Bracket Bolt Socket Washer Journal Box Hanger Bracket complete,Nos. 27022, 27121 and 126957 Journal Box Oil Feeder (felt) Screw Screw
126957 51057R 1522E 12620 126509 126509 126505 27029 27029 27029 27030 121E 421E 1507J 126508	7873 4479 7288 7871  4483  4476 4478 4479 7880	Journal Box Hanger Bracket Bolt Nut Journal Box Hanger Bracket Bolt Nuth 1522E Journal Box Hanger Bracket Bolt Nut Journal Box Hanger Bracket Bolt Socket Washer Journal Box Hanger Bracket Complete,Nos. 27022, 27121 and 126957 Journal Box Oll Feeder (felt) Screw Screw Journal Box Screw Market Screw
126957 51057R 1522E 12620 126509 126505 27029 27030 121E 421E 1507J 126508 51057N	7873 4479 7288 7871  4483  4476 4478 4479 7880 7873	Journal Box Hanger Bracket Bolt With 126504 with 839R, 12620, 51057R and 126509 Journal Box Hanger Bracket Bolt with 1522E Journal Box Hanger Bracket Bolt Nut # " " Wash- er Journal Box Hanger Bracket Bolt Socket Washer Journal Box Hanger Bracket complete,Nos. 27022, 27121 and 126957 Journal Box 011 Feeder (felt) # " Reservoir # Screw # Screw # " Nut Leg " Bolt with 1522E
126957 51057R 1522E 12620 126509 126509 126505 27029 27030 121E 421E 1507J 126508 51057N 1522E	 7873 4479 7288 7871  4483  4478 4478 4478 4479 7880 7873 4479	<pre>Anner Bracket Bolt with 839R, 12620, 51057R and 126509 Journal Box Hanger Bracket Bolt with 1522E Journal Box Hanger Bracket Bolt Nut # " " " Wash- er Journal Box Hanger Bracket Bolt Socket Washer Journal Box Hanger Bracket complete,Nos. 27022, 27121 and 126957 Journal Box 011 Feeder (felt) " " Reservoir " Screw " Set Screw " Set Screw " Nut</pre>

27

• . •

• •

. .

. .

• •

. .

. | .

- 1 -

### STEEL WORK

No.	Plate	Name
126512	7880	Leg Cross Member, 25 1/4 in. long
51057N	7873	" " Bolt with 1522E
1522E	4479	Nut
12620	7288	" " " Washer
126509	7871	* * * * Socket Washer
51038E	7873	Foot Screw
9842	4475	*
126514		Leg with Rail complete, Nos. 126512,
		126516, two 126508 and four each
		9842,12620,51038E,51057N and 126509.
126516	7880	Rail, 32 3/8 in. long
27108	4481	Shaft Collar with 4320
4320	4478	" Set Screw
		Driving Pulley, 10 in. diam., 3 in.face,
		1 3/16 in. bore
		Five feet of 1 3/16 in. shafting
		Nine feet of 1 in. flat belting
126619		Steel Work complete, Nos. 27018, pulley
		(solid) 10 in. diam., 3 in. face,
		1 3/16 in. bore, two each 27108,
		126505, 126514, 126611, five feet of
		1 3/16 in. shafting and nine feet of
		1 in. flat belting

# STEEL WORK

FOR NO. 29710

No.	Plate	Name
41161		Belt, size 5/16 in., length 55 3/4 in., with 25029
25029	7871	Belt Hook
126611	7880	Brace (table) with 1 1/4 in. No. 12 F.H.B. wood screw
27015	7878	Floor Stand or Hanger Foot, 5 in., with six wood screws 1 1/2 in. No. 16
27018		Floor Stand complete, Nos. 492E, 12620, 27015, 27022, 27026 and 27028
27022	4481	Journal Box with 27029, 27030, 41157, 41158 and two 121E
*41157		Journal Box Bottom
*41158		" " Top
27026	7878	Bracket, 6 in. high, with 421E and 1507J, for 27018
27121	7878	Journal Box Bracket, 8 in. drop, with 421E and 1507J, for 126505
27028	448 <u>1</u>	Journal Box Bracket Adjusting Slide

12 .

-

.

-

.

. - !

.

•

No.	Plate	Name
492E	7288	Journal Box Bracket Bolt with 1522E, for
496D	7200	27018
839R	7873	Journal Box Bracket Bolt with 1522E, for
00011	1010	126505
1522E	4479	Journal Box Bracket Bolt Nut
12620	7288	" " " " Washer
126504	7876	" Hanger Bracket
126957		" " " 126504 with
		839R, 12620, 51057R and 126509
51057R	7873	Journal Box Hanger Bracket Bolt with
		1522E
1522E	4479	Journal Box Hanger Bracket Bolt Nut
12620	7288	<b>* * * * * *</b> Wash-
		er
126509	7871	Journal Box Hanger Bracket Bolt Socket
		Washer
126505		Journal Box Hanger Bracket complete, Nos.
	3	27022, 27121 and 126957
27029	4483	Journal Box Oil Feeder (felt)
27030		" Reservoir
121E	4476	# Screw
421E	4478	# " Set Screw
1507J	4479	#
126508	7880	Leg
51057N	7873	" Bolt with 1522E
1522E	4479	" " Nut
12620	7288	" " Washer
126509	7871	" Socket Washer
126512	7880	Cross Member, 25 1/4 in. long
51057N	7873	" " Bolt with 1522E
1522E	4479	" " " Nut
12620	7288	W Washer
126509	7871	" " " " Socket Washer
51038E	7873	* Foot Screw
9842	4475	" " Washer
126514		Leg with Rail complete, Nos. 126512,
		126516, two 126508 and four each
		9842,12620,51038E,51057N and 126509.
126516	7880	Rail, 32 3/8 in. long
27108	4481	Shaft Collar with 432C
432C	4478	" " Set Screw
		Driving Pulley (solid) 10 in. diam., 2
		in. face, 1 3/16 in. bore
		Five feet of 1 3/16 in. shafting
		Four feet nine inches of 1 in. flat
		belting

# UNDER DRIVER PARTS

.

.

-

. .

. .

-

٠

.

-

.

No.	Plate	Name
126583	7877	Base with two 50288C
126572	7980	Belt Guard
50058D	7978	" " Screw
126584	7980	" Tightener Screw
55767	7978	" " " Hinge Stud
502880	7978	" " " " Set
		Screw
1796E	7978	Belt Tightener Screw Nut.
126585	7979	" " Washer
126573	7978	Brake (thermoid)
126791	22797	" Lever with 50058R, 51067C and two
		60823
127000	22796	Brake Lever Separating Washer
510670	7978	" " Set Screw
126575	7980	" " Spring
126169	7877	Driving Pulley (right hand) 6 3/4 in.
		diam., with 60911, 60935, 126202 and
		two 126895
60911	7877	Driving Pulley Friction Ring (leather)
60935	7978	" " " " Stop Pin
*126756	7877	" " Shaft (hollow)
126576		Driving Pulley Shaft (hollow) 126756
		with 204107, 204108 and eleven 25303
126577		Driving Pulley Shaft complete, Nos.
		126173, 126175, 126576, 126578 and
		126757
25303	7978	Driving Pulley Shaft Ball, size 1/4 in
204107	7979	" " " " Cup
204108	7979	* * * * * Cap
126173	7978	" " 01ling Leather
126757		n w n w n Clip
126175	7978	" " " Plug
		(leather)
126578	7980	Driving Pulley Shaft Oil Wick
50959C	7978	" " " Set Screw
204113	7978	* * * Thimble
126895	·22796	" " Spring
126201	7979	" " Retaining Washer
126202		Driving Pulley Spring Retaining Washer
		complete, Nos. 126201 and 126203
126203	7978	Driving Pulley Spring Retaining Washer
		Pin
126586	7877	Frame with 50959C
40063	7980	" Hinge Pin

# UNDER DRIVER PARTS

No.	Plate	Name
502880	7978	Frame Hinge Pin Set Screw
126179	7877	Friction Pulley (right hand) with 227553
1201/9	1011	and four 50512E
25362	7978	Friction Pulley Ball, size 3/16 in
204100	7979	" " " Bearing Cap
204101	7979	
204102	7979	" " Retaining Spring
227553		Friction Pulley Ball complete, Nos.
		204100 to 204102 and thirteen 25362.
126792	22797	Lever (compression) and Dress Guard with 200524C, 204117 and two 202845
2005240	7978	Lever (compression) and Dress Guard Set
		Screw
204117	7979	Lever Compression Plate
202845	7978	" " Rivet
126580	7874	" Shaft
123183	7978	" " Cotter Pin
423C	22796	" Stop Screw
60823		" " 423C with 1520R
1520R	4479	" " Nut
126587	4479	Pulley (flat) 3 in. diam
	7877	" " 4 in. diam
126588	7877	
126589		0 III. UIGH
NO		26588 is sent with this transmitter unless
		r Pulley is specified on order.
50512E	7978	Pulley Screw
11864	7879	Shaft Driving Pulley (sectional) 10 in.
		diam., 1 1/4 in. face, 1 3/16 in. bore, with two 597C
597C	4479	Shaft Driving Pulley Clamping Screw
234377	7878	Treadle with 201480C and 350231C
234377	7876	" Crank with 2014800 and 3502310
3502310		FUSICION BULGW
2014800	7873	Bet Burew
27639	4462	PI UNALL ROOM
80223	22796	Clamp with Sole
361C	22796	Screw
60626	7875	Treadle Pitman complete, Nos. 80223 and two 27639
3502310		Treadle Position Screw
2014800	7873	" Set Screw
126734	7874	" Support Bracket with two 362C
126734 126735	7880	" " Rod, 25 7/8 in.
120100	7000	kod, 25 7/6 III.
3620	4483	Treadle Support Bracket Set Screw
126736	7880	" Rod, 45 3/16 in. long
1588R	7873	" " " Nut
25446	7872	" " " Washer
126737	7880	" " " Tube, 43 1/4 in.
10101	1000	
		long

### 32 UNDER DRIVER PARTS

No.	Plate	Name
126739		Treadle and Pitman complete, Nos. 60626, 234377 and 234381
126590		Transmitter (belt tightener) complete,
100.000		Nos. 40063, 55767, 123183, 126169,
		126179, 126572, 126573, 126575, 126577,
		126580,126583,126584,126586,126588,
		126791,126792,127000,204113,two each
		1796E, 126585 and three wood screws
100040		1 3/4 in. No. 16
126740		Under Driver (belt tightener) lever pressure (right hand) one speed,flat
		pulley, complete, Nos. 11864, 126590
		and 126739
126616		Steel Work complete, Nos. 27018, 41161,
		126736,126737,126740, pulley (solid)
		10 in. diam., 2 in. face, 1 3/16 in.
		bore, two each 1588R, 25446, 27108,
		126505,126514,126611,126734,126735,
		five feet of 1 3/16 in. shafting and
		four feet nine inches of 1 in. flat
		belting

-

.

# TABLE BELT GUIDE

FOR NO. 29711, FOR NO. 7-31 MACHINE

No.	Plate	Name
58263	7876	Bracket with 4480
58264	7876	Pulley
58265	7874	" Shaft with 58266 and 58267
58266	7872	" " Oil Hole Plug
58267		" " Packing (wick)
448C	4469	" " Set Screw
58268		Table Belt Guide complete, Nos. 58264,
		58265, two 58263 and eight wood
		screws 1 1/2 in. No. 14 R.H.B

# THREAD UNWINDER

FOR TWO LARGE SPOOLS OF THREAD

FOR NO. 5201, FOR NO. 25207

No.	Plate	Name
60636	7878	Holder with 1388
27555	7285	Spool Pin
27583	7285	" Rest

# THREAD UNWINDER

33

Plate	Name
	Spool Rest 27583 with 138B and two 27555
4476	" " Set Screw
4474	Tension Disc
4473	Regulating Thumb Nut
4474	Screw Stud
	" " 8280 with 15600
4474	" Spring
4474	* Thread Eyelet
4474	" " Guard
7285	Thread Guard
7882	" Rod, 37 in. long
4476	# # " Set Screw
4478	" " Set Screw
	Thread Guard complete, Nos. 330E, 2103,
	5769,17547,42418,60608 and two 2102.
	Thread Unwinder complete, Nos. 27556,
	27693, 60609, 60636 and two wood
	screws 1 1/4 in. No. 12
	4476 4474 4473 4474 4474 4474 4474 4474

# OBSOLETE PARTS

No.	Plate	Name
<b>*1</b> 9831		Arm for 11494, 11497 and 11879
19748	4461	" Shaft for 7-31 Machine, use 58587
58587	22798	<pre># for 7-31 Machine</pre>
58334	7875	for 7-31 Machine, use 58588
58588		" for 7-31 Machine, obsolete,
		superseded by 58648, not inter-
		changeable
8708	4487	Arm Spool Pin
11241	44.87	<pre># # Washer (cloth)</pre>
11.438		Balance Wheel with two 354C, for 7-31
		Machine
58247	4480	Balance Wheel with two 354C, for 7-31
		Machine
58249	7879	Balance Wheel (two speed) with two 354C,
		for 7-33 Machine, superseded by
		58563, not interchangeable
58335	7879	Balance Wheel with two 354C, for 58336,
		obsolete, superseded by 58649, not
		interchangeable
58336		Balance Wheel 58335 with 11442, 122469,
		two 1402D and four 401J, for 7-31
		Machine, obsolete, superseded by
		58650, not interchangeable
122303		Balance Wheel Ball Ring for 122304

## OBSOLETE PARTS

1ŧ

. 1

- 3 - 5

•

-

**.** 1

- 1

Å.

.

No.	Plate	Name
122304	7874	Balance Wheel Ball Ring 122303 with
		eighteen 25362, for 7-31 Machine, ob-
		solete, superseded by 58651, not in-
		terchangeable
122306	7874	Balance Wheel Ball Washer (left) for
		7-31 Machine, obsolete, superseded
		by 58652, not interchangeable
122307	7874	Balance Wheel Ball Washer (right) obso-
		lete, superseded by 122469, not in-
		terchangeable
11442	4480	Balance Wheel Friction Washer (paper)
		for 58336, obsolete, superseded by
0.077	AADE	58657, not interchangeable
8873 15405	4475 7871	Balance Wheel Pin for 7-31 Machine
10400	7871	Bobbin Winder Friction Pulley Ring
19833		Rivet, use 26070 Cloth Plate, use 58222
58335	7879	Driving Attachment Balance Wheel with
00000	1010	two 354C, for 58336, obsolete, su-
		perseded by 58649, not interchange-
		able
58336		Driving Attachment Balance Wheel 58335
		with 11442, 122469, two 1402D and
		four 401J, for 58380, obsolete, su-
		perseded by 58650, not interchange-
		able
122303		Driving Attachment Balance Wheel Ball
		Ring for 122304
122304	7874	Driving Attachment Balance Wheel Ball
		Ring 122303 with eighteen 25362, for
		58380, obsolete, superseded by 58651,
100704	8084	not interchangeable
122306	7874	Driving Attachment Balance Wheel Ball
		Washer (left) for 58380, obsolete,
		superseded by 58652, not inter-
122307	7874	changeable Driving Attachment Balance Wheel Ball
100007	1014	Washer (right) obsolete, superseded
		by 122469, not interchangeable
11442	4480	Driving Attachment Balance Wheel Fric-
		tion Washer (paper) for 58336, ob-
		solete, superseded by 58657, not in-
		terchangeable
9D	4477	Driving Attachment Brake Block Screw for
		58286
11440	4480	Driving Attachment Friction Pulley 7 in.
		diam., 1 1/2 in. face with 448C and
		11441, for 19862 and 58380, obsolete,
		superseded by 58653, not inter-
		changeable

# OBSOLETE PARTS

No.	Plate	Name
11441	44.83	Driving Attachment Friction Pulley Cen-
		ter Bearing for 11440, obsolete, su-
		perseded by 58654, not interchange-
		able
58248	4480	Driving Attachment Lever for 58286, use 58459
58286		Driving Attachment Lever 58248 with 9D.
		134D,8984,8991,8992,19663 and two
10007		497E, for 58380, use 58460
19663	4480	Driving Attachment Lever Bracket for 58286, use 58462
27636	4481	Driving Attachment Treadle for 27642
9082	4483	<pre># # Bearing Cotter</pre>
		Pin for 27642
2878	4481	Driving Attachment Treadle Stand for 27642
27642		Driving Attachment Treadle complete for
	3	27643, Nos. 2878,9082,27636 and four
		wood screws 1 in. No. 16
9079	4483	Driving Attachment Treadle Pitman Rod
		Clamp with 354C, use 80223
354C	4479	Driving Attachment Treadle Pitman Rod
27638	4462	Clamp Screw for 9079 Driving Attachment Treadle Pitman Rod
	1100	(lower) Spring, use 150208
27643		Driving Attachment Treadle and Pitman
		complete for 19862, Nos. 27640 and
58380		27642, use 126210
20000		Driving Attachment complete for 7-31 Ma-
		chine, Nos. 1520E,6055,9091,11440, 14785,58286,58336,122304,122306 and
		126210, obsolete, superseded by
		58655, not interchangeable
304C	4478	Feed Bar Screw Center
9093	4462	Lifting Rock Shaft for 19836
19836		Feed Lifting Rock Shaft complete, Nos.
		9093 and 19837, use 58288
254D	4477	Feed Regulator Thumb Screw.
19838	4461	" Rock Shaft
19839		Feed Rock Shaft complete, Nos. 11379 and 19838, use 58244
11379	4487	Feed Rock Shaft Crank with 453C, for
		19839
2117	4475	Feed Rock Shaft Crank Pin
4530	4466	" " Set Screw for 11379
497R	4479	Journal Box Hanger Bracket Bolt with 1522E, use 51057R
11475	4482	Lifting Presser Bar.
11476	850	" " Bell Crank, obsolete,
		superseded by 58617, not interchange-
		able

34

### OBSOLETE PARTS

No.	Plate	Name
166D	4476	Lifting Presser Bar Bell Crank Hinge Cap
1851	4465	Screw Lifting Presser Bar Bell Crank Lifting
1031	4400	Roller with 610D
610D	4465	Lifting Presser Bar Bell Crank Lifting Roller Screw for 1851
11478	850	Lifting Presser Bar Bracket with two
8765	4487	145E, use 58643 Lifting Presser Bar Lifting Hinge Stud Washer, use 43267
11480	850	Lifting Presser Bar Rock Shaft Adjusting Arm with 453C, use 58578
190D	4468	Lifting Presser Bar Rock Shaft Adjusting Arm Set Screw
11494	850	Lifting Presser Bar Spring Bracket with 12232
138E	4476	Lifting Presser Bar Spring Bracket Screw
12232	4487	" " " Guide Pin for
-		11494
609D	4478	Lifting Presser Bar Spring Regulating Thumb Screw
19840	4487	Lifting Presser Foot with 211F, for 19634
19841	4487	Lifting Presser Foot with 211F, for 19835
2049	4475	Lifting Presser Foot Pin
211F	4487	" " Set Screw for 19840
		and 19841
11497		011 Cup for 11921
11919	4468	# # Thread Eyelet for 11921
11921	4481	011 Cup complete, Nos. 2205, 8482, 9084, 11497,11917,11918,two 8953 and three 207F
19768	4461	Oscillating Rock Shaft, obsolete, super- seded by 58550, not interchangeable.
19790		Oscillating Rock Shaft complete, Nos. 654C,9115,11165,19768 and two 1503J, obsolete, superseded by 58558, not interchangeable
9115	4461	Oscillating Rock Shaft Hinge Pin, obso- lete, superseded by 58552, not in- terchangeable
654C	4478	Oscillating Rock Shaft Hinge Pin Screw Bearing for 19790
43273	7871	Shuttle Bobbin Center Pin for 43284
8776	3564	Cylinder for 43246
43246		" 8776 with 1323F and 8780,
		for 19844 and 19976
43284	7870	Shuttle Cylinder with 43273, for 43288, use 58207

### OBSOLETE PARTS

11

.

1 1

. \*

.

		N- m-
No.	Plate	Name
43288		Shuttle Cylinder 43284 with 1323F and 58209, use 58271
43235	4471	Shuttle Cylinder Latch, use 58644
8778	3564	# # Spring for 19989
19869	4471	# # # for 58272,
		use 58666
330D	3564	Shuttle Cylinder Latch Spring Screw for
		19989
19843	3564	Shuttle Frame for 19989
19989		" 19843 with 330D and 8778, for
10000		19844
19975	4488	Shuttle Frame for 58206
58206	1100	" 19975 with 19869, 43235 and
00400		43236, for 19976
58208	4470	Shuttle Frame for 58272, obsolete, su-
00200	4470	perseded by 58667, not interchange-
		able
58272	1 C	Shuttle Frame 58208 with 19869,43235 and
21200	- <u></u>	43236, obsolete, use 58666
8780	3564	Shuttle Tension Spring for 43246
19844	3563	Shuttle (cylinder) 4 in. diam. complete,
19944	3503	Nos. 8777, 16901, 19989 and 43246,
10000		use 19976 Shuttle (cylinder) 4 in. diam. complete,
19976		
		Nos. 8777, 16901, 43246 and 58206,
50030	44.003	use 58210 Shuttle (cylinder) 4 in. diam. complete,
58210	4471	Nos. 8777, 16901, 58271 and 58272,
50307	0000	use 58323 Shuttle (cylinder) 4 in. diam. complete,
58323	7870	Nos. 8777, 16901, 43288 and 58272,
		use 58669
11879		Spool Holder Bracket for 11880
		Spool Holder Bracket complete, Nos.11879
11880		and 11881
0.000	4483	Tension Friction Washer
8879	4485 4482	Thread Take-up Lever with 1948 and 1995.
19852 58 <b>3</b> 07	4400	" " " for 58308
58308	4472	* * 58307 with 1948 and
56508	4476	1995, use 58332
567D	4477	Thread Take-up Lever Hinge Screw
	4475	" " Thread Guiding Roller
1948	4475	
00.00	6001	and Screw Stud for 19852 and 58308
2960	7881	Treadle Screw Center, use 297C
46661		
	-	25034, use 46629
126574	7877	Under Driver Brake Lever with 51067C,
		obsolete, superseded by 126791, not
		interchangeable
27414	7978	Under Driver Driving Pulley Spring, for
		126169, obsolete, superseded by
		126895, not interchangeable

36

### OBSOLETE PARTS

38

No.	Plate	Name
227970	7877	Under Driving Lever (compression) and
		Dress Guard with 204117 and two each
		200524C and 202845, for 126590, ob-
		solete, superseded by 126792, not
		interchangeable
9079	4483	Under Driver Treadle Pitman Rod Clamp
		with 354C, for 60626, use 80223
3540	4479	Under Driver Treadle Pitman Rod Clamp
		Screw for 9079, use 3610
19859	4482	Vibrating Presser Bar for 19703
11510	850	" " Hinge Bracket with
		145E, obsolete, superseded by 58620,
		not interchangeable
19703	4487	Vibrating Presser Foot for 19835, obso-
		lete, superseded by 58262, not in-
		terchangeable

.

. . .

.

-

.

. .

SINGER Needles should be used in SINGER Machines. These Needles and their Containers are marked with the Company's Trade Mark "SIMANCO.\*\*" 1

Needles in Containers marked "FOR SINGER MACHINES" are NOT **SINGER** made needles. 2

# NUMERICAL LIST OF PARTS

No.	Plate	Name			
9D	4477	Driving Attachment Brake Block Screw for 58286, obsolete			
100	7872	Belt Shifter Chain Pulley Screw for 19994			
16D	4477	Lifting Presser Bar Lifter Hinge Screw			
65D	4477	Arm Side Cover Hinge Screw			
116D	4476	Shuttle Race Frame Clamping Screw			
121E	4476	Journal Box Screw for 27022			
122E	4473	Tension Screw Stud Clamping Screw for 11501			
123E	4476	Lifting Presser Bar Rock Shaft Bracket Screw			
129E	7881	Treadle Screw for 25096			
134D	, 4465	Driving Attachment Lever Screw for 58286 and 58460			
134D	4465	Feed Lifting Rock Shaft Wearing Block			
		Screw for 9225			
134D	4465	011 Cup Screw			
134D	4465	Shuttle Race Screw			
138E	4476	Lifting Presser Bar Spring Bracket Screw, obsolete			
138B	4476	Thread Unwinder Spool Rest Set Screw for 27556			
138B	4476	Thread Unwinder Thread Guard Rod Set Screw for 27557 and 60636			
141E	4476	Lifting Presser Bar Rock Shaft Eccentric Strap Adjusting Screw for 11486			
145E	4473	Lifting Presser Bar Bracket Clamping Screw for 11478 and 58643			
145F	4473	Tension Bracket and Vibrating Presser Bar Cap Screw (right)			
145E	4473	Vibrating Presser Bar Hinge Bracket Ad- justing Screw for 11510 and 58620			
150D	7881	Band Wheel Stud Screw for 25206			
159F	4473	Tension Bracket and Vibrating Presser			
TUSL	4470	Bar Cap Screw (left)			
164E	4469	Oscillating Shaft Crank Slide Block Cap Screw for 19773			
164D	4469	Treadle Strap Screw for 25080			
164D	4469	Vibrating Presser Bar Hinge Cap Screw			
166D	4476	Feed Dog Screw			
166D	4476	Lifting Presser Bar Bell Crank Hinge Cap Screw, obsolete			
166D	4476	Lifting Presser Bar Lifting Link Cap Screw			
176E	4476	Bobbin Winder Tripping Arm Clamping Screw for 41899			

1	No.	Plate	Name	· ·	No.	Plate	
-	190D	4468	Lifting Presser Bar Rock Shaft Adjusting		381D	4476	Throat Plat
	1000		Arm Set Screw, obsolete		389F	4476	Cloth Plate
	1903	4468	Thread Eyelet (side of arm) Screw		389F	4476	Throat Plat
	1900	4468	" Take-up Spring Regulator Plate Ad-				19855.
	10.00	1100	justing Screw for 11501		401J	4476	Balance Whe
	1903	4468	Vibrating Presser Bar Spring Adjusting				58336
	2000		Staple Screw		401J	4476	Driving At
	207F	4468	011 Cup Cover Latch Spring Screw for				tion W
			11921 and 58254				58650.
	207F	4468	Oil or Wax Stripper Washer Screw for		401E	4476	Driving At
	2011	1100	11921 and 58254				er Scr
	211F	4487	Lifting Presser Foot Set Screw for 19840		421E	4478	Journal Bo
	CT IL	<b>TT</b> 07	and 19841, obsolete				and 27
	223D	4475	Vibrating Presser Bar Spring Screw		423C	22796	Under Driv
		4476	Throat Plate Needle Plate Screw for		432C	4478	Shaft Coll
	231F	44.10	19858		434C	4478	Belt Shift
	0770	4 4 575	Vibrating Presser Bar Cushion Screw		434C	4478	Thread Tak
	233D	4475	Feed Regulator Thumb Screw, obsolete		4370	4478	Arm Shaft
	254D	4477			4450	4478	Feed Cam S
	258E	4477	Lifting Presser Bar Screw Bushing		445F	4478	Needle Bar
	258E	4477	Needle Bar Screw Bushing				11383.
	294C	<b>44</b> 78	Feed Lifting Rock Shaft Screw Center		445C	4478	Oscillatin
	0040	4400	(right)				19770.
	294C	4478	Feed Rock Shaft Screw Center (right)		445C	4478	Shuttle Dr
	296C	7881	Treadle Screw Center for 46661, obso-		448C	4469	Belt Shift
	<b>.</b>		lete, use 2970		1100	1100	Screw
	2970	22796	Treadle Screw Center for 46629		<b>44</b> 80	4469	Belt Shift
	304C	4478	Feed Bar Screw Center, obsolete		1100		Screw
	330D	3564	Shuttle Cylinder Latch Spring Screw for		<b>44</b> 80	4469	Bobbin Win
			19989, obsolete			1100	for 43
	330E	4478	Thread Unwinder Thread Guard Set Screw		448C	4469	Driving A
			for 60609	- •	4400	1100	Screw
	346E	4465	Feed Rock Shaft Crank Clamping Screw for		448C	4469	Oscillati
			58235			1100	9152.
	354C	4479	Balance Wheel Set Screw for 11438,19991,		448C	4469	Table Bel
			58247, 58249, 58335, 58411 and 58649	2 -	440	4405	for 5
	<b>354</b> C	4479	Driving Attachment Balance Wheel Set		448C	4469	Treadle S
			Screw for 58247, 58335 and 58649		440	4403	25093
	354C	4479	Driving Attachment Treadle Pitman Rod		44.00	4469	Treadle S
			Clamp Screw for 9079, obsolete		448C 449C	4409	Bobbin Wi
	354C	4479	Under Driver Treadle Pitman Rod Clamp		44.90		for 4
			Screw for 9079, obsolete, use 361C		4 5 20	1166	Feed Rock
	<b>3</b> 550	7881	Band Wheel Shaft Crank Set Screw for		453C	4466	11379
			25091		4000	4400	
	3550	788 <b>1</b>	Treadle Shaft Crank Set Screw for 25091.		4530	4466	Lifting F
	361C	22796	Driving Attachment Treadle Pitman Rod				Arm S
			Clamp Screw for 80223		4530	4466	Lifting F
	3620	4483	Treadle Shaft Crank Support Bracket Set				Screw
			Screw for 126734		454C	4478	Bobbin Wi
	3620	4483	Driving Attachment Treadle Stop Collar				60219
			Set Screw for 2762, obsolete	• •	489E	7288	Journal H
							27043

# NUMERICAL LIST OF PARTS

	Plate	Name
D	4476	Throat Plate Screw
F	4476	Cloth Plate Screw
F	4476	Throat Plate Needle Hole Strip Screw for
	4478	19855 Balance Wheel Friction Washer Screw for
J	4476	58336 and 58650
J	4476	Driving Attachment Balance Wheel Fric-
		tion Washer Screw for 58336 and 58650
E	4476	Driving Attachment Friction Pulley Wash- er Screw for 58289, obsolete
	44000	Journal Box Set Screw for 27025, 27026
LE	4478	and 27121
3C	22796	Under Driver Lever Stop Screw for 60823.
æ	4478	Shaft Collar Set Screw for 27108
4C	4478	Belt Shifter Fork Set Screw for 11941
1C	4476	Thread Take-up Cam Set Screw for 11505
70	4478	Arm Shaft Bushing Set Screw
5C	4478	Feed Cam Set Screw for 11367
5 <b>F</b>	4478	Needle Bar Connecting Stud Set Screw for 11363
5 <b>C</b>	4478	Oscillating Shaft Crank Set Screw for 19770
50	4470	Shuttle Driver Set Screw for 19845
5C	4478	Belt Shifter Pulley (loose) Collar Set
80	4469	Screw for 11459
8C	4469	Belt Shifter Slide Rod Spring Collar Set
a	4403	Screw for 11453
æ	4469	Bobbin Winder Friction Pulley Set Screw
		for 43270
80	4469	Driving Attachment Friction Pulley Set Screw for 11440 and 58653
80	4469	Oscillating Shaft Collar Set Screw for 9152
-80	4469	Table Belt Guide Pulley Shaft Set Screw
		for 58263
180	4469	Treadle Shaft Bushing Set Screw for
		25093
180	4469	Treadle Shaft Collar Set Screw for 25099
49C	4478	Bobbin Winder Frame Hinge Pin Set Screw for 41894
5 <b>3C</b>	4466	Feed Rock Shaft Crank Set Screw for 11379, obsolete
5 <b>3C</b>	4466	Lifting Presser Bar Rock Shaft Adjusting Arm Set Screw for 11480 and 58578
5 <b>3C</b>	4466	Lifting Presser Bar Rock Shaft Crank Set
		Screw for 11484
54C	4478	Bobbin Winder Spindle Set Screw for 60215
89E	7288	Journal Box Bracket Bolt with 1522E, for 27043, obsolete

40

i A

		Charle Eist OF PARTS
No.	Plate	Name
492E	7288	Journal Box Bracket Bolt with 1522E, for
492E	7288	27018 Rail Bolt with 1522E, for 27095, obso-
492E	7288	lete Safety Guard Bracket Bolt with 1522E, for
497E	4479	41300, obsolete Driving Attachment Lever Bracket Bolt
497R	4479	with 1522E, for 58286 and 58460 Journal Box Hanger Bracket Bolt with
499E	7288	1522E, obsolete, use 51057R Brace Bolt with 1522E, for 27006, obso- lete
507E	4476	Bed Bracket Bolt with 1515E (Accesso- ries)
534E	7881	Brace Bolt with 1510E, for 25206 and 25207
559E	7870	Band Wheel Stud for 25206
5650	4476	Feed Connecting Link Hinge Screw
5650	4476	Forked Connection Hinge Screw
5660	4468	Needle Bar Connecting Link Hinge Screw.
5670	4477	Thread Take-up Lever Hinge Screw, obso- lete
568E	4477	Feed Regulator Hinge Screw
575E	4476	Crank Connecting Rod Cap Screw for 19758
597C	4479	Driving Attachment Shaft Driving Pulley
		Clamping Screw for 9091 and 11864
5970	4479	Pulley Clamping Screw for 27061
597C	4479	Under Driver Shaft Driving Pulley Clamp-
		ing Screw for 11864
606E	4474	Thread Retaining Screw Stud for 58597
607C	4473	Tension Screw Stud for 58598
608C	4466	Lifting Presser Bar Rock Shaft Eccentric
		Strap Hinge Screw
609D	4478	Lifting Presser Bar Spring Regulating Thumb Screw, obsolete
6100	4465	Lifting Presser Bar Bell Crank Lifting
610D	4465	Roller Screw for 1851, obsolete Lifting Presser Bar Bell Crank Slide Block Screw for 58621
654C	4478	Oscillating Rock Shaft Hinge Pin Screw Bearing for 19790, obsolete
660D	4477	Shuttle Race Back Spring Screw for 19849
680F	4468	Needle Clamp Thumb Screw for 19702
692D	4479	Feed Lifting Pock Shott Group Ga
		Feed Lifting Rock Shaft Crank Clamping
8280	4474	Screw for 19837 Thread Unwinder Tension Screw Stud for 42418
839R	7873	42418 Journal Box Bracket Bolt with 1522E, for
851E	4473	126957
	<del>11</del> /0	Spool Holder Tension Spool Pin with fixed cone, for 11881

# NUMERICAL LIST OF PARTS

٠

.

.

. ! \*

. ! •

h

. .

. .

-

ţ

٠.

No.

872E 885D 894E

898D 909C 949E 1015C 1015C 1036C 1114E

1151C 1156C

1177D 1177D 1259C

1323F 1402D 1402D

1503E 1503E 1503E

1503E 1503E 1503J

1503J 1507J 1507R 1508E 1510E 1513J

1513J 1513J 1513J

Plate	Name
4479	Arm Screw
4477	Guide Thumb Screw
4476	Bobbin Winder Base Screw for 60219,
	60276, 60278 and 60279
4476	Vibrating Presser Foot Screw
22796	Balance Wheel Set Screw for 58563
22796	Arm Shaft Screw
4478	Feed Lifting Rock Shaft Screw Center
	(left)
4478	Feed Rock Shaft Screw Center (left)
22796	Driving Attachment Brake Block Stud Set Screw for 58459
7873	Leg Foot Screw for 27042, obsolete
4476	Crank Connecting Rod Hinge Screw
4469	Oscillating Shaft Crank Slide Block Cap
	Screw Stud for 19773
4476	Lifting Presser Bar Spring Bracket Screw
4476	Spool Holder Bracket Screw
4478	Lifting Presser Foot Set Screw for 58260
	and 58261
3564	Shuttle Tension Regulating Screw for
	43246, 43288 and 58271
7871	Balance Wheel Ball Washer (right) Screw
	for 58336 and 58650
7871	Driving Attachment Balance Wheel Ball
	Washer (right) Screw for 58336 and 58650
4478	Band Wheel Stud Nut for 25206
4478	Feed Lifting Rock Shaft Screw Center
	(left) Nut
4478	Feed Lifting Rock Shaft Screw Center
	(right) Nut
4478	Feed Rock Shaft Screw Center (left) Nut.
4478	" " " " (right) Nut
4478	Oscillating Rock Shaft Hinge Pin Nut for
	19790 and 58595
4478	Oscillating Rock Shaft Hinge Pin Screw
	Bearing Nut for 19790 and 58558
4479	Journal Box Set Screw Nut for 27025,
	27026 and 27121
4479	Treadle Screw Center Nut for 46629 and
4469	Oscillating Shaft Crank Slide Block Cap Screw Stud Nut for 19789
R003	Brace Bolt Nut for 534E
788 <b>1</b> 4479	Feed Bar Screw Center Nut.
44.79 44.79	Connecting Link Hinge Screw Nut
4479 4479	" Forked Connection Hinge Screw Nut
4479 4479	Needle Bar Connecting Link Hinge Screw
**,3	Nut

· •

-

.

· E .

.

...

• • •

- [

T T

		N
No.	Plate	Name
1515E	4479	Bed Bracket Bolt Nut for 507E
1518E	4465	Lifting Presser Bar Bell Crank Slide
		Block Screw Nut
1518D	4465	Lifting Presser Bar Rock Shaft Eccentric
		Strap Hinge Screw Nut Thread Take-up Lever Roller and Screw
1518E	4465	
		Stud Nut for 1995 Driving Attachment Lever Spring Hook Nut
1520E	4479	for 19862, 58380 and 58655
	4450	Under Driver Lever Stop Screw Nut for
1520R	4479	60823
3 5005	4479	Brace Bolt Nut for 499E, obsolete
1522E	4479 4479	Driving Attachment Lever Bracket Bolt
1522E	4473	Nut for 497E
1522E	4479	Journal Box Bracket Bolt Nut for 489E,
TOPPP	<del>11</del> 15	492E and 839R
1522E	4479	Journal Box Hanger Bracket Bolt Nut for
TODAL	11/0	497R and 51057R
1522E	4479	Leg Bolt Nut for 51057N
1522E	4479	" Cross Member Bolt Nut for 51057N
1522E	4479	Rail Bolt Nut for 492E, obsolete
1522E	4479	Safety Guard Bracket Bolt Nut for 492E,
200002		obsolete
15280	4479	Lifting Presser Bar Rock Shaft Eccentric
		Strap Adjusting Screw Nut for 11486.
154 <b>1</b> E	4473	Spool Holder Tension Spool Pin Nut for
		11881
1547D	4479	Vibrating Presser Foot Screw Nut
15600	4473	Tension Regulating Thumb Nut for 58598
15600	4473	Thread Retaining Regulating Thumb Nut
		for 58597
15600	4473	Thread Unwinder Tension Regulating Thumb
		Nut for 42418
1588C	7873	Leg Stay Rod Nut for 25328
1588R	7873	Under Driver Treadle Support Rod Nut
		126618
1600E	7873	Table Clamp Bolt Nut for 51092P
1646E	4479	Crank Connecting Rod Hinge Screw Nut
1796E	7978	Under Driver Belt Tightener Screw Nut
		for 126590
1850	4466	Lifting Presser Bar Rock Shaft Crank
		Roller and Stud for 11484 Lifting Presser Bar Bell Crank Lifting
1851	4465	Roller with 610D, obsolete
		Feed Lifting Rock Shaft Crank Roller and
1861	4475	Stud for 19837
	4405	Thread Take-up Lever Thread Guiding
1948	4475	Roller and Screw Stud for 19852 and
		58308, obsolete
1005		Thread Take-up Lever Roller and Screw
1995	4475	Stud with 1518E, for 19852,58308 and
		58332

No.	Plate	Name
2002	4475	Lifting Presser Bar Rock Shaft Bracket
		Dowel Pin (lower)
2022	<b>446</b> 5	Feed Lifting Rock Shaft Wearing Block Position Pin for 9225
2049	4475	Lifting Presser Foot Pin, obsolete
2049	4475	Shuttle Race Back Position Pin for 19849
2102	4474	Thread Retaining Disc for 11503
2102	4474	* Unwinder Tension Disc for 60609
2103	4474	Retaining Spring for 11503
2103	4474	* Unwinder Tension Spring for 60609
2117	4475	Belt Shifter Slide Rod Pin for 19994
2117	4475	Feed Rock Shaft Crank Pin, obsolete
2117	4475	Lifting Presser Bar Rock Shaft Adjusting Arm Pin
2117	<b>447</b> 5	Lifting Presser Bar Rock Shaft Crank Pin
2205	4468	011 Cup Cover Latch Spring for 11921 and 58254
2269	4483	Bobbin Winder Stop Latch Pin for 60217
2718	4465	Lifting Presser Bar Bell Crank Slide Block Screw Nut Washer
2718	4465	Driving Attachment Treadle Extension Screw Washer for 126037
2762	44.83	Driving Attachment Treadle Stop Collar with 362C, for 27640, obsolete
2878	4481	Driving Attachment Treadle Stand for 27642, obsolete
3012	7871	Belt Shifter Guide Rod Pin for 19994
4389	4475	Lifting Presser Bar Rock Shaft Bracket
		Dowel Pin (upper)
4389	4475	Lifting Presser Bar Spring Guide Pin
4784	4487	Bobbin Winder Frame Oil Pad (felt) for 60217
4879	7871	Belt Shifter Chain Connecting Link for 4885
4881	7876	Belt Shifter Treadle for 4885
4882	7871	" " Shaft for 4885
4883	7872	# # Spring for 4885
4884	7876	" " Stand for 4885
4885	7876	Belt Shifter Treadle complete for 19994,
		Nos. 4879, 4881 to 4884 and two wood screws 1 in. No. 16
5769	4474	Thread Unwinder Tension Thread Eyelet for 60609
5983	4473	Tension Friction Washer (felt) for 12042
6055	4483	Driving Attachment Lever Spring Hook Nut
		Washer for 19862, 58380 and 58655
6055	4483	Driving Attachment Treadle Pitman Rod (lower) Spring Washer for 27640, ob-
6439		solete Belt Shifter Chain, 36 in. to 45 in., with 56864 and 56865, for 19994

44

		No
No.	Plate	Name
8018	4473	Spool Holder Tension Spool Pin Cone for 11881
8019	4473	Spool Holder Tension Spool Pin Spring
0013	11/0	for 11881
8482	4468	Oil or Wax Stripper Washer (steel) for
0.00		58253, for 11921 and 58254
8702	4475	Arm Dowel Pin
8708	4487	* Spool Pin, obsolete
8760	4465	Lifting Presser Bar Lifter Friction
		Washer
8761	<b>44</b> 65	Lifting Presser Bar Lifter Stop Pin for
		11909
8763	4465	Lifting Presser Bar Lifting Link Hinge
		Stud for 11909
8765	4487	Lifting Presser Bar Lifting Hinge Stud
		Washer, obsolete, use 43267
8776	3564	Shuttle Cylinder for 43246, obsolete
8777	3564	# Hinge Pin for 19844, 19976, 58210, 58323 and 58669
0000	2564	Shuttle Cylinder Latch Spring for 19989,
8778	3564	obsolete
8780	3564	Shuttle Tension Spring for 43246, obso-
0700	0.004	lete
8791	4474	Tension Spring for 12042
8804	7874	Belt Shifter Frame Handle for 11941
8873	4475	Balance Wheel Pin for 7-31 Machine, obso-
		lete
8873	<b>447</b> 5	Band Wheel Pin for 25207
8873	4475	" " Shaft Crank Pin for 25207
8873	4475	Driving Attachment Balance Wheel Pin for
		19862, obsolete
8873	<b>447</b> 5	Oscillating Shaft Crank Pin
8873	4475	Shuttle Driver Pin
8873	4475	Thread Take-up Cam Pin
8873	4475	Treadle Shaft Crank Pin for 25207
8879	4483	Tension Friction Washer, obsolete
8905	4473	Regulating Thumb Nut Washer for 12042
0005	A A 1777	Thread Retaining Regulating Thumb Nut
8905	4473	Washer for 11503
8908	4484	Wrench for 1520 (Accessories)
8909	4484	" 692, 1513, 1524 and 50323
0303	1701	(Accessories)
8910	4484	Wrench for 1508 (Accessories)
8911	4484	<pre># # 1503 (Accessories)</pre>
8953	4468	Oil or Wax Stripper (felt) for 11921 and
		58254
8973	4465	Lifting Presser Bar Lifting Link Hinge
		Stud Pin
8984	4482	Driving Attachment Brake Block (wood)
		for 58286 and 58460

### NUMERICAL LIST OF PARTS

.

-

а.

-

.

-

No.	Plate	Name
8991	4482	Driving Attachment Lever Screw Washer
	11000	for 58286 and 58460,
8992	4482	Driving Attachment Lever Spring for 58286 and 58460
9079	4483	Driving Attachment Treadle Pitman Rod Clamp with 354C, obsolete, use 80223
9079	4483	Under Driver Treadle Pitman Rod Clamp with 354C, obsolete, use 80223
9082	4483	Driving Attachment Treadle Bearing Cot- ter Pin for 27642, obsolete
9084	4468	011 Cup Cover Hinge Pin for 11921 and 58254
9091	4480	Driving Attachment Shaft Driving Pulley (sectional) 10 in. diam., 1 1/2 in. face, 1 3/16 in. bore, with two 597C,
9093	4462	for 58380 and 58655 Feed Lifting Rock Shaft for 19836, obso-
9115	44.67	lete
<b>ATT</b> 9	4461	Oscillating Rock Shaft Hinge Pin for 19790, obsolete, superseded by 58552,
9121	4472	not interchangeable Shuttle Race Slide (right) for 19858
9122	4472	" " (left) for 19858
9137	7872	Belt Shifter Chain Pulley for 19994
9152	4469	Oscillating Shaft Collar with two 448C.
9219	7872	Thread Take-up Lever Thread Eyelet Bush- ing for 58332
9225	4461	Feed Lifting Rock Shaft with 134D, 2022 and 19967, for 58288
9281	7872	Leg Foot Screw Washer for 27042,obsolete
9296	7881	Pitman Stud for 25004
9525	4474	Thread Take-up Spring Staple Washer for 11501
9842	4475	Bobbin Winder Bracket Screw Washer for 60219, 60276, 60278 and 60279
9842	4475	Leg Foot Screw Washer for 126514
11044	4474	Tension Wheel for 12042
11107	4486	Bobbin Winder Stop Latch Hinge Pin for 60217
11165	4469	Oscillating Rock Shaft Oil Pad for 19790 and 58558
11241	4487	Arm Spool Pin Washer (cloth) obsolete
11354	4463	" Shaft Bushing
11360	4482	Bed Bracket (right) with wood screw 1 in.
		No. 16, for machine on top of table (Accessories)
11361	4482	Bed Bracket (left) with wood screw 1 in. No. 16, for machine on top of table (Accessories)
11365	4464	Feed Bar

46

48

ΞÌ

NUMERICAL	LIST	OF	PARTS

ł

ŀ

No.	Plate	Name	•	
11367	4463	Feed Cam with two 445C		
11368	4465	Connecting Link		
11375	4464	Regulator	· ·	
11379	4487	Rock Shaft Crank with 453C, for		
		19839, obsolete		
11383	4468	Needle Bar Connecting Stud with two 445F		
11385	4468	Clamp Gib for 19702	,	
11423	44:73	Tension Friction Washer (steel) for 12042	ł	
11424	4474	Thread Eyelet for 11502	1	
11438		Balance Wheel with two 354C, for 7-31		
		Machine, obsolete		
11440	4480	Driving Attachment Friction Pulley, 7		
		in. diam., 1 1/2 in. face, with 4480		
		and 11441, for 19862 and 58380, ob-	_	l
		solete, superseded by 58653, not in-		· ·
		terchangeable		}
11441	4483	Driving Attachment Friction Pulley Cen-		
		ter Bearing for 11440, obsolete, su-	•	· ·
		perseded by 58654, not interchange- able		
11440	4480	Balance Wheel Friction Washer (paper)		1
11442	4400	for 58336, obsolete, superseded by		1
		58657. not interchangeable		ł
11442	4480	Driving Attachment Balance Wheel Fric-		l .
		tion Washer (paper) for 58336, obso-		1
		lete, superseded by 58657, not in-		1
		terchangeable		1
11442	4480	Driving Attachment Friction Pulley Wash-		
		er (paper) for 58289, obsolete		
11446	7871	Belt Shifter Chain Eyelet for 19994		
11451	7874	<ul> <li>" Slide Rod for 19994</li> <li>" " Spring Collar with</li> </ul>		
11453	7872	two 448C, for 19994		1
12454	7874	Belt Shifter Slide Rod Spring for 19994.	-	
11454 11459	7872	" " Pulley (loose) Collar with		
11409	1012	two 449C, for 19994		
11475	4482	Lifting Presser Bar, obsolete		
11476	850	" " Bell Crank, obsolete,		
		superseded by 58617, not inter-		
		changeable		l l
11478	850	Lifting Presser Bar Bracket with two		1
		145D, obsolete, use 58643		
11479	4466	Lifting Presser Bar Rock Shaft		1
11480	850	" " " " Adjusting Arm with 453C, obsolete, use 58578		*
	4407	Lifting Presser Bar Rock Shaft Bracket.		<b>%</b> р.
11481	4463 4466	" " " " " Crank with		ф.
11484	7400	453C and 1850		喋
11486	850	Lifting Presser Bar Rock Shaft Eccentric	-	1.
TT#00	000	Strap with two each 141E and 1528C		1
		•		1

No.	Plate	Name
11487	<b>44</b> 66	Lifting Presser Bar Rock Shaft Eccentric
		Strap Hinge Screw Slide
11488	4466	Lifting Presser Bar Rock Shaft Eccentric
		Strap Hinge Screw Slide Washer Lifting Presser Bar Sleeve (lower)
11489	4466	" " " " (upper) for
11490	<b>44</b> 66	11491
11491		Lifting Presser Bar Sleeve (upper) 11490
11491		with 11492
11492	4466	Lifting Presser Bar Sleeve (upper) Cap
11496	1100	for 11491
11493	4461	Lifting Presser Bar Spring (flat)
11494	850	" " " Bracket with
		12232, obsolete
11495	4468	Thread Eyelet (side of arm)
11497		Oil Cup for 11921, obsolete
11501		Tension Bracket and Vibrating Presser
		Bar Cap complete, Nos. 122E, 9525,
	,	11502, 11506, 11936, 11937, 12042
		and two 190J
11502	4473	Tension Bracket and Vibrating Presser
		Bar Cap with 11424, for 11501
11503		Thread Retainer complete, Nos.2103,8905,
		58597 and two 2102 Thread Take-up Cam with two 434C
11505	4461	" " Spring for 11501
11506	4474 850	Vibrating Presser Bar
11508 11509	4475	" " Cushion (rawhide).
11509 11510	850	" " Hinge Bracket with
11010	000	145E, obsolete, superseded by 58620,
		not interchangeable
11512	4475	Vibrating Presser Bar Spring
11538	4464	Needle Bar
11539	4468	Connecting Link
11743	7881	Pitman Washer for 25206 and 25207
11831	4484	Screw Driver, large (Accessories)
11838	4475	Shuttle Race Frame Position Pin for
		19850
11864	7879	Driving Attachment Shaft Driving Pulley
		(sectional) 10 in. diam., 1 1/4 in.
		face, 1 3/16 in. bore, with two 597C, for 19862, obsolete
	-	Under Driver Shaft Driving Pulley (sec-
11864	7879	tional) 10 in. diam., 1 1/4 in. face,
		1 3/16 in. bore, with two 5970, for
		1 3718 TH. Bore, with two 3370, 101 126740
11879		Spool Holder Bracket for 11880, obsolete
11879		Spool Holder Bracket complete, Nos.11879
11000		and 11881, obsolete
11881		Spool Holder Tension Spool Pin complete
*T007		for 11880 and 58256, Nos.851E,1541E,
		8018 and 8019

No.	Plate	Name
11907	4463	Lifting Presser Bar Lifting Link
11909	4464	" " " Lifter with 8761 and
		8763
11913	4462	Arm Side Cover
11917		011 Cup Cover for 11921 and 58254
<b>1191</b> 8	4468	" or Wax Stripper Washer (steel) for
		11917, 11921 and 58254
11919	4468	Oil Cup Thread Eyelet for 11921,obsolete
11921	4481	011 Cup complete, Nos. 2205, 8482, 9084,
		11497,11917,11918,two 8953 and three 207F, obsolete
11936	4474	Thread Take-up Spring Regulator Plate
11300	*** /*	for 11501
11937	4474	Thread Take-up Spring Staple for 11501
11939	4475	Vibrating Presser Bar Spring Adjusting
		Staple
11940	7878	Belt Shifter Fork for 19994
11941	7876	" " Frame with 8804 and two 434C.
		for 19994
11950	4474	Thread Eyelet for 11503
12042		Tension (wheel) complete for 11501, Nos.
		8791,8905,11044,11423,58598 and two
		5983
12232	4487	Lifting Presser Bar Spring Guide Pin for
		11494, obsolete
12620	7288	Brace Bolt Nut Washer for 27006, obsolete
12620	7288	Washer for 27006, obsolete
12620	7288	Journal Box Bracket Bolt Nut Washer for
		27018 and 27043
12620	7288	Journal Box Bracket Bolt Washer for
10000	1000	27043, obsolete
12620	7288	Journal Box Hanger Bracket Bolt Nut
12620	7288	Washer for 126957 Leg Cross Member Bolt Nut Washer for
TUOLO	1200	126514
12620	7288	Leg Bolt Nut Washer for 126514
12620	7288	Rail Bolt Nut Washer for 27095, obsolete
12620	7288	" " Washer for 27095, obsolete
12620	7288	Safety Guard Bracket Bolt Nut Washer for
		41300, obsolete
12620	7288	Safety Guard Bracket Bolt Washer for
		41300, obsolete
14785	4482	Driving Attachment Lever Spring Hook
		(for machine on top of table) for
		19862, 58380 and 58655
<b>*154</b> 04		Trade Mark for 58257
15405	7871	Bobbin Winder Friction Pulley Ring Rivet,
		obsolete, use 26070
15405	7871	Trade Mark Rivet for 58257
16901	3563	Shuttle Bobbin for 19844, 19976, 58210,
		58323 and 58669

# NUMERICAL LIST OF PARTS

-

۰.

۰,

No.	Plate	Name
17547	4474	Thread Unwinder Tension Thread Guard for
		60609 Driving Attachment Lever Bracket for
19663	4480	58286, obsolete, use 58462
19702	4468	Needle Clamp with 680F and 11385
19703	4487	Vibrating Presser Foot for 19835, obso- lete, superseded by 58262, not in- terchangeable
19747	7875	Arm Shaft for 7-41 Machine
19748	4461	# # 7-31 Machine,obsolete,use 58587
19758	4462	Crank Connecting Rod with two 575E
19762	4461	Feed Forked Connection
19768	4461	Oscillating Rock Shaft for 19790, obso- lete, superseded by 58550, not in- terchangeable
19770		Oscillating Shaft Crank with 445C, for 19789
19771	4469	Oscillating Shaft Crank Slide Block for 19773
19772	4469	Oscillating Shaft Crank Slide Block Cap Screw Washer for 19773
19773	4469	Oscillating Shaft Crank Slide Block com- plete for 19769, Nos. 164E, 1156C, 19771 and 19772
19789	4469	Oscillating Shaft Crank complete, Nos. 1508E, 19770 and 19773
19790		Oscillating Rock Shaft Crank complete, Nos.654C, 9115, 11165, 19768 and two 1503J, obsolete, superseded by 58558, not interchangeable
<b>*1</b> 9831		Arm for 11494, 11497 and 11879, obsolete
*19832		Bed
19833		Cloth Plate, obsolete, use 58222
19834	4436	Feed Dog (double)
19835	4437	* * (single)
19836	= = = = =	Feed Lifting Rock Shaft complete, Nos. 9093 and 19837, obsolete, use 58288.
19837	4463	Feed Lifting Rock Shaft Crank with 692D and 1861, for 19836 and 58288
19838	4461	Feed Rock Shaft for 19839, obsolete
19839		Feed Rock Shaft complete, Nos. 11379 and 19838, obsolete, use 58244
19840	4487	Lifting Presser Foot with 211F, for 19834, obsolete
19841	4487	Lifting Presser Foot with 211F, for 19635, obsolete
19842	4461	Oscillating Shaft
19843	3564	Shuttle Frame for 19989, obsolete
19844	3563	Shuttle (cylinder) 4 in. diam., complete, Nos. 9777,16901,19989 and 43246, ob-
		solete, use 19976

		Nama
No.	Plate	Name Shuttle Driver with 445C
19845	4472	Race Back for 19849.
19846	4441 4441	" " " Spring for 19849
19847	4441	* * Body for 19849
19848 19849	4441	Shuttle Race complete, Nos. 660D, 19846
19049	4441	to 19848 and two 2049
19850	4462	Shuttle Race Frame with 11838
19852	4482	Thread Take-up Lever with 1948 and 1995,
1900%	4406	obsolete
19853		Throat Plate Body for 19855
19854	4436	" Needle Hole Strip for 19855
19855	4436	Throat Plate complete for 19834, Nos.
		19853, 19854 and two 389F
19856		Throat Plate Body for 19858
19857	4437	* * Needle Plate for 19858
19858	4437	Throat Plate complete for 19835, Nos.
	•	231F, 19856 and 19857
19859	4482	Vibrating Presser Bar for 19703, obsolete
19860	4467	" " Foot for 19834
19862		Driving Attachment complete for 7-31 Ma-
		chine, Nos.1520E, 6055, 8873, 11440,
		11364,14785,58286,58289 and 126210,
		obsolete
19863	4482	Driving Attachment Lever Spring Hook
		(for machine flush with table) for
		19862, 58380 and 58655
19869	4471	Shuttle Cylinder Latch Spring for 58206
	Rone	and 58272, obsolete, use 58666 Arm Shaft for 7-33 Machine
19923	7875	Feed Lifting Rock Shaft Wearing Block
19967	4465	for 9225
19975	4488	Shuttle Frame for 58206, obsolete
19976		Shuttle (cylinder) 4 in. diam., complete,
		Nos. 8777, 16901, 43246 and 58206, ob-
		solete, use 58210
19989		Shuttle Frame 19843 with 330D and 8778,
		for 19844, obsolete
19991	7879	Balance Wheel and Pulley (tight) with
		two 354C, for 19994, for 7-41 Ma-
		chine
19992	7874	Belt Shifter Guide Rod for 19994
19993	7876	" " Pulley (loose) for 19994
19994		Belt Shifter complete for 7-41 Machine,
		Nos. 10D,2117,3012,4885,6439,9137,
		11446,11451,11453,11454,11459,11940,
		11941 and 19991 to 19993
23258	7871	Driving Attachment Treadle Bracket
		(left) Hook Friction Washer for
		126206
23535	4484	Wrench for 346, 1528 and 1547 (Accesso-

ries).....

### NUMERICAL LIST OF PARTS

.

-

.

· -

٠

.

	Diete	Name
No.	Plate	Band Wheel (two speed) 11 15/16 in. and
25004	7882	14 3/16 in. diam., with 9296, for
		25206
25011	7881	Band Wheel Stud Screw Washer for 25206
25011		Belt, size 3/8 in., length 80 1/2 in.,
20012		with 25030, for 25206
25013		Belt. size 3/8 in., length 86 1/2 in.,
20010		with 25030, for 25207
25029	7871	Belt Hook for 41161
25030	7881	" " 25012 and 25013
25034	1860	Brace with two 46629, for 25206
25061	1860	Leg (left) for 25206
25062	1860	" (right) for 25206
25073	7882	Pitman (wood) for 25206
25080	7882	Treadle with two each 164D, 25085 and
		41544, for 25206
25085		Treadle Strap (leather) for 25080
25086	.7870	Wrench for 1507 and 1510
25087	4460	Band Wheel (two speed) 12 in. and 14 in.
		diam., with 25088, for 25207 Pitman Stud for 25087 and 25091
25088	7881	Cotter Pin for 25206 and 25207
25089	7881	Band Wheel Shaft for 25207
25090	4460	" " Crank with 3550 and
25091	7870	25088, for 25207
	0000	Treadle Shaft Crank with 3550 and 25088,
25091	7870	for 25207
25093	4459	Brace with 448C, for 25207
25093	4459	leg for 25207
25095	4460	Pitman with four wood screws 1 1/8 in.
20000		No. 6 B.H.B. for 25207
25096	7875	Treadle with four 129E, for 25207
25097	4460	" Shaft for 25207
25098	7870	<ul> <li>Bushing for 25207</li> </ul>
25099	7881	" Collar with 448C, for 25207
25114	7881	Band Wheel Stud Washer for 25206
25206		Stand (iron work) rocking treadle, com-
		plete, for 7-33 Machine, Nos. 150D,
		559E,1503E,25004,25011,25034,25061,
		25062, 25073, 25080, 25114, two each
		11743, 25089 and four 534E Stand (iron work) rotary treadle, com-
25207		plete, for 7-33 Machine, Nos. 25087,
		25090,25093,25097 to 25099,25328,two
		each 25094 to 25096, three 25091 and
		four each 534E,8873,11743 and 25089.
0-907	0000	Under Driver Driving Pulley Shaft Ball,
25303	7978	size 1/4 in., for 126576
05702	4460	Leg Stay Rod for 25328
25326		" " Nut Packing for 25328
25327	1001	

52

			- · ·	No.	Plate	Name
No.	Plate	Name	• •	27105	7876	Safety Guard Bracket (right) for 41300,
25328		Leg Stay Rod complete for 25207, Nos.		27100	1010	obsolete
		25326 and two each 1588C and 25327		27108	4481	Shaft Collar with 432C, for 41164 and
25362	7978	Balance Wheel Ball, size 3/16 in., for	• •	27100	1101	126618 to 126620
	~~~~	58651 and 122304		27121	7878	Journal Box Bracket, 8 in. drop, with
25362	7978	Driving Attachment Balance Wheel Ball,		07101	1010	421E and 1507J, for 126505
0-200		size 3/16 in., for 58651 and 122304.		27279		Brace (table) for 27006, obsolete
25362	7978	Under Driver Friction Pulley Ball, size		27414	7978	Under Driver Driving Pulley Spring, ob-
05440	-	3/16 in., for 227553		0/12.		solete, superseded by 126895, not
25446	7872	Under Driver Treadle Support Rod Nut				interchangeable
00000	44.04	Washer for 126618		27555	7285	Thread Unwinder Spool Pin for 27556
26026	4484	Screw Driver, small (Accessories)	1	27556		" " Rest 27583 with
26070	22796	Bobbin Winder Friction Pulley Ring Rivet	1	2.000		138B and two 27555, for 41823 and
00430	44.07	for 43270	l.			60637
26419	4463	Guide (6 in. face) for 19858		27557	7285	Thread Unwinder Spool Stand with 138B,
27006	4480	Brace (table) 27279 with 499E and two				for 41823
		each 12620 and wood screws 1 1/2 in.		27560	7285	Thread Unwinder Thread Guard Rod, 26 in.
07015	8080	No. 14, for 41163 and 41164, obsolete				long,for 41823
27015	7878	Floor Stand or Hanger Foot, 5 in., with six wood screws 1 1/2 in. No. 16,for	•	27583	<sup>;</sup> 7285	Thread Unwinder Spool Rest for 27556
		27018		27636	4481	Driving Attachment Treadle for 27642, ob-
00010		Floor Stand complete for 126618 and				solete
27018		126619, Nos. 492E, 12620, 27015, 27022,		27637	4462	Driving Attachment Treadle Pitman Rod
		27026 and 27028				(lower) for 27640, obsolete
07000	4403	Journal Box with 27029,27030,41157,41158		27638	4462	Driving Attachment Treadle Pitman Rod
27022	4481	and two 121E, for 27018, 27043 and				(lower) Spring, obsolete, use 150208
		126505		27639	4462	Driving Attachment Treadle Pitman Rod
00005	4491	Journal Box Bracket, 6 in. drop, with	,			for 60626
27025	4481	421E and 1507J, for 27043, obsolete.		27639	4462	Driving Attachment Treadle Pitman Rod
27026	7878	Journal Box Bracket, 6 in. high, with				(upper) for 27640, obsolete
67060	1070	421E and 1507J, for 27018		27639	4462	Under Driver Treadle Pitman Rod for
27028	4481	Journal Box Bracket Adjusting Slide for	;			60626
21020	1101	27018 and 27043	• •	27640	4462	Driving Attachment Treadle Pitman com-
27029	4483	Journal Box Oil Feeder (felt) for 27022.				plete for 27643 and 126210, Nos.2762,
27030		" " Reservoir for 27022				6055, 27637, 27639, 80223 and 150208,
27042	4480	Leg, 25 1/2 in. wide, with four each				obsolete
51015	1100	1114E and 9281, for 27043 and 41163,		27642		Driving Attachment Treadle complete for
		obsolete	1			27643, Nos. 2878,9082,27636 and four
27043		Leg complete for 41164, Nos. 489E,27022,	4			wood screws 1 in. No. 16, obsolete
21010		27025,27028,27042 and two each 12620	ì	27643		Driving Attachment Treadle and Pitman
		and 41300, obsolete, use 126210				complete for 19862, Nos. 27640 and
27061	4480	Pulley (sectional) 6 in. diam., 1 1/4	:			27642, obsolete
		in. face, 1 3/16 in. bore, with two		27693	7882	Thread Unwinder Thread Guard Rod, 37 in.
		597C, for 41164 and 126620				long, for 60637
27095	4480	Rail, 30 in., single flat, with two 492E,		36114	<b>44</b> 56	Guide (6 in. face) for 19855
		four each 12620, wood screws 1 in.		40063	7980	Under Driver Frame Hinge Pin for 126590.
		No. 10 and eight wood screws 1 1/2		41124	4480	Bridle Iron with four each 41125 and
		in. No. 14, for 41163 and 41164, ob-	• •			51080E, for 5283, 5376, 29707, 29708
		solete				and 29711 (Accessories)
27104	7876	Safety Guard Bracket (left) for 41300,		41125	4483	Bridle Iron Bolt Washer for 41124
		obsolete	· •	+41157		Journal Box Bottom for 27022

54

NUMERICAL LIST OF PARTS

No.	Plate	Name			No.	Plate	Name
+41158	1 70 00	Journal Box Top for 27022			46661		Treadle Screw Center 296C, with 1507R,
41161		Belt, size 5/16 in., length 55 3/4 in.,			40001		obsolete, use 46629
41101					46601	7070	Driving Attachment Treadle Bracket
411.07		with 25029, for 126618	•	2	46681	7876	(right) for 60502
41163		Iron Work complete for 5283, two each			10005	00000	Arm Shaft Screw Washer
		Nos.27006, 27042 and 27095, obsolete			49095	22796	
41164		Iron Work complete for 5376, Nos. 27061,			49191	22796	Oscillating Rock Shaft Oil Tube Sleeve
		two each 27006, 27043, 27095, 27108,					for 58559
		four feet two inches of 1 3/16 in.			50058R	7978	Under Driver Belt Guard Screw for 126791
		shafting and thirteen fect of 1 in.			500830	22796	Lifting Presser Bar Bell Crank Hinge
		flat belting, obsolete					Stud Set Screw
41300		Safety Guard Bracket complete for 5376,			50124D	4479	Bobbin Winder Bracket Screw for 60219,
		for 27043, Nos. 492E,27104,27105 and					60276, 60278 and 60279
		two 12620, obsolete			50288C	7978	Under Driver Belt Tightener Screw Hinge
41441	4485	Bobbin Winder Frame Hinge Pin for 60217.					Stud Set Screw for 126583
41544	4475	Treadle Strap Screw Washer for 25080			502880	7978	Under Driver Frame Hinge Pin Set Screw
41544	4475	Vibrating Presser Bar Hinge Cap Screw	•	•			for 126583
		Washer			50322D	4477	Feed Regulator Thumb Screw
41823	7285	Thread Unwinder complete, for two large			50323D	4479	Lifting Presser Bar Spring Regulating
		spools, for 60219, 60276, 60278 and	-	-		•	Thumb Screw
		60279, Nos. 27556,27557,27560,60609			503580	4478	Feed Bar Screw Center
		and three wood screws 1 1/4 in. No.			50437D	4477	Thread Take-up Lever Hinge Screw
		12			50512E	7978	Under Driver Pulley Screw for 126179
41894	4485	Bobbin Winder Base with 449C, for 60217.			50581R	7873	Driving Attachment Treadle Extension
41896	4485	" Frame for 60217			00002.0		Screw for 126037
41897	4485	" " Spring for 60217			50959C	7978	Under Driver Driving Pulley Shaft Set
41899	4486	* * Tripping Arm with 176E, for			00000	1010	Screw for 126586
12000.	1100	60217			51038E	7873	Leg Foot Screw for 126514
42418		Thread Unwinder Tension Screw Stud 8280			51050E 51057N	7873	" Bolt with 1522E, for 126514
46410						7873	" Cross Member Bolt with 1522E, for
43235	4471	with 1560C, for 60609 Shuttle Cylinder Latch for 58206 and			51057N	1010	126514
					C10000	7077	
4 <del>32</del> 36	4471	58272, obsolete, use 58644	•		51057R	7873	Journal Box Hanger Bracket Bolt with
10000		Shuttle Cylinder Latch Hinge Pin for			-10000	2020	1522E, for 126957
43246		58206, 58272 and 58668			510670	7978	Under Driver Brake Lever Set Screw for
2010110	4	Shuttle Cylinder 8776 with 1323F and					126574 and 126791
43267	44.05	8780, for 19844 and 19976, obsolete.	•	•	51080E	7873	Bridle Iron Bolt with 51578E, for 41124.
40207	4465	Lifting Presser Bar Lifting Link Hinge			51092P	7873	Table Clamp Bolt with 1600E, for 126612.
47000	1100	Stud Washer			512270	22796	Oscillating Rock Shaft Hinge Pin Screw
43270	4486	Bobbin Winder Friction Pulley with 43271,					Bearing for 58558
48000		two 448C and ten 26070, for 60217			51578E	7873	Bridle Iron Bolt Nut for 51080E
43271	4486	Bobbin Winder Friction Pulley Ring			55767	7978	Under Driver Belt Tightener Screw Hinge
10000		(leather) for 43270					Stud for 126590
43273	7871	Shuttle Bobbin Center Pin for 43284, ob-			56864	7871	Belt Shifter Chain Hook (large) for 6439
<i></i>		solete			56865	7871	" " " (small) for 6439
43284	7870	Shuttle Cylinder with 43273, for 43288,			58206		Shuttle Frame 19975 with 19869, 43235
		obsolete, use 58207					and 43236, for 19976, obsolete
43288		Shuttle Cylinder 43284 with 1323F and			58207	4470	Shuttle Cylinder for 58271
		58209, for 58323, obsolete, use	-	٠	58208	4470	Frame for 58272, obsolete, super-
		58271			0		seded by 58667, not interchangeable.
46629		Treadle Screw Center 297C with 1507R, for			58209	4471	Shuttle Tension Spring for 43288 and
		25034		.,	00000		58271
		· · · · · · · · · · · · · · · · · · ·					

NUMERICAL LIST OF PARTS

	No.	Plate	Name	-	-	No.	Plate	Name
	58210	4471	Shuttle (cylinder) 4 in. diam., complete, Nos. 8777,16901,58271 and 58272, ob-			58272		Shuttle Frame 58208 with 19869, 43235 and 43236, for 58210 and 58323, ob-
			solete, use 58323	٩	•			solete, use 58666
	58221		Cloth Plate Packing Rivet for 58222			58286		Driving Attachment Lever 58248 with 9D,
	58222	4462	" " with four 58221, for 19855					134D, 8984, 8991, 8992, 19663 and
	58235	4465	Feed Rock Shaft Crank with 346E, for 58244					two 497E, for 19862 and 58380, ob- solete, use 58460
	58243	4461	Feed Rock Shaft for 58244			58288		Feed Lifting Rock Shaft complete, Nos.
	58244		Feed Rock Shaft complete, Nos. 58235 and 58243			58289		9225 and 19837 Driving Attachment Balance Wheel 58247
	58247	4480	Balance Wheel with two 354C, for 7-31 Machine, obsolete					with 11442 and four 401E, for 19862, obsolete
	58247	4480	Driving Attachment Balance Wheel with			58307		Thread Take-up Lever for 58308, obsolete
	00011	1100	two 354C, for 58289, obsolete			58308	4472	" " 58307 with 1948 and
	58248	4480	Driving Attachment Lever for 58286, ob-			00000	1176	1995, obsolete, use 58332
	00040	1100	solete, use 58459			58323	7870	Shuttle (cylinder) 4 in. diam., complete,
	58249	7879	Balance Wheel (two speed) with two 354C,			00000	1010	Nos. 8777,16901,43288 and 58272, ob-
	00049	1010	for 7-33 Machine, obsolete, super-					solete, use 58669
			seded by 58563, not interchangeable.			*58331	:	Thread Take-up Lever for 58332
	58252	4463		•	-	58332	7874	" " 58331 with 1995 and
			Lifting Presser Bar Spring Bracket			20006	7074	50001 WIGH 1955 and
	58253		011 Cup for 58254			C 077 A	0000	9219
;	58254	4462	011 Cup complete, Nos. 2205, 8482, 9084, 11917,11918,58253,two 8953 and three			58334	7875	Arm Shaft for 7-31 Machine, obsolete,use 58588
			207F			<b>5833</b> 5	7879	Balance Wheel with two 354C, for 58336,
	58255	4472	Spool Holder Bracket for 58256					obsolete, superseded by 58649, not
	58256	4472	Spool Holder Bracket complete, Nos.11881					interchangeable
			and 58255			58335	7879	Driving Attachment Balance Wheel with
	*58257		Arm with 15404 and two 15405					two 3540, for 58336, obsolete, su-
	58258	4464	Lifting Presser Bar					perseded by 58649, not interchange-
	58259	4466	# # Rock Shaft Eccentric -					able
			Strap Hinge Screw Slide Stop			58336		Balance Wheel 58335 with 11442, 122469,
	58260	4467	Lifting Presser Foot with 12590, for	۲	•			two 1402D and four 401J, for 7-31
	00000		19834					Machine, obsolete, superseded by
	58261	4467	Lifting Presser Foot with 1259C, for					58650, not interchangeable
	00001	1101	19835	_	-	58336		Driving Attachment Balance Wheel 58335
	58262	4467	Vibrating Presser Foot for 19835			00000		with 11442,122469,two 1402D and four
	58263	7876	Table Belt Guide Bracket with 448C, for					401J, for 58380, obsolete, super-
	00000	7070	58268					seded by 58650, not interchangeable.
	58264	7876	Table Belt Guide Pulley for 58268			58380		
	-	7874	" " " Shaft with 58266			00000		Driving Attachment complete for 7-31 Ma-
	58265	/0/4	Bligt C MI GI SODOO					chine, Nos. 1520E,6055,9091,11440,
		-	and 58267, for 58268					14785,58286,58336,122304,122306 and
	58266	7872	Table Belt Guide Pulley Shaft Oil Hole		•			126210, obsolete, superseded by
			Plug for 58265			F0411		58655, not interchangeable
	58267		Table Belt Guide Pulley Shaft Packing			58411	7879	Balance Wheel with two 354C, for Under
			(wick) for 58265					Driver, for 7-33 Machine
	58268		Table Belt Guide complete for 29711, for			58458	22796	Driving Attachment Brake Block Stud for
			7-31 Machine, Nos. 58264, 58265, two	*	-1			58459
			58263 and eight wood screws $1 \frac{1}{2}$			58459	22798	Driving Attachment Lever with 1036C and
			in. No. 14 R.H.B					58458, for 58460
	58271		Shuttle Cylinder 58207 with 1323F and	•		58460		Driving Attachment Lever 58459 with 134D,
			58209, for 58210 and 58669					8984, 8991, 8992, 58462 and two 497E,
			• -		i			for 58655
					1			

1

No.	Plate	Name
58462	22797	Driving Attachment Lever Bracket for
00100		58460
58550	22797	Oscillating Rock Shaft for 58558
58552	22796	" " Hinge Pin for
		58595
58554	22796	Oscillating Rock Shaft Oil Tube Joint for 58560
58558		Oscillating Rock Shaft complete, Nos. 1503J,11165,51227C,58550,58560 and 58595
58559	22796	Oscillating Rock Shaft 011 Tube with 49191, for 58560
58560	22796	Oscillating Rock Shaft Oil Tube and Joint complete for 56558, Nos.58554, 58559 and 68350
58563	22798	Balance Wheel (two speed) with two 909C, for Stand for 7-33 Machine
58578	22796	Lifting Presser Bar Rock Shaft Adjusting
		Arm with 4530
58587	22798	Arm Shaft for 7-31 Machine, obsolete
58588		" " 7-31 Machine, obsolete,
		superseded by 58648, not inter-
		changeable
58595		Oscillating Rock Shaft Hinge Pin 58552 with 1503J, for 58558
58597		Thread Retaining Screw Stud 606E with 1560C, for 11503
58598		Tension Screw Stud 607C with 1560C, for 12042
58617	22797	Lifting Presser Bar Bell Crank
58618	22796	" " " " Hinge Stud
58619	22796	" " " " Slide Block
		for 58621
58620	22797	Vibrating Presser Bar Hinge Bracket with 145E
58621		Lifting Presser Bar Bell Crank Slide Block 58619 with 610D
58643	22797	Lifting Presser Bar Bracket with two 145E
58644	22795	Shuttle Cylinder Latch for 58668
58648	22798	Arm Shaft for 7-31 Machine
58649	22798	Balance Wheel with two 354C, for 58650.
58649	22798	Driving Attachment Balance Wheel with
		two 354C, for 58650
58650		Balance Wheel 58649 with 58657, 122469, two 1402D and four 401J, for 7-31 Machine
58650		Driving Attachment Balance Wheel 58649 with 58657,122469,two 1402D and four 401J, for 58655

# NUMERICAL LIST OF PARTS

-

• •

.

. .

. -

• •

. ' -

•

No.	Plate	Name
58651	22796	
20021	66190	Balance Wheel Ball Ring with eighteen 25362, for 7-31 Machine
58651	22796	Driving Attachment Balance Wheel Ball
00001	200700	Ring with eighteen 25362, for 58655.
58652	22796	Balance Wheel Ball Washer (left) for
00005		7-31 Machine
58652	22796	Driving Attachment Balance Wheel Ball
00000		Washer (left) for 58655
58653	22798	Driving Attachment Friction Pulley 7 in.
00000		diam. 1 1/2 in. face with 448C and
		58654, for 58655
58654	22798	Driving Attachment Friction Pulley Cen-
0000+	20100	ter Bearing for 58653
58655		Driving Attachment complete for 7-31 Ma-
00000		chine, Nos. 1520E,6055,9091,14785,
		58460,58650 to 58653 and 126212
58657	22798	Balance Wheel Friction Washer (paper)
0000,7		for 58650
58657	22798	Driving Attachment Balance Wheel Fric-
		tion Washer (paper) for 58650
58666	22795	Shuttle Cylinder Latch Spring for 58668
58667	22795	Frame for 58668
<b>586</b> 68		" 58667 with 43236,58644 and
		58666, for 58669
(58669)	22795	Shuttle (cylinder) 4 in. diam. complete,
~		Nos. 8777,16901,58271,58668 and
		120571
60213	4483	Bobbin Winder Bobbin Position Pin for
		60215
60214	4486	Bobbin Winder Spindle for 60217
60215	4486	" " Shaft with 454C and
		60213, for 60217
60216	4486	Bobbin Winder Stop Latch for 60217
60217	4485	Bobbin Winder for 60219, 60276, 60278
		and 60279, Nos. 2269, 11107, 41441,
		41894,41896,41897,41899,43270,60214
		to 60216 and two 4784
60218	4481	Bobbin Winder Bracket for 60219
60219		Bobbin Winder (swinging automatic, left
		hand) complete for 7-31 Machine, Nos.
		9842,41823,50124D,60217,60218 and
60227	22797	three 894E Bobbin Winder Bracket for 60279
60264	22797	
60264	22797	00270
60274	22/9/	Bobbin Winder (swinging automatic, left
00670		hand) complete for 16901, for 58411.
		for 7-33 Machine, Nos. 9842, 41823,
		50124D, 60217, 60274 and three 894E.
		John and Markey Contra and Miree 894E.

60

61

.

NUMERICAL LIST OF PARTS

No.	Plate	Name			No.	Plate	Name
60278		Bobbin Winder (swinging automatic, left			122304	7874	Driving Attachment Balance Wheel Ball
00070		hand) complete for 16901, for 7-41			10001		Ring 122303 with eighteen 25362, for
		Machine, Nos. 9842, 41823, 50124D,					58380, obsolete, superseded by 58651,
		60217, 60264 and three 894E					not interchangeable
60279		Bobbin Winder (swinging automatic, left			122306	7874	Balance Wheel Ball Washer (left) for
00010		hand) complete for 16901, for 58563,			100000		7-31 Machine, obsolete, superseded
		for 7-33 Machine, Nos. 9842, 41823,					by 58652, not interchangeable
		50124D, 60217, 60227 and three 894E.	:		122306	7874	Driving Attachment Balance Wheel Ball
60502		Driving Attachment Treadle Bracket			100000	1015	Washer (left) for 58380, obsolete,
00000		(right) 46681 with two wood screws 1					superseded by 58652, not inter-
		in. No. 14, for 126209 and 126211	۱				changeable
60608	7285	Thread Unwinder Thread Guard for 60609	ł		122307	7874	Balance Wheel Ball Washer (right) obso-
60609		Thread Unwinder Thread Guard complete	1				lete, superseded by 122469, not in-
		for 41823 and 60637, Nos. 330E,2103,	1				terchangeable
		5769,17547,42418,60608 and two 2102.	1		122307	7874	Driving Attachment Balance Wheel Ball
60626	7875	Driving Attachment Treadle Pitman	- 1 -	•			Washer (right) obsolete, superseded
		complete for 126212, Nos. 80223 and	1				by 122469, not interchangeable
		two 27639			122469	22796	Balance Wheel Ball Washer (right) for
60626	7875	Under Driver Treadle Pitman complete	- 1 -	-			58336 and 58650
		for 126739, two each Nos. 80223 and	ř		122469	22796	Driving Attachment Balance Wheel Ball
		two 27639	i i				Washer (right) for 58336 and 58650
60636	7878	Thread Unwinder Holder with 138B, for	1		123183	7978	Under Driver Lever Shaft Cotter Pin for
		60637					126590
60637		Thread Unwinder complete, for two large	1		126036	7878	Driving Attachment Treadle for 126037
		spools of thread, for 5201, for 25207,	Í				and 126209
		Nos. 27556,27693,60609,60636 and two			126037		Driving Attachment Treadle 126036 with
		wood screws 1 1/4 in. No. 12	ľ				2718, 50581R and 126038, for 126211.
60823		Under Driver Lever Stop Screw 4230 with	L B		126038	7876	Driving Attachment Treadle Extension for
		1520R, for 126791					126037
60858	7870	Driving Attachment Treadle Hanging Hook `	Į		126079	7871	Table Clamp Bolt Nut Lock Washer for
		for 126212					126612
60911	7877	Under Driver Driving Pulley Friction		•	126169	7877	Under Driver Driving Pulley (right hand)
		Ring (leather) for 126169	}				6 3/4 in. diam., with 60911, 60935,
60935	7978	Under Driver Driving Pulley Friction	I				126202 and two 126895, for 126590
		Ring Stop Pin for 126169		•	126173	7978	Under Driver Driving Pulley Shaft Oiling
68350	22796	Oscillating Rock Shaft Oil Tube Oil Cup	1				Leather for 126577
		for 58560			126175	7978	Under Driver Driving Pulley Shaft Oiling
80223	22796	Driving Attachment Treadle Pitman Rod					Leather Plug (leather) for 126577
		Clamp with 361C, for 27640 and 60626	į		126179	7877	Under Driver Friction Pulley (right
120344	4484	Oiler (copper plated) with 120345 (Ac-					hand) with 227553 and four 50512E,
		cessories)	:				for 126590
120345	4484	Oiler Spout, 4 1/2 in. long, for 120344.	1		126201	7979	Under Driver Driving Pulley Spring Re-
120571	22795	Shuttle Cylinder Opener for 58669					taining Washer for 126202
122303		Balance Wheel Ball Ring for 122304, ob-			126202		Under Driver Driving Pulley Spring Re-
			;				taining Washer complete for 126169,
122303		Driving Attachment Balance Wheel Ball					Nos. 126201 and 126203
100704	DODA	Ring for 122304, obsolete	-		126203	7978	Under Driver Driving Pulley Spring Re-
122304	7874	Balance Wheel Ball Ring 122303 with					taining Washer Pin for 126202
		eighteen 25362, for 7-31 Machine, ob-		_	126205	7876	Driving Attachment Treadle Bracket
		solete, superseded by 58651, not in-		-			(left) for 126206
		terchangeable					

1

No.	Plate	Name
126206	11000	Driving Attachment Treadle Bracket
120200		(left) complete for 126209 and
		126211, Nos. 23258, 126205, 126207,
		126208 and two wood screws 1 in.
		No. 14
126207	7871	Driving Attachment Treadle Bracket
120201	7071	(left) Hook for 126206
126208	7871	Driving Attachment Treadle Bracket
TEOEOO	7071	(left) Hook Rivet for 126206
126209		Driving Attachment Treadle complete for
120209		126210, Nos.60502,126036 and 126206,
		obsolete
126210		Driving Attachment Treadle and Pitman
120210		complete for 19862 and 58380, Nos.
		27640 and 126209, obsolete
100011		Driving Attachment Treadle complete for
126211		126212, Nos. 60502,126037 and 126206
100010		Driving Attachment Treadle and Pitman
126212		complete for 58655, Nos. 60626,60858
		and 126211
100503	7871	Table Clamp for 126612
126501		Journal Box Hanger Bracket for 126957
126504	7876	Journal Box Hanger Bracket complete for
126505		126618 to 126620, Nos. 27022, 27121
		and 126957
	8000	Leg for 126514
126508	7880	Journal Box Hanger Bracket Bolt Socket
126509	7871	Washer for 126957
		Leg Bolt Nut Socket Washer for 126514
126509	7871	" Cross Member Bolt Nut Socket Washer
126509	7871	for 126514
	<b>7</b> 000	Leg Cross Member, 25 1/4 in. long, for
126512	7880	126514
		Leg with Rail complete for 126616 and
126514		126618 to 126620, Nos.126512,126516,
		two 126508 and four each 9842,12620,
		51038E, 51057N and 126509
	2000	Rail, 32 3/8 in. long, for 126514
126516	7880	Under Driver Belt Guard for 126590
126572	7980	" Brake (thermoid) for 126590
126573	7978	" " Lever with 51067C, ob-
126574	7877	solete, superseded by 126791, not
		interchangeable
	<b>~</b> ~~~	Under Driver Brake Lever Spring for
126575	7980	126590
126576		Under Driver Driving Fulley Shaft (hol- low) 126756 with 204107, 204108 and
		•
-		eleven 25303, for 126577
126577		Under Driver Driving Pulley Shaft com-
		plete for 126590, Nos.126173,126175,
		126576, 126578 and 126757

.

15-5

100

ş.

# NUMERICAL LIST OF PARTS

No. 126578	<b>Plate</b> 7980	Name Under Driver Driving Pulley Shaft 011
126580	7874	Wick for 126577 Under Driver Lever Shaft for 126590
126583	7877	" Base with two 50288C, for 126590
126584	7980	Under Driver Belt Tightener Screw for 126590
126585	7979	Under Driver Belt Tightener Screw Nut Washer for 126590
126586	7877	Under Driver Frame with 50959C, for 126590
126587	**	Under Driver Pulley (flat) 3 in. diam., for 126590
126588	7877	Under Driver Pulley (flat) 4 in. diam., for 126590
126589		Under Driver Pulley (flat) 5 in. diam., for 126590
126590		Under Driver Transmitter (belt tighten- er) complete for 126740, Nos. 40063, 55767, 123183,126169,126179,126572, 126573,126575,126577,126580,126583, 126584,126586,126588,126791,126792, 127000, two each 1796E, 126585 and three wood screws 1 3/4 in. No. 16
126611	7880	Brace (table) with 1 1/4 in. No. 12 F.H.B. wood screw, for 126616 and 126618 to 126620
126612		Table Clamp Bolt 51092P with 126079 and 126501, for attaching tables to new steel work (Accessories)
126616		Steel Work complete for 29707, 29708 and 29712, two each Nos. 126514 and 126611
126618		Steel Work complete for 29710, Nos.27018, 41161,126736,126737,126740, pulley (solid) 10 in. diam., 2 in. face, 1 3/16 in. bore, two each 1588R, 25446,27108,126505,126514,126611, 126734, 126735, five feet of 1 3/16 in. shafting and four feet nine inches of 1 in. flat belting
126619		Steel Work complete for 29711 with S.D.A., Nos. 27018, pulley (solid) 10 in. diam., 3 in. face, 1 3/16 in. bore, two each 27108,120505,126514, 126611, five feet of 1 3/16 in. shafting and nine feet of 1 in. flat belting

64

No.	Plate	Name
126620		Steel Work complete for 29711 for S.A.
		5410 Motor, Nos. 27061, two each
		27108,126505,126514,126611,four feet
		two inches of 1 3/16 in. shafting and thirteen feet of 1 in.flat belt-
		··· ··· ·· ·· ··
126734	7874	ing Under Driver Treadle Support Bracket
10010 #	107.2	with two 362C, for 126618
126735	7880	Under Driver Treadle Support Bracket Rod,
		25 7/8 in. long, for 126618
126736	7880	Under Driver Treadle Support Rod,45 3/16
		in. long, for 126618
126737	7880	Under Driver Treadle Support Rod Tube,
		43 1/4 in. long, for 126618
126739	~~~~	Under Driver Treadle and Pitman complete
		for 126740, Nos. 60626, 234377 and
126740		234381 Under Driver (belt tightener) lever
TROLEO		pressure (right hand) one speed, flat
		pulley, complete, for 126618, Nos.
		11864, 126590 and 126739
<b>*126756</b>	7877	Under Driver Driving Pulley Shaft for
		126576
126757		Under Driver Driving Pulley Shaft Oiling
		Leather Clip for 126578
126791	22797	Under Driver Brake Lever with 50058R,
126792	22797	51067C and two 60823, for 126590 Under Driver Lever (compression) and
100190	22131	Dress Guard with 200524C, 204117 and
		two 202845, for 126590
126895	22796	Under Driver Driving Pulley Spring for
		126169
126957		Journal Box Hanger Bracket 126504 with
		839R, 12620, 51057R and 126509, for
		126505
127000	22796	Under Driver Brake Lever Separating
150208	22796	Washer for 126590
130200	22190	Driving Attachment Treadle Pitman Rod (lower) Spring for 27640
200524C	7978	Under Driver Lever (compression) and
		Dress Guard Set Screw for 126792 and
		227970
2014800	7873	Under Driver Treadle Crank Set Screw for
		234381
201480	7873	Under Driver Treadle Set Screw for
00000	0000	234377
202845	7978	Under Driver Lever Compression Plate
204100	7979	Rivet for 126792 and 227970
204100	1919	Under Driver Friction Pulley Ball Bear- ing Cap for 227553
		THE COL TOT MOTOOD


### NUMERICAL LIST OF PARTS

۰.

.

ŧ

No.	Plate	Name
204101	7979	Under Driver Friction Pulley Ball Cap for 227553
204102	7979	Under Driver Friction Pulley Ball Re-
204107	7979	taining Spring for 227553 Under Driver Driving Pulley Shaft Ball
204108	7979	Cup for 126576 Under Driver Driving Pulley Shaft Ball
204113	7978	Cup Cap for 126576 Under Driver Driving Pulley Shaft Thim-
204117	7979	ble for 126590 Under Driver Lever Compression Plate for
227553		126792 and 227970 Under Driver Friction Pulley Ball com-
		plete for 126179, Nos. 204100 to 204102 and thirteen 25362
227970	7877	Under Driver Lever (compression) and Dress Guard with 204117 and two each
		200524C and 202845, obsolete, super-
234377	7878	seded by 126792, not interchangeable Under Driver Treadle with 201480C and
234381	7876	350231C, for 126739 Under Driver Treadle Crank with 201480C
3502310		and 350231C, for 126739 Under Driver Treadle Crank Position
	*	Screw for 234381
3502310		Under Driver Treadle Position Screw for 234377





. 6

11480

SINGER Needles should be used in SINGER Machines. These Needles and their Containers are marked with the Company's Trade Mark "SIMANCO. \*\*" 1

Needles in Containers marked "FOR SINGER MACHINES" are NOT **SINGER** made needles. 2





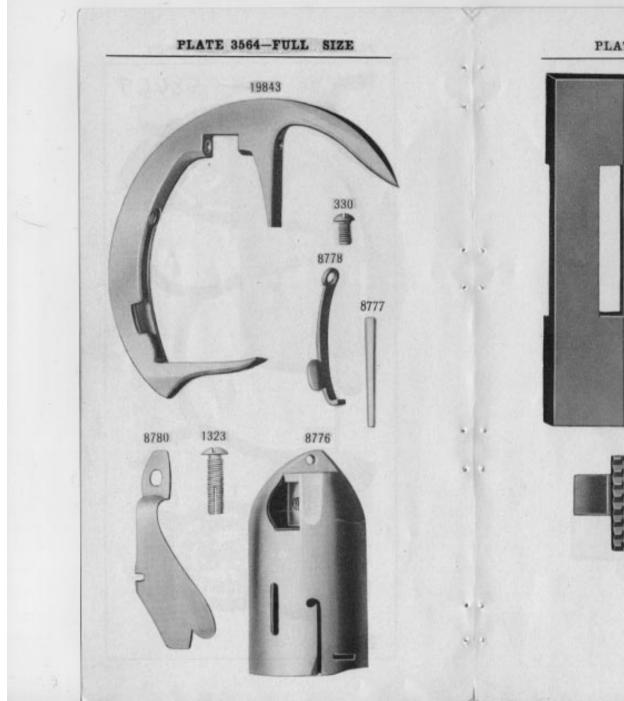


PLATE 4436-FULL SIZE 19855 19854 Р 19834 ?

