Singer 7-9 Singer 7-25

Price List of Parts

1

ŧ

HISTORICAL COPY DO NOT REMOVE Numbers

7-9 and 7-25

Machines.

SHE

THE SINGER MANUFACTURING CO.

4 PARTS COMPLETE FOR

7-9 MACHINE.

DROP FEED, ALTERNATING PRESSER, SINGER DRIVING ATTACHMENT.

No. Plate.	Name.	_		Old No.
* 19502	Arm	18		
8702 887	" Dowel Pin	•	15	3
872E 900	" Screw	•	10	
11353 825	" Shaft	. 7	00	4
11354 830	" " Bushing	•	75	5
437o 899	" " Set Screw		04	
11913 825	" Side Cover		25	
65p 899	" " Screw,		15	
8708 827	" Spool Pin		05	72
11438 896	Balance Wheel with two 354c. Se			
11200 000	Singer Driving Attachment			
	Nore.—If Machine is used on Foot	r		
п	ower Stand, use No. 11358, Balance			
L L	Wheel (two-speed) with two 354c, Old	1 1		
		ı		
Г	to. 8, \$2.50.			
* 11359	Bed	. 18	50	
11361 894	" Foot Bracket (left)	•	10	·
11360 894	""" (right)		10	
507e 898	" " Bolt with 1515		02	
1515 890	" " Nut		01	
670E 862	" Front Bearing Clamping Screw	-	06	
11363 825	Crank Connecting Rod		25	206
* 11364	" " Cap			
145E 899	······································		04	
5650 898	" " Hinge Screv	v	15	
1513 890	11 11 11 11 11 11			
1810 000	Nut	•	05	
11865 828	Feed Bar	. 1	50	25
307c 898	" " Screw Centre	•	06	
1518 890	· · · · · Nut		05	
11367 830	" Cam with two 4450	. 1	00	12
4450 900	" " Set Screw		03	
11368 830	" Connecting Link		35	16
5650 898	" " Ilinge Screw.		15	
1513 890	a a a a w Nu		05	
11369 856	" Dog	-	75	
166D 899	" " Screw		07	
11370 825	" Forked Connection		75	
5650 898	" " " Ilinge Screy		15	
1513 890	a a a a a	-	10	
1019 000	Nut		05	
11371 825	Feed Lifting Rock Shaft		40	31
11372	" " " " 11371 wit			
1101~	11374	. 2	35	29

	5		
No. Plate	Name	Each.	Old No.
11374 830	Feed Lifting Rock Shaft Crank with		
	4530 and 1861	95	
2117 890	Feed Lifting Rock Shaft Crank Pin.	01	23
1861 862	" " " " Roller		
	and Stud	35	
453o 899	Feed Lifting Rock Shaft Crank Set		
	Screw	02	
564a 898	Feed Lifting Rock Shaft Scr. Centre	12	
1508 890	ty to it at it it		
	Nut	06	
11375 830	Feed Regulator	60	208
568e 898	" " Hinge Screw	15	
254 D 902	" " Thumb "	40	
11376 825	" Rock Shaft	1 40	21 A
11377	" " 11376 with 11379	2 00	20
11379 893	" " " Crank with 453c	60	22
2117 890	" " " " Pin	01	28
453c 899	" " Set Screw	02	
564c 898	Feed Rock Shaft Screw Centre	12	
1508 890	" " " " " Nut.	06	
	1440 .	40	84
25581 894	Guide	40	-
254b 902			217
11475 851	Lifting Presser Bar		226
11476 850	Den Oranktionen	1 19	220
166р 899	111		
	Cap Screw	07	
1851 900	Lifting Presser Bar Bell Crank Lift-		
	ing Roller, Screw 610n and Nut	0.5	
	1518	35	A.17 - H
610n 901	Lifting Presser Bar Bell Crank Lift-		
	ing Roller Screw	12	
1518 890	Lifting Presser Bar Bell Crank Lift-		
	ing Roller Screw Nut	04	•
2718 897	Lifting Presser Bar Bell Crank Lift-		
	ing Roller Screw Nut Washer	01	309
11478 850	Lifting Presser Bar Bracket with two		
	145	$1\ 25$	225
145 899	Lifting Presser Bar Bracket Clamp		
	Screw	04	-
11908	Lifting Presser Bar Lifter	1 00	
11909 830	، ۲۵۰٬۰۰۰٬۰۰۰٬۰۰۰٬۰۰۰٬۰۰۰٬۰۰۰٬۰۰۰٬۰۰۰٬۰۰۰٬		
	8761 and 8763	1 25	
8760 888	Lifting Presser Bar Lifter Friction		
	Washer	03	56
16d 899	Lifting Presser Bar Lifter Hinge Scr.	20	
8761 890	" " Stop Pin	05	55
11907 842	" " " Lifting Link	75	
166D 899	· · · · · · · · Cap		
	Serew	07	-
8763 890	Lifting Presser Bar Lifting Link		
	Hinge Stud	25	152

£

•

		6		
No.	Plate	Name	Each.	Old No.
7958	890	Lifting Presser Bar Lifting Link		
		Hinge Stud Pin	01	153
8765	890	Presser Bar Lifting Link Hinge Stud		
	b ro	Washer.	04	154
11479	852 850	Lifting Presser Bar Rock Shaft	25	227
11480	000	justing Arm with 190,		229
2117	890	Lifting Presser Bar Rock Shaft Ad-		~~0
~	000	justing Arm Pin	01	23
190	899	Lifting Presser Bar Rock Shaft Ad-	-	
		justing Arm Set Screw	03	
11481	851	Lifting Presser Bar Rock Shaft		
		Bracket		230
2002	853	Lifting Presser Bar Rock Shaft		
		Bracket Dowel Pin (lower)	02	
4389	853	Lifting Presser Bar Rock Shaft	60	
169	e 901	Bracket Dowel Pin (upper) Lifting Presser Bar Rock Shaft	02	
1401	5 901	Bracket Screw	06	
11484	852	Lifting Presser Bar Rock Shaft Crank		
11101	000	with 453c and 1850	75	228
2117	890	Lifting Presser Bar Rock Shaft Crank		
		Pin	01	23
1850	9 0 0	Lifting Presser Bar Rock Shaft Crank		
		Roller and Stud	25	
458	o 899	Lifting Presser Bar Rock Shaft Crank		
11486	050	Set Screw.	02	
11480	850	Lifting Presser Bar Rock Shaft Ec- centric Strap with two each 141		
		and 1528		232
141	901	Lifting Presser Bar Rock Shaft Ec-		
	•••-	centric Strap Adjusting Screw	04	
1528	903	Lifting Presser Bar Rock Shaft Ec-		
		centric Shaft Adjusting Screw Nut		-
608	900	Lifting Presser Bar Rock Shaft Ec-		
		centric Strap Hinge Screw	15	
1518	890	Lifting Presser Bar Rock Shaft Ec-		
11487	858	centric Strap Hinge Screw Nut Lifting Presser Bar Rock Shaft Ec-	04	. –
11407	000	centric Strap Hinge Screw Slide	10	234
11488	853	Lifting Presser Bar Rock Shaft Ec-		201
11100	000	centric Strap Hinge Screw Slide		
		Washer.		288
258	d 899	Lifting Presser Bar Screw Bushing	20	_
11489	-	" " Sleeve (lower)		
11490		" " " " (upper)	75	_
11491		" " with 11492		219
11492	853	Lifting Presser Bar Sleeve (upper) Cap		
11493	825	" " Spring (flat),		
11494	850	" " Bracket	50	
=				

		7	
No. Pl	ate		Old No.
138e 8	98 Lift	ing Presser Bar Spring Bracket	
	Sc	erew 05	
11495 8		ing Presser Bar Spring Bracket	
		hread Eyelet 05	223
190 8		ing Presser Bar Spring Bracket	
		hread Eyelet Screw	
		ing Presser Bar Spring Guide Pin 02	
	52 ''	T 000	235
	53 "	I Ш VI	
	01 "		
		dle Bar 1 00	85
	30 ''	Connecting mirk	238
566c 8		mige	
		rew 15	
1513 8		dle Bar Connecting Link Hinge	
		erew Nut 05	
11383 8		dle Bar Connecting Stud with	
		70 4450 1 25	86
445c 9		dle Bar Connecting Stud Set Scr. 03	
258n 8		Serew Busning	
11847 8	3 8 "	onanip with sid and ridds it	
11385 8	90 "	010	40
24 5 8	99 **	" Set Screw 03	
11497		Cup	
11917	"	" Cover 25	
9084 8	89 **	" " Hinge Pin 02	
2205 8	87 "	" " Latch Spring 04	296
207 9	01 "	" " " " Screw 02	
13 50 8		" Screw 05	
11919 8	88 ''	" Thread Eyelet 05	_
89 53 —		or Wax Stripper (felt) 08	297
5480 8	87 🦚	Washer (Steer)	
		r 11497 01	
11918 8		or Wax Stripper Washer (steel)	•:
		r 11917 03	
		or Wax Stripper Washer Screw 02	
11921 8		Cup complete, Nos. 2205, 5480,	
		84,11497, 11917, 11918, 11919, two	
		53 and three 207 1 25	
-		llating Rock Shaft (steel) 1 75	
	41	" " " Hinge Pin 75	256
1508 8	90	" " " Nut 06	
622 0 8	99	" " " " Ser.	
		earing 15	
1508 8		llating Rock Shaft Hinge Pin	
		rew Bearing Nut	
		llating Rock Shaft Oil Pad 01	
11842 —	 ,	IIOTI WITH	
		2c, 11165, 11898 and two 1508 2 75	
11850 8	25 Osci	llating Shaft 1 25	
	87	" " Collar with two 4580 10	854

And a second second

an Levin

17.3

Ť

.

•

	. 8		
No. Plat		Fach	Old No.
458c 899		03	
11848	" " Crank	30	
11849 830	Olankii (Chankii (Cha		
11045 000	4580, 1513 and 1885	75	
2117 890	Oscillating Shaft Crank Pin	01	23
1885 900	Ç	01	20
1000 500	Screw Stud	40	
1513 890	Oscillating Shaft Crank Roller and	-10	
1010 000	Screw Stud Nut.	05	
190 899	Oscillating Shaft Crank Roller Cap	00	
100 000	Screw	03	
5968 887	Oscillating Shaft Crank Roller Cap	00	
0000 001	Screw Washer	02	
453o 899	Oscillating Shaft Crank Set Screw	02	
609D 902	Pressure Regulating Thumb Screw	45	
11851 833	Shuttle (cylinder), 8-in. diam., with		
11051 000	11910		_
11910 833	Shuttle Bobbin (solid and hardened).	25	
11852 833	" Cylinder	2 50	
8961 833	" " Hinge Pin	02	63
11853 833	" " Latch	15	
12002 833	··· ·· Pin	01	
11854 833	" " " Spring	03	
590E 901	" " Screw.	02	
11856 830	" Driver with 453c	1 75	
2117 890	" " Pin	01	23
4530 899	" Set Screw.	02	
11855 833	** Frame	2 75	
11832 830	" Race Back	1 00	
11833 889	" " Dowel Pin	01	
11834 830	" " Spring	25	
32p 901	" " " Screw	15	
11885 —	" " Body	2 75	
11837 825	" " Frame with 11838	2 00	
11838 889	" " Frame Position Pin	03	
11886 825	" " complete, Nos. 32D,		
	11832, 11834, 11835 and two 11883.	4 00	
135d 899	Shuttle Race Screw	05	
11500 851	" " Slide (back)	50	
180 901	a a serew	03	
11418 828	" " " (front)	35	818
7730 901	" Tension Regulating Screw	05	—
8964 833	" " Spring	40	360
115 02 851	Tension Bracket and Vibrating		
	Presser Bar Cap with 11424	1 50	241
145 899	Tension Bracket and Vibrating		
	Presser Bar Cap Screw (right)	04	
159 899	Tension Bracket and Vibrating		
	Presser Bar Cap Screw (left)	03	
1560 903	Tension Regulating Thumb Nut	04	

	9		
No. Plate	Name	Each.	Old No.
8905 887	Tension Regulating Thumb Nut		
	Washer	01	361
607D 902	Tension Screw Stud	30	
122D 901	" " Clamp Screw	05	
8791 888	" Spring	10	
11423 888	" Friction Washer (steel)	03	75
8879 887	" " (felt) Old		
	No. 171, No. 5 Machine	01	
11044 897	Tension Wheel	75	
11501	" (wheel) complete, Nos. 1220,		
	607p, 1560, 8791, 8905, 9525, 11044,		
	11423, 11502, 11506, 11936, 11937		
	and two each 199 and 8879	3 25	
11424 888	Thread Eyelet for 11502	03	
11950 888	·· ·· ·· 11503	05	_
2102 888	" Retainer Disc	05	84
1560 903	" " Regulating Thumb		
	Nut	04	
89 05 887	Thread Retainer Regulating Thumb		
	Nut Washer	01	361
606p 902	Thread Retainer Screw Stud	15	_
2103 888	" " Spring	03	85
11503	" " complete, Nos. 606D,		
	1560, 2103, 8905 and two 2102	35	
11505 851	Thread Take-up Cam with 4340	5 00	242
8873 887	· · · · Pin	05	81
434 0 899	" " Set Screw	04	
11844	" " Lever	$1\ 20$	
11845 837	" " 11844 with 1518		
	and 1845	1 50	321
567d 898	Thread Take-up Lever Hinge Screw.	15	
184 5 899	" " Roller and	00	
1510 000	Screw Stud	30	
1518 890	Thread Take-up Lever Roller and	~ ~ ~	
11500 050	Screw Stud Nut	04	A /9
11506 853	Thread Take-up Spring " Regulator	08	24 3
11936 852	Plate	15	
190 899	Thread Take-up Spring Regulator	.0	
100 000	Plate Screw	03	
11937 853	Thread Take-up Spring Staple	10	
122p 901	" " Screw,	05	
9525 889	45 14 45 44 14	•••	
0000 000	Washer	01	
11432	Throat Plate Body	75	
11434 888	" " Needle Plate (round		
	needle hole)	20	831
11435 888	Thront Plate Needle Plate (oblong		
	needle hole)	25	332
219 9 01	Throat Plate Needle Plate Screw	02	
11433 874	" " 11432 with 219 and 11434		
	or 11435	1 00	329

+ *

		10		
No. P	late	Name	Each.	Old No.
381 d	899	Throat Plate Screw	06	
11508	850	Vibrating Presser Bar	1 00	247
	853	" " Cushion (raw-		
11000		hide)	01	252
233 р	901	Vibrating Presser Bar Cushion Screw	02	
11510	850	······································	2 00	248
145	899			
		Adjusting Screw	04	
164 d	899	Vibrating Presser Bar Hinge Cap Scr.	04	
	890			
••••		Washer	06	90
11512	851	Vibrating Presser Bar Spring	10	251
11939	852	··· ·· ·· ·· Adjust-		
		ing Staple	05	-
190	899	Vibrating Presser Bar Spring Adjust-		
		ing Staple Screw	03	
223	899	Vibrating Presser Bar Spring Screw,	02	
11518	852	" " Foot	75	253
	899	" " Screw	03	

ACCESSORIES.

.

No.	Plate.	Name. Each.	Old No.
		oner min ig in spons	570 1.&A
25 958		" Spout, 4 ¹ / ₂ -in 04	571"
26026	895		898''
11831	895	" " 5-in. blade 20	
8908	894	Wrench for No. 854 10	351
8909	894	" " 1513 and 1518 15	352
8910	894	" " " 611 " 1508 25	

SINCER DRIVING ATTACHMENT.

No. Pla	te.	Name.	Each.	Old No.
11438 8)6 Bala	nce Wheel with two 354c	3 75	190
8873 88	37 "	•• Pin	05	81
3540 89	99	" Set Screw	06	
8984 82	87 Brak	e Block (wood)	05	198
9D 8	98 "	" Screw	20	
11439	– Fric	tion Pulley	2 00	191
11440 89	96 ''			
11441 84	19 ''	" Centre Plug	25	193
11442 89	96 "	Washer	. 10	192
401e 89	<u>)</u> 9 "	" Screw	02	
11443 8	96 Leve	er	1 25	194
11444 8	96 **	Bracket		196
497E 90		" Bolt, 11x1-in., with 1522	2 05	
1522 90)3 "	" " Nut	02	
135D 89	99	" Screw	. 05	_

No.	Plate	Name	Each.	Old No.
8991		Lever Bracket Washer	06	197
000-		" Spring	40	195
8992		Shaft Driving Pulley (sectional), 10-in.		
11864		diam., 1 ¹ / ₄ -in. face, with two 5970,		
		Old No. 294, P. T. F	75	202
		Shaft Driving Pulley Clamping Scr.,	08	
	e 900	Shaft Driving Fulley Clamping Ser a	30	
2875		Treadle	05	
2876		" Connecting Rod (lower)	05	
2877		" " (upper)	00	
9079	895	" Clamp with	10	201
		354c, Old No. 75, P. T. F	12	201
854	c 899	Treadle Connecting Rod Clamp Ser.,		
		Old No. 294, P. T. F	06	-
2988	895	Treadle Connection, Nos. 2876, 2877		
		and 9079	22	
2878	896	Treadle Stand	15	
9082	890	" Cotter Pin	01	72P.T.F
		· 2875 with 2878 and 9082	45	
		" complete, Nos. 2988 & 12186	65	
	, ;	Singer Driving Attachment complete,		
11100	,	Nos. 9D, 135D, 8873, 8984, 8991,		
		8992, 11438, 11440, 11442, 11443,		
		11444, 11864, 15018, two 497E and		
		four 401E	10 00	156P.T.F
		LUUL TOLLS		

11

OBSOLETE PARTS.

FOR

7-9 MACHINE.

No. Plate	(TENIC:	Old No
* 11474	Arm)
19649		
	Lifting Presser Bar Rock Shaft Bracket Dowel Pin	
11498	Oil Cup complete, use 11921 1 2	<u>5 </u>
11499	Presser Bar Lifting Link, use 11907 . 76	5 240
	Thread Take-up Spring Regulator Plate 10) 244
11511 858	Vibrating Presser Bar Hinge Bracket Thread Eyelet	5 250

.

ক্ত

PARTS COMPLETE FOR

7-25 MACHINE.

DROP FEED, ALTERNATING PRESSER, CYLINDER SHUTTLE 4 INCHES IN DIAMETER, FOR TENTS, TARPAULINS, SAILS AND OTHER HEAVY WORK,—BELT SHIFTER

No Plate.	Name.	Each.	Old No.
* 19502	Arm		_
8702 887	" Dowel Pin		3
872e 900	" Screw		_
11878 838	" Shaft		_
11354 830	" " Bushing		5
437o 899	" " Set Screw		_
11913 825	' Side Cover		
65р 899	" " " Screw		
8708 827	" Spool Pin	. 05	72
11356 896	Balance Wheel with two 354c		6
354o 899	" " Set Screw		
	NoteIf Machine is used on Foo		
Р	ower Stand, use No. 11358, Balance		
	Wheel (two-speed) with two 354c, Old		
	lo. 8, \$2.50		
	,		
* 11922	Bed		
	root bracket (left)		
11860 894	(right)		_
507в 898 1515—890	DOIL WIGH 1010		_
	Nut		
670E 862 11863 825	From Dearing Oramping serew		-
	Crank Connecting Rod		206
* 11364	Cap		
145E 899	DCLEM .		
5650 898 1513 890	" " Hinge Scr		
1513 890 11365 828		• • •	-
	Feed Bar		25
307c 898 1513 890	DUIEW CEIME		_
	14 (10)		
11367 830 4450 900	Oant with two 1400		12
11368 830	Det Detew		16
5650 898	Connecting milk		10
1513 890	" " Hinge Screw.	• • •	
11925	" Dog		-
11925 166D 899	" " Screw		_
11370 825	" Forked Connection		207
5650 898	" " " Hinge Screv		
1513 890			
1410 090	Nut	. 05	_
11971 825	Feed Lifting Rock Shaft	. 1 40	31
11872	" " " " 11371 wit		
0.~	11874		29

7

.

	18		
No. Plate	Name E	ach.	Old No.
11374 830	Feed Lifting Rock Shaft Crank with		
	4580 and 1861	95	
2117 890	Feed Lifting Rock Shaft Crank Pin.	01	23
1861 862	" " Roller	_	
	and Stud.	85	_
453c 899	Feed Lifting Rock Shaft Crank Set		
	Screw	02	_
564o 898	Feed Lifting Rock Shaft Scr. Centre	12	
1508 890	Nut	06	
11375 830	Feed Regulator	60	909
568£ 898	" " Hinge Screw	15	208
254p 902	" " Thumb Screw	40	
11376 825		40 140	
11877		2 00 S	21▲ 20
11379 893	" " Crank with 4530	60 °	20 22
2117 890	• • • • • Pin		28 23
453c 899	" " Set Screw	01	23
4350 898 5640 898	" " Screw Centre	02 12	
1508 890	" " " " Nut	12	
26176 847	Guide	40	
885D 902	" Thumb Screw	40 45	
11926 842	Lifting Presser Bar		
11476 850	" "Bell Crank	1 775	226
166p 899	" " " Hinge	1 10	220
1000 000	Cap Screw	07	
1851 900	Lifting Presser Bar Bell Crank Lift-		
	ing Roller Screw 610p and Nut 1518	35	
610р 901	Lifting Presser Bar Bell Crank Lift-		
	ing Roller Screw	12	
1518 890	Lifting Presser Bar Bell Crank Lift-		
	ing Roller Screw Nut	04	
2718 897	Lifting Presser Bar Bell Crank Lift-		
	ing Roller Screw Nut Washer	01	809
11478 850	Lifting Presser Bar Bracket with two		
	145	1 25	225
145 899	Lifting Presser Bar Bracket Clamp		
	Screw	04	. —
11908	Lifting Presser Bar Lifter	1 00	
11909 830	"" " " 11908 with		
	8761 and 8763	1 25	
8760 888	Lifting Presser Bar Lifter Friction		
	Washer	08	
16D 899	Lifting Presser Bar Lifter Hinge Scr.	20	
8761 890	500p 1 m	02	
11907 842	Direit, Mith	75	i
166 D 899	Screw	0	7
8763 890	Lifting Presser Bar Lifting Link	.	
0100 000	Hinge Stud	2	5 152
7958 890	Lifting Presser Bar Lifting Link	41	· 192
•••••0 000	Hinge Stud Pin	0	1 153
			100

No.	Plate	Name Each	, Old No.
8765	890	Lifting Presser Bar Lifting Link	
0,00	000	Hinge Stud Washer 04	154
258	D 899	Lifting Presser Bar Screw Bushing. 20)
11479	852	" " Rock Shaft 26	5 227
11480	850	Ad-	
11,000	000	justing Arm with 190 1 00	229
2117	890	Lifting Presser Bar Rock Shaft Ad-	20
		justing Arm Pin	23
190	899	Lifting Presser Bar Rock Shaft Ad-	
		justing Arm Set Screw	
11481	851	Lifting Presser Bar Rock Shaft	000
		Bracket 1 50) 230
2002	853	Lifting Presser Bar Rock Shaft	
		Bracket Dowel Pin (lower) 09	
4389	853	Lifting Presser Bar Rock Shaft	
		Bracket Dowel Pin (upper) 09	s
123	е 901	Lifting Presser Bar Rock Shaft	
		Bracket Screw) —
11484	852	Lifting Presser Bar Rock Shaft	5 228
		Crank with 4530 and 1850) 220
2117	890	Lifting Presser Bar Rock Shaft	i 23
		Crank Pin 0	L 20
1850	900	Lifting Presser Bar Rock Shaft	-
		Crank Roller and Stud) –
453	o 899	Lifting Presser Bar Rock Shaft	
		Grank Bet Berew	·
11486	850	Lifting Presser Bar Rock Shaft	
		Eccentric Strap with two each 141) 282
		and 1020.	,
141	901	Lifting Presser Bar Rock Shaft Eccentric Strap Adjusting Screw. 0	4
		10 101_aft	-
1528	903	Lifting Presser Bar Rock Shart Eccentric Strap Adjusting Scr. Nut 0	s —
			-
608	900	Lifting Presser Bar Rock Shall Eccentric Strap Hinge Screw 1	5
		Lifting Presser Bar Rock Shaft	-
1518	890	Lifting Presser Bar Rock Shaft Eccentric Strap Ilinge Screw Nut. 0	4 -
			-
11487	853	Lifting Presser Bar Rock Shart Eccentric Strap Hinge Screw Slide 1	0 234
11488	3 853	Lifting Presser Bar Rock Shall Eccentric Strap Hinge Screw Slide	
		Washer 1	0 233
	050	Lifting Presser Bar Sleeve (lower) 1 0	0 218
11489		" " " (upper) 7	5
11490		44 67 76 15 18	
1149		with 11492 1 0	0 219
1149	853	Lifting Presser Bar Sleeve (upper)	
11100		Can	5 220
1149	3 825	Lifting Presser Bar Spring (flat)	0 221
1149		" " " Bracket 5	i0 222
	3e 898	66 65 66 66 66 F	5
		Screw C	

11495 S52 Lifting Presser Bar Spring Bracket 05 223 190 899 Lifting Presser Bar Spring Bracket 03 - 2002 853 Lifting Presser Bar Spring Guide Pin 02 - 11927 860 " Foot 125 - 2049 853 " " Pin 01 - 211 901 " " Set Screw 02 - 11928 842 Needle Bar 100 - - 11 100 - 11881 880 " " Connecting Link 80 238 5660 808 " " " Hinge Screw Nut. 05 - - 125 36 4450 000 Needle Bar Connecting Stud With two - - - 1847 88 " Clamp with 245 and 11385 - - - 11847 88 - 11847 88 - 11847 88 - - - 11847 89 "	No.	Plate	Name E	ach.	Old No.
Thread Eyelet 05 223 190 899 Lifting Presser Bar Spring Bracket 03					
190 899 Lifting Presser Bar Spring Bracket Thread Eyelet Screw	11:100	004	Thread Evelet	05	223
Thread Eyelet Screw. 03 — 2002 853 Lifting Presser Bar Spring Guide Pin 02 — 11927 860 " Foot	190	899	Lifting Presser Bar Spring Bracket		
2002 853 Lifting Presser Bar Spring Guide Pin 02			Thread Eyelet Screw	03	_
11927 860 ""Foot	2002	853		02	-
2049 853 """ Pin. 01 211 901 """ Set Screw. 02 11928 842 Needle Bar 100 11881 830 """ Connecting Link 80 238 5660 898 """ "Hinge 1513 890 Needle Bar Connecting Link Hinge 11383 887 Needle Bar Connecting Stud with two 4450 900 Needle Bar Connecting Stud Set Scr. 03 258b 899 "" Serew Bushing			" " Foot	1 25	
211 901 """ "Set Screw		853	" " Pin	01	
11928 842 Needle Bar 1 00 11881 830 " " Connecting Link 80 238 5060 898 " " " " " " 100 11381 830 " " " " " " " 1138 238 5060 898 " " Connecting Link Hinge 5 11383 887 Needle Bar Connecting Stud with two 4450 125 36 4450 00 Needle Bar Connecting Stud Set Scr. 03 11847 888 " Clamp with 245 and 11385 75 11385 890 " " Serew Mushing		901	" " Set Screw	02	
11881 830 """ Connecting Link 80 238 5660 808 """" Hinge 15 1513 890 Needle Bar Connecting Link Hinge 05 1538 887 Needle Bar Connecting Stud with two 4450 125 36 4450 900 Needle Bar Connecting Stud Set Scr. 03 2580 899 """ Screw Bushing		842	Needle Bar	1 00	
5660 898 """"" Hinge Screw Screw 15 1513 890 Needle Bar Connecting Link Hinge 05 11383 887 Needle Bar Connecting Stud with two 4450 4450 900 Needle Bar Connecting Stud Set Scr. 03 268b 899 """ Screw Bushing 20 11885 890 """ Gib 15 40 245 899 """ Gib 15 40 245 899 """ Gib 80 11885 890 """ Cover 25 9084 889 """" Latch Spring 04 296 207 901 """ Cover 02 13bs 890 """ "" " Cover 03 13bs 890 """ " Latch Spring 04 296 207 901 "" " Screw 05 11919 888 "" Thread Eyelet 05 8953 " Thread Eyelet 04 </td <td></td> <td>830</td> <td>" " Connecting Link</td> <td>80</td> <td>238</td>		830	" " Connecting Link	80	238
1513 890 Needle Bar Connecting Link Hinge Screw Nut. 05 11383 887 Needle Bar Connecting Stud with two 4450 1 25 36 4450 900 Needle Bar Connecting Stud Set Ser. 03 268n 899 " "Screw Bushing. 20 11847 898 " Clamp with 245 and 11385 75 11385 890 " "Gib		o 898	" " Hinge		
Screw Nut. 05 11383 887 Needle Bar Connecting Stud with two 4450. 4450. 125 36 4450. 900 Needle Bar Connecting Stud Set Scr. 03 258D 899 " "Screw Bushing				15	
11383 887 Needle Bar Connecting Stud with two 4450 125 36 4450 900 Needle Bar Connecting Stud Set Ser. 03 258b 899 "Screw Bushing	1513	890			
4450 1 25 36 4450 00 Needle Bar Connecting Stud Set Ser. 03 268D 899 " "Screw Bushing			Screw Nut.	05	
4450 900 Needle Bar Connecting Stud Set Scr. 03 258b 899 "Screw Bushing	11383	887			
258b 899 " Serew Bushing			445o,		
11847 888 "Clamp with 245 and 11385	445	a 900			
11385 890 " " Gib 15 40 245 899 " " Set Screw	258	в 899			
11497 — Oil Cup. 90 $*$ ** Set Screw 03 $$ 11497 — Oil Cup. 80 $$ 25 $$ 9084 889 " " ** Cover. 25 $$ 2005 887 " " Latch Spring 02 $$ 205 887 " " Latch Spring 04 296 207 901 " " " Latch Spring 04 296 207 901 " " " Screw. 02 $$ 135b 899 " " " Latch Spring 04 296 207 901 " " Thread Eyelet. 05 $$ 3853 $$ 3853 $$ 397 5480 887 " " " Washer (steel), 01 $$ 1918 888 Oil or Wax Stripper Washer Screw. 02 $ 11921$ 825 " Cup complete, Nos. 2205, 5480, 9084 , $11497, 11917, 11918, 11919, two 8953 and three 207. $	11847	888			
$\begin{array}{cccccccccccccccccccccccccccccccccccc$	11985	890			
$\begin{array}{cccccccccccccccccccccccccccccccccccc$	245	899			
1911 — """" Hinge Pin	11497		Oil Cup		
3054° 305° 305° 1101° 11010° 1101° <td>11917</td> <td></td> <td></td> <td></td> <td></td>	11917				
200 337 """"""""""""""""""""""""""""""""""""	9084	889	.,	-	
1350 899 " " Screw	2205	887		-	
11919 888 " Thread Eyelet	207	901		-	-
11919 680 110113 03 297 $8953 - \dots$ or Wax Stripper (felt) 03 297 5460 887 " " " Wax Stripper (felt) 01 - 11918 888 Oil or Wax Stripper Washer (steel), for 11917 01 - 11918 888 Oil or Wax Stripper Washer (steel), for 11917 03 - 207 901 Oil or Wax Stripper Washer Screw. 02 - 11921 825 " Cup complete, Nos. 2205, 5480, 9084, 11497, 11917, 11918, 11919, two 8953 and three 207 125 - 11841 827 Oscillating Rock Shaft (steel) 175 11398 827 " " " " Hinge Pin, 75 256 1508 890 " " " " Hinge Pin, 75 256 1508 890 15 - 1508 890 " " " " Hinge Pin, 75 256 1508 890 " " " Scr - 1508 890 15 - 1508 890 01 - 1508 89	135	р 899			
5480 887 """ Washer (steel), for 11497 01 11918 888 Oil or Wax Stripper Washer (steel), for 11917 03 - 207 901 Oil or Wax Stripper Washer Screw. 02 - 11928 825 " Cup complete, Nos. 2205, 5480, 9084, 11497, 11917, 11918, 11919, two 8953 and three 207 02 - 11841 827 Oscillating Rock Shaft (steel) 1 25 - 11898 827 " " " " " " Nut 06 - - 11398 827 " " " " " " Scr Bearing	11919	888	" " Thread Eyelet		
9480 887 for 11497 01 - 11918 888 Oil or Wax Stripper Washer (steel), for 11917 03 - 207 901 Oil or Wax Stripper Washer Screw. 02 - 11921 825 " Cup complete, Nos. 2205, 5480, 9084, 11497, 11917, 11918, 11919, two 8953 and three 207. 1 25 11841 827 Oscillating Rock Shaft (steel). 1 75 - 11398 827 " " " " Hinge Pin 75 256 1508 800 - 1508 800 " " " " " Nut 06 - - 6220 809 - - 1508 890 Oscillating Rock Shaft Hinge Pin Screw Bearing Nut. 06 - 11165 897 Oscillating Rock Shaft Oil Pad. 01 - 11842 " " " 11841 with - - 6220, 11165, 11398 and two 1508. 2 75 - - 11393 887 " " " Collar with two 4530 10 854 4530 899 " " " " Set Screw 02 -	8953	;	" or Wax Stripper (felt)	08	3 297
11918 888. Oil or Wax Stripper Washer (steel), for 11917 03 207 901 Oil or Wax Stripper Washer Screw. 02 11921 825 " Cup complete, Nos. 2205, 5480, 9084, 11497, 11917, 11918, 11919, two 8953 and three 207	5480	887	it it is it	0	1 _
$\begin{array}{cccccccccccccccccccccccccccccccccccc$			$10r 11497 \dots Washer (steel)$	v	L —
207 901 Oil or Wax Stripper Washer Screw 02 - 11921 825 " Cup complete, Nos. 2205, 5480, 9084, 11497, 11917, 11918, 11919, two 8953 and three 207	11918	888	. Ull or wax sumper wasner (seer),	0	a
207 501 Off off (Ar War Support Mark 2015, 5480, 9084, 11497, 11917, 11918, 11919, two 11921 825 "Cup complete, Nos. 2205, 5480, 9084, 11497, 11917, 11918, 11919, two 8953 and three 207			tor 11917 Washer Screw		-
$\begin{array}{c ccccccccccccccccccccccccccccccccccc$				v	~
$\begin{array}{cccccccccccccccccccccccccccccccccccc$	11921	825			
11841 827 Oscillating Rock Shaft (steel)			9084, 11497, 11911, 11910, 11010, 000	1 2	5 —
11398 827 """"" Hinge Pin, 75 256 1508 890 """"""""""""""""""""""""""""""""""""		0.00	Oscillating Rock Shaft (steel)		
1508 890 <t< td=""><td></td><td></td><td>" " " Hinge Pin</td><td><u></u>7</td><td>-</td></t<>			" " " Hinge Pin	<u></u> 7	-
1006 6220 899 """"""""""""""""""""""""""""""""""""		• • •	· · · · · · · · · · · · · · · · · · ·		-
b220 599 Bearing					•
1508 890 Oscillating Rock Shaft Hinge Pin Screw Bearing Nut	62	20 099			5 —
Screw Bearing Nut	150	890	Oscillating Rock Shaft Hinge Pin	L	
11165 897 Oscillating Rock Shaft Oil Pad 01 11842 " " 11841 with 6220, 11165, 11398 and two 1508 2 75 11929 Oscillating Shaft 1 25 11393 887 " " Collar with two 4530 10 4530 899 " " " Set Screw 02	1000	, 0.00	Screw Bearing Nut	. 0	6 8
11842	1116	5 897	Oscillating Rock Shaft Oil Pad	. ()1
6220, 11165, 11398 and two 1508 2 75 11929 — Oscillating Shaft				L	
11929 Oscillating Shaft	1101		6220, 11165, 11398 and two 1508	2 7	15 —
11393 887 " Collar with two 4580 10 854 4580 899 " " Set Screw 02	1192	9	Oscillating Shaft	. 1 2	35
4580 899 " " Set Screw 02			11 (1 11) 1	l0 854
	_) " " Set Serew		-
				. 1	30

•7

No. Pla	e Name	Each.	Old No.
11981 —	- Oscillating Shaft Crank 11930 with		
	453c, 1513 and 1885	75	
2117 89	8	01	28
1885 90		40	
1513 89	Screw Stud 0 Oscillating Shaft Crank Roller and	40	
1019 08	Screw Stud Nut	05	
190 89		00	
100 00	Screw	08	
5968 887	Oscillating Shaft Crank Roller Cap	00	
0000 001	Screw Washer	02	
453c 89		02	
609p 90	D	45	
8774	0 0		
	16901	5 00	
16901 88		50	
8776 88	3 " Cylinder	5 50	
8777 88	3 '' '' Hinge Pin	10	
8778 88	3 ** ** Latch Spring	25	
330 d 88	8 '' '' Screw	03	
11982 88	2 '' Driver with 4370	2 00	
8873 88	7 " " Pin	05	81
4370 88	9 " " Set Screw	04	
8779 88	8 " Frame	725	
11988 88	* " Race	4 00	
11934 88		1 00	
164D 89	9 " " Screw	04	
11500 85	1 " " Slide (back)	50	
180 90		08	
11418 82		35	318
588 88	8 " Tension Regulating Screw	05	
8780 88	8 " " Spring	75	
11502 85	l Tension Bracket and Vibrating Presser		
	Bar Cap with 11424	$1 \ 50$	241
145 89	9 Tension Bracket and Vibrating Presser		
	Bar Cap Screw (right)	04	
159 89	For Tension Bracket and Vibrating Presser		
	Bar Cap Screw (left)	03	
15 60 90		04	
8905 88		61	0.01
	Washer	01	861
607d 90		80 05	
122D 90	Coloring Services	10	
8791 88	5	03	75
11423 88	FILCHOIL WASHEL (SECCI)	00	10
8879 88		01	
11044 00	No. 171, No. 5 Machine.	01 75	
11044 89	· · · ·	10	
11501			
,	607D, 1560, 8791, 8905, 9525, 11044,		
	11423, 11424, 11502, 11506, 11936, 11987 and two each 190 and 8879	8 95	
	rised and two each iso and optar.	0 40	

	17		
No. Plate	Name	Eesh	Old No.
11424 888		CACH. 03	UIU NØ,
11950 888	" " " 11508	05	
2102 888	" Retainer Disc	05	84
1560 903	" " Regulating Thumb	00	04
	Nut	04	
8905 887	Thread Retainer Regulating Thumb	• •	
	Nut Washer	01	361
606р 902	Thread Retainer Screw Stud	15	
2103 888	" Spring	03	85
11508	" " complete, 606p, 1560.		•••
	2103, 8905 and two 2102	35	_
11505 851	Thread Take-up Cam with 4340	5 00	242
8873 887	" " " Pin	05	81
434a 899	" Set Screw.	04	
11935 882	" " Lever with 1518 and		
567 D 898	and 1845	1 50	—
	Thread Take-up Lever Hinge Screw.	15	
1845 899	Roller and Scr.		
1518 890	Thread Take-up Lever Roller and	30	—
	Screw Stud Nut		
11506 853	Throud Tako un Gastan	04	
11936 852	" " Regulator Plate	08	243
190 899		15	—
	Screw	03	
11937 853	Thread Take-up Spring Staple	10	
122D 901	G G G G G G G G G G G G G G G G G G G	05	
9525 889	41 PL 64 16 18	00	_
44400	Washer	01	
11432	Throat Plate Body	75	
11484 888	" " Needle Plate (round		
44405	needle hole)	20	331
11435 888	Throat Plate Needle Plate (oblong		
	needle hole)	25	882
219 901	Throat Plate Needle Plate Screw	02	-
11438 874	1432 with 910 and 11494		
381p 899	or 11435 1	00	829
11938 882	Throat Plate Screw.	06	
11509 853	Vibrating Presser Bar 1	00	
	hide) Cusmon (raw-	•	_
233р 901	Vibrating Presser Bar Cushion Screw	01	252
11510 850	" " Hinge Bracket 2	02	
145 899		00	248
	Adjusting Screw	04	
164D 899	ibrating Presser Bar Hinge Can Scr	04	
8800 890	** ** ** ** **	~1	_
11512 851 1	Washer	06	90
11512 851 T 11939 852	Vibrating Presser Bar Spring	10 ;	351
A1000 002	" " Adjusting		
		05	-

			1	8				
Na.	Plate		Na	me			Each.	Cld No.
190	899	Vibrating	Presser	Bar S	pring Adju	ıst-		
	000						03	
228	899	Vibrating	Presset	Bar S	Spring Scre	w.	02	
11518		4101000-B	+1				75	253
191	899	"			Screw	• • •	03	

ACCESSORIES.

No.	Piate.	Name.	Each.	Old No
25957		Oiler with 4½-in. spout	12	5704.84
25958		" Spout, 4½-in	04	571 "
26026		Screw Driver		393 ''
11831	895	" " 5-in. blade		-
8908	894	Wrench for 854	. 10	851
8909	894	" " 1518 and 1518	. 15	352
8910	894	·· ·· 611 ·· 1508	. 25	-

BELT SHIFTER PARTS.

No. Plate.	Name. E	ach. O	ld No.
11446 890	Cord Eyelet	04	106
11447 874	" Pulley	35	107
567p 898	" "Screw	15	
	Foot Lever	15	
5669	" " Bracket	10	
6439	" " Chain (length 36 to 45		
0400	inches	20	
τ.		a	
In c	ordering No. 6439, state length require	u.	
5671 897	Foot Lever Hinge Pin	01	
5672 895	" " Lifting Spring	08	
5668 895	" " 5667 with 5669 and 5671.	40	
11940 896	Fork	75	
4340 899	" Set Screw	04	
11941 896	Frame with 8804 and two 4840	1 75	
8804 892	" Handle	30	101
11450 828	Guide Rod	30	108
2117 890	" " Pin	01	23
11943 896	Pulley (fast) with two 8540	1 10	
8540 899	" " Set Screw		
11944 896	" (loose)		
11459 897	" " Collar with two 4480.		98
4480 900	" " Set Screw		
1200 000			

	19		
No. Piate	Name	Each.	Old No.
11451 828	Slide Rod.	75	102
11453 887	" " Collar with two 4480	25	103
448c 900	" " Set Screw	03	
2117 890	" " Pin	01	28
11942 828	" " Spring	15	
11453 887	" " " Collar with two 4480	25	103
4480 900	" " Set Screw	03	
11945	Belt Shifter complete, Nos. 567D, 5668, 5672, 6489, 11446, 11447, 11450, 11451, 11459, 11940 to 11944,		
	two each 2117 and 11453	7 50	

OBSOLETE PARTS.

FOR

7-25 MACHINE.

No.	Plate.			Nam	0.		Each.	Old No.
			Raising	Block	(front)	••••	50	
11924		"		"	(back)	• • • • • • •	50	
1291	o 901		41	**	Screw	• • • • • • •	04	

BOBBIN WINDER (HAND) FOR MACHINE BED.

No.	Piate.	Name. E	ach.	Old No.
11755		Belt	05	
11756		" 11755 with 25028. Old No. 104,		
11,00		No. 11 Machine	05	+
25028	889	Belt Hook	01	371
20020 135D	000	Bobbin Winder Screw	- 05	
	858	Frame, Old No. 101, No. 11 Machine	50	
11758		Pulley " " 103, " " "	25	
11759	858	" Driving Wheel	50	366
11760	892	" " Handle	03	
8380	893	" " " Stud	10	
11762	893			
8382	887	Washer	01	
		Washer	••	
11761	859	Pulley Driving Wheel Handle com-	10	869
		plete, Nos. 8380, 8382 and 11762		867
11763	887	Pulley Driving Wheel Stud	10	
2269	889	4 44 44 14 Pin	01	153
11764	888	" " Washer	01	868
11765	858	Spindle, Old No. 102, No. 11 Mach	4 0	

No.	Plate	Name Each. Old No.
11754	855	Bobbin Winder complete, Nos. 2269,
		11756, 11758, 11759, 11760, 11761,
		11763, 11764 and 11765, Old No.
		100, No. 11 Machine 2 00 —
		1

t

BOBBIN WINDER (HAND) FOR WOOD TABLE.

_

No.	Plate.	Name. E	ach.	Old No.
11767		Belt	05	_
11768	<u></u>	" 11767 with 25028	05	370
25 028	889	" Hook	01	871
11769	892	Frame	40	863
11770	859	Pulley	15	365
11760	892	" Driving Wheel	50	866
8380	893	" " Handle	- 03	
11762	893	" " " Stud	10	_
8382	887	64 46 46 54		
		Washer.	01	—
11761	859	Pulley Driving Wheel Handle com-		
		plete, Nos. 8380, 8383 and 11762	10	369
11763	887	Pulley Driving Wheel Stud	10	867
2269	889	" " Stud Pin	01	158
11764	888	" " Washer.	01	368
11771	858	Spindle	50	364
11766	855	Bobbin Winder complete, Nos. 528E,		
		2269, 11760, 11761, 11763, 11764		
		and 11768 to 11771	2 00	862
528	e 859	Bobbin Winder Clamping Screw	20	·

BOBBIN WINDER FOR MACHINE ON FOOT POWER STAND.

_

No.	Plate.	Name.	Each.	Old No.
11758	891	Frame	45	145
284 0	899	" Thumb Screw	10	
2460	897	Friction Ring (rubber	02	143
11750	891	Spindle	20	141
2461	891	" Pulley	08	142
11752	891	Bobbin Winder complete, Nos. 164n,		
		284D, 2461, 8800, 11750 and 11758	75	144
164 D	899	Bobbin Winder Screw	04	_
8800	890	" " Washer	06	90

21

ROTARY TREADLE STAND.

No. Plate.	Name. Ea	.ch.	Old No.
25087	Band Wheel (two speed), 12-in. and		
	14-in., with 25088 8	00	258
8873 887	Band Wheel Pin	05	81
25088 892	" " Pitman Stud	10	259
25089 869	" " " Cotter Pin.	01	261
11743 889	" Washer	01	260
250 90 460	" " Shaft	75	262
25091 892	" " Crank with 355D		
	and 25088	75	268
8873 887	Band Wheel Shaft Crank Pin	05	81
355р 901	" " Set Screw	05	—
2 5088 892	" " Stud	10	259
25 089 869	" " Cotter	~ 4	
	Pin	01	261
11743 889	Band Wheel Shaft Crank Stud Washer	01	260
25013 ——	Belt, size ³ / ₈ -in., length 86 ¹ / ₂ -in., with	_	
	25030	75	
2503 0 890	Belt Hook	01	189
25093 460		50	264
5 34 e 898	" Bolt with 1510	03	
1510 890	" " Nut	01	_
25121	Drawer	30	265
25122	" Runner	05	266
25094 460		75	267
25095 460	Pitman	25	268
25096 892	Treadle	75	269
129 E 901	" Screw	04	
25097 460	•• Shaft 1	75	270
25098 897	" " Bushing	25	271
2509 1 892	" " Crank with 355p and		
	25088	75	268
8878 887	Treadle Shaft Crank Pin	05	81
855р 901	" " Set Screw	05	
25088 892	" " " Stud	10	259
2 5089 869	" " " " Cotter Pin.	01	261
11749 889	" " Washer	01	260
25099 897	" " Collar with 448c	25	272
448c 900	" " Set Screw	03	: —
25100	Stand Top (wood)	50	273
25207	" complete 18	5 00	257

Numerical List of Parts.

No,	P	late.	Name.	Each.	Old No
	9 D]	398	Brake Block Screw for 11436	20	
	60 (Lifting Presser Bar Lifter Hinge Scr.	20	
8	2D	901	Shuttle Race Back Spring Screw for		
-			No. 7-9 Machine	15	-
6	бр (899	Arm Side Cover Screw	15	_
	2D 9		Tension Screw Stud Clamp Screw	05	
	2D 9		Thread Take-up Spring Staple Screw	05	
	8E 9		Lifting Presser Bar Rock Shaft		
			Bracket Screw	06	
19	9D	901	Bed Raising Block Screw obsolete	,	
-			7-25 Machine	04	
19	9e !	001	Treadle Screw for 25207		
	ວັກ		Bobbin Winder Screw for 11754	05	
	5D		Lever Bracket Screw for 11436		
-		899	Oil Cup Screw		
		899	Shuttle Race Screw for No. 7-9 Mach.	05	
		898	Lifting Presser Bar Spring Bracket		
16	юЕ	090	Screw	05	
14		901	Lifting Presser Bar Rock Shaft Ec-		
16	FT.	801	centric Strap Adjusting Screw	. 04	
		899	Crank Connecting Rod Cap Screw	04	
			Lifting Presser Bar Bracket Clamp	, .	
14	15	899	Screw	. 04	
		000	Tension Bracket and Vibrating Presser		
14	15	899			
		000	Bar Cap Screw (right) Vibrating Presser Bar Hinge Bracke		
14	45	899			
	**	000	Adjusting Screw Tension Bracket and Vibrating Presses		
10	59	899			
			Bar Cap Screw (left).		
10	54D	899	Shuttle Race Ring Screw for No		
			7-25 Machine.		
-	-	899	Vibrating Presser Bar Hinge Cap Sci	. 04	
		899	Bobbin Winder Screw for 11752		
-	-	899	Feed Dog Screw		
10	66D	899	Lifting Presser Bar Bell Crank Hing		
			Cap Screw		_
1	66d	899	Lifting Presser Bar Lifting Link Cap		
			Screw		
	80	901	Shuttle Race Slide (back) Screw	. 08	
1	90	899	Lifting Presser Bar Rock Shaft Ad	-	
			justing Arm Set Screw	. 08	. –
1	90	899	Lifting Presser Bar Spring Bracke	t	
			Thread Eyelet Screw	. 08	
1	90	8 9 9	Oscillating Shaft Crank Roller Ca	р	
			Screw		
1	90	899	Thread Take-up Spring Regulato		
			Plate Screw.		•

	20		
No. Plate	Name	Each.	Old No.
190 899	Vibrating Presser Bar Spring Adjust-		
	ing Staple Screw	08	_
191 899	Vibrating Presser Foot Screw	03	
207 901	Oil Cup Cover Latch Spring Screw	02	_
207 901	" or Wax Stripper Washer Screw.	02	· –
211 901	Lifting Presser Foot Set Screw	02	
219 901	Throat Plate Needle Plate Screw	02	
223 899	Vibrating Presser Bar Spring Screw,	02	
283D 901	" " Cushion Ser	02	•
245 899	Needle Clamp Set Screw	03	_
2540 902	Feed Regulator Thumb Screw	40	
254D 902	Guide Screw for No. 7-9 Machine	40	
258p 899	Needle Bar Screw Bushing	20	
258D 899	Lifting Presser Bar Screw Bushing	20	
284D 899	Frame Thumb Screw for 11752	10	
307 0 898	Feed Bar Screw Centre	06	_
380p 883	Shuttle Cylinder Latch Spring Screw		
0000 400	for No. 7-25 Machine	03	
354 0 899	Balance Wheel Set Screw	06	_
854 899	Pulley (fast) Set Screw for 11948	06	
8540 899	Treadle Connecting Rod Clamp Scr.		
0010 000	for 9079	06	
355D 901	Treadle Shaft Crank Set Screw for		
0000 001	for 25091	05	
855p 901	Band Wheel Crank Set Screw for		
0000 001	25091	05	
381 p 899	Throat Plate Screw	- 06	
401E 899	Friction Washer Screw for 11436	02	
4340 899	Fork Set Screw for 11941	04	
4340 899	Thread Take-up Cam Set Screw	04	_
4370 899	Arm Shaft Bushing Set Screw	04	
437c 899	Shuttle Driver Set Screw	04	
4450 900	Feed Cam Set Screw	03	
4450 900	Needle Bar Connecting Stud Set Scr.	03	
448a 900	Pulley (loose) Collar Set Scr. for 11459	03	
448c 900	Slide Rod Collar Set Screw for 11453	03	_
448c 900	" " Spring Collar Set Screw		
4100 000	for 11458	03	_
448c 900	Treadle Shaft Collar Set Screw for	•	
9100 000	25099		_
453a 899	Feed Rock Shaft Crank Set Screw	02	_
4580 899	" Lifting Rock Shaft Crank Set	L .	
1000 000	Screw		
4530 899	Lifting Presser Bar Rock Shaft Crank		
1000 008	Set Screw	02	_
453o 899	Oscillating Shaft Collar Set Screw		
4580 899	" " Crank Set Screw	02	
4050 899 497e 900	Lever Bracket Bolt, 11-in. x 1-in., with		
THIE DOU	1522 for 11436		_
507e 898	Bed Foot Bracket Bolt with 1515		
0015 000			

*
۰.

:

ſ

4

	N1		
No. Plate		Each.	Old No.
528g 859	Bobbin Winder Clamping Screw for		
	11766	20	
584E 898	Brace Bolt with 1510 for 25207	03	·
564o 898	Feed Lifting Rock Shaft Scr. Centre	12	
5640 898	" Rock Shaft Screw Centre	12	
5650 898	Crank Connecting Rod Hinge Screw.	15	
5650 898	Feed " Link Hinge Serew.		
5650 898	" Forked Connection Hinge Screw.	15	
566o 898	Needle Bar Connecting Link Hinge	. 15	
0000 000			
F07- 000	Screw	15	
567D 898	Thread Take-up Lever Hinge Screw.	15	_
567d 898	Cord Pulley Screw for 11945	15	
568r 898	Feed Regulator Hinge Screw	15	
588 883	Shuttle Tension Regulating Screw for		
	No. 7-25 Machine	05	
590в 901	Shuttle Cylinder Latch Spring Screw		
	for No. 7-9 Machine	02	
597 0 900	Shaft Driving Pulley Clamping Scr.		
	for 11864	08	
606p 902	Thread Retainer Screw Stud	15	
607р 902	Tension Screw Stud	80	
608 900	Lifting Presser Bar Rock Shaft Ec-		
	centric Strap Hinge Screw	15	
609ъ 902	Pressure Regulating Thumb Screw.	45	
610D 901	Lifting Presser Bar Bell Crank Lift-	40	
0100 001	ing Roller Screw	12	
6220 899	Oscillating Rock Shaft Hinge Pin	14	
0220 088	0 0	15	
000-000	Screw Bearing	15	_
670r 862	Bed Front Bearing Clamping Screw.	06	
7730 901	Shuttle Tension Regulating Screw for		
	No. 7-9 Machine	05	
872r 900	Arm Screw	10	
885р 902	Guide Thumb Screw for No. 7-25		
	Machine	45	
15 0 8 890	Feed Lifting Rock Shaft Screw		
	Centre Nut	06	
1508 890	Feed Rock Shaft Screw Centre Nut.,	06	
1508 890	Oscillating Rock Shaft Hinge Pin Nut	06	
1508 890	" " " Ser.		
	Bearing Nut	06	
1 510 890	Brace Bolt Nut for 534c	01	
1513 890	Crank Connecting Rod Hinge Screw		
	Nut	05	
1513 890	Feed Bar Screw Centre Nut	05	
1513 890	" Connecting Link Hinge Screw		
	Nut	05	
1518 890	Feed Forked Connection Hinge Ser.		
	Nut	05	
1513 890	Needle Bar Connecting Link Hinge	••	
	Screw Nut.	05	
-	NOT IT IT IN	00	

	25						
	No.	Plate	Name	Each.	Old No.		
	1513	890	Oscillating Shaft Crank Roller and				
			Screw Stud Nut	05			
	1515	890	Bed Foot Bracket Bolt Nut	01			
	1518	890	Lifting Presser Bar Bell Crank Lift-				
		_	ing Roller Screw Nut	04			
	1518	890	Lifting Presser Bar Rock Shaft Ec-				
		000	eentric Strap Hinge Screw Nut	04			
	1518	890	Thread Take-up Lever Roller and				
	1500		Screw Stud Nut.	04			
	1522	903	Lever Bracket Bolt Nut for 497E	02			
	1528	903	Lifting Presser Bar Rock Shaft Eccen-	03			
	1560	903	tric Strap Adjusting Screw Nut Tension Regulating Thumb Nut	03			
	1560	903 903	Thread Retainer Regulating Thumb	04			
	1000	909	Nut	04			
	1845	899	Thread Take-up Lever Roller and	Ú.			
	1040	099	Serew Stud	30			
	1850	900	Lifting Presser Bar Rock Shaft Crank	00			
	1000	200	Roller and Stud	25			
	1851	900	Lifting Presser Bar Bell Crank Lift-				
	1001	000	ing Roller, Screw 610p and Nut				
			1518	35			
	1861	862	Feed Lifting Rock Shaft Crank Roller				
		002	and Stud	35			
	1885	900	Oscillating Shaft Crank Roller and				
	1000		Screw Stud	40			
	2002	853	Lifting Presser Bar Spring Guide Pin	02			
	2002	858	" " Rock Shaft				
		• / •	Bracket Dowel Pin (lower)	02			
	2049	853	Lifting Presser Foot Pin.	01			
	2102	888	Thread Retainer Disc	05	84		
	2103	888	" " Spring	03	85		
	2117	890	Feed Lifting Rock Shaft Crank Pin	01	23		
	2117	890	¹⁴ Rock Shaft Crank Pin	01	28		
	2117	890	Guide Rod Pin for 11945	01	23		
	2117	890	Lifting Presser Bar Rock Shaft Ad-				
			justing Arm Pin	01	23		
	2117	890	Lifting Presser Bar Rock Shaft Crank				
			Pin	01	23		
	2117	890	Oscillating Shaft Crank Pin	01	23		
	2117	890	Shuttle Driver Pin for No. 7-9 Mach.	01	23		
	2117	890	Slide Rod Pin for 11945	01	23		
	2205	887	Oil Cup Cover Latch Spring	04	296		
	2269	889	Bobbin Winder Pulley Driving Wheel				
			Stud Pin for 11754 and 11766	01	153		
1	2460	897	Bobbin Winder Friction Riug (rubber)				
		001	for 11752	02	143		
1	2461	891	Bobbin Winder Spindle Pulley for	00	110		
		<u></u>	11752	08	142		
	2718	897	Lifting Presser Bar Bell Crank Lift-	.	000		
			ing Roller Screw Nut Washer	01	809		

2*

		26			Ċ			27		
No.	Plate	Name E		Old No.		No.	Plate	Name	Each.	Old No
2875	896	Treadle for 12186	30			8804	892	Frame Handle for 11941	30	
2876		" Connecting Rod (lower) for				8873	887	Band Wheel Pin for 25207	05	
		2988	05			8873	887	Balance Wheel Pin for 11438, for		01
2877		Treadle Connecting Rod (upper) for						11436	05	81
		2988	05			8873	887	Band Wheel Shaft Crank Pin for		
2878	896	Treadle Stand for 12186	15			0010	00.	25207	05	81
2988	895	** Connection for 15018. Nos.				8873	887	Treadle Shaft Crank Pin for 25207	05	81
		2876, 2877 and 9079	22			8873		Shuttle Driver Pin. No. 7-25 Mach.	05	81
1389	853	Lifting Presser Bar Rock Shaft				8873		Thread Take-up Cam Pin	05	81
	-	Bracket Dowel Pin (upper)	02			8879		Tension Friction Washer (felt). Old		01
5480	887	Oil or Wax Stripper Washer (steel)			•	0010	001	No. 171, No. 5 Machine		
		for 11497	01		*	8905	887		01	_
5667		Foot Lever for 5668	15			0909	001	Tension Regulating Thumb Nut		0/1
5668	895	" " 5667 with 5669 and 5671,				0005	00*	Washer	01	3 61
		for 11945	40			8905	881	Thread Retainer Regulating Thumb		0.01
5669		Foot Lever Bracket for 5668	10			0000	00.4	Nut Washer	01	361
5671	897	" " Hinge Pin for 5668	01			8908	894	Wrench for No. 854	10	351
5672	895	" " Lifting Spring for 11945.	03			8909	894	" " " 1513 and 1518	15	352
5968	887	Oscillating Shaft Crank Roller Cap				8910	894	" " " G11 " 1508	25	
		Screw Washer	02					Oil or Wax Stripper (felt)	03	297
6439		Foot Lever Chain (length, 36 to 45				8961	833	Shuttle Cylinder Hinge Pin. No. 7-9		
		inches) for 11945	20					Machine	02	63
7958	890	Lifting Presser Bar Lifting Link				8964	833	Shuttle Tension Spring. No. 7-9		
		Hinge Stud Pin	01	153				Machine	40	360
8380	893	Bobbin Winder Pulley Driving Wheel			ł	8984	827	Brake Block (wood) for 11436	05	198
		Handle for 11761	03		i i	8991	828	Lever Bracket Washer for 11436	06	197
3382	887	Bobbin Winder Pulley Driving Wheel				81892	828	" Spring for 11436	40	195
		Handle Stud Washer for 11761	01		į	9079	895	Treadle Connection Rod Clamp with		
3702	887	Arm Dowel Pin	15	3	1			354c for 2989. Old No. 75 P. T. F.	12	201
3708		" Spool Pin	05	72	i	9083	890	Treadle Stand Cotter Pin for 12186.		
8760		Lifting Presser Bar Lifter Friction						Old No. 72 P. T. F	01	
		Washer	03	56		9084	889	Oil Cup Cover Hinge Pin	02	
8761	890	Lifting Presser Bar Lifter Stop Pin.	05		1	9525	889	Thread Take-up Spring Staple Screw		
8763		" " Lifting Link			-			Washer	01	
••••		Hinge Stud	25	152	1	11044	897	Tension Wheel	75	
8765	890	Lifting Presser Bar Lifting Link			l.	11165	897	Oscillating Rock Shaft Oil Pad	01	
		Hinge Stud Washer	04	154	1	11353	825	Arm Shaft. No. 7-9 Machine	7 00	4
8774		Shuttle (cylinder), 4-in. diam., with				11354	830	" " Bushing	75	5
		16901, for No. 7-25 Machine1	15 00			11356	896	Balance Wheel with two 354c. No.		
8776	883	Shuttle Cylinder for No. 7-25 Mach .			1			7-25 Machine	1 75	6
8777		" " Hinge Pin for No.			{	11358	896	Balance Wheel (two speed) with two		
	•	7-25 Machine	10) (354c (used when Machine is run on		
8778	883	Shuttle Cylinder Latch Spring for						Foot Power Stand)	250	8
		⁵ No. 7-25 Machine	25	i		* 1 1359 -		Bed. No. 7-9 Machine1	8 50	
8779	883	Shuttle Frame for No. 7-25 Machine.	7 25	5 —		11360	894	** Foot Bracket (right)	10	_
8780	883	" Tension Spring for No. 7-25				11361	894	" " (left),	10	
		Machine	78	j		11363	825	Crank Connecting Rod	1 25	206
8791	L 888	Tension Spring	10)		* 11364 ·		" " Cap		
8800		Vibrating Presser Bar Hinge Cap				11365		Feed Bar	1 50	25
		Screw Washer	00	3 90			830	" Cam with two 445c		12
880	9 890	Bobbin Winder Screw Washer for			ļ	11868		" Connecting Link	35	16
		11752		3 90	1	_1000				

i \$

*

ŝ

1

i

\$

No. Platc

No.	Plate	Name	Each.	Old No.
11369	856	Feed Dog. No. 7-9 Machine	75	282
11370	825	" Forked Connection	1 75	207
11871	825	" Lifting Rock Shaft	1 40	31
11372		··· ·· ·· ·· 11371 with		
		11374	2 35	29
11874	830	Feed Lifting Rock Shaft Crank with		
		458c and 1861	95	
11375	830	Feed Regulator	60	208
11376	825	" Rock Shaft	1 40	21 A
11377		" " 11376 with 11379	2 00	20
11379	893	" " Crank with 4520	60	22
11380	828	Needle Bar. No. 7-9 Machine	1 00	85
11381	830	" " Connecting Link	80	238
11888	887	" " Stud with two	4	0.0
		4450	1 25	36
11385	890	Needle Clamp Gib	15	40
11393	887	Oscillating Shaft Collar with two 453c	10	354
11398	827	" Rock Shaft Hinge Pin	75	256
11418	828	Shuttle Race Slide (front)	35	318
11423	888	Tension Friction Washer (steel)	03	75
11424	888	Thread Eyelet for 11502	03	-
11110		Throat Plate Body	75	_
11433	874		1.00	000
		11434 or 11435	1 00	329
11434	888	Throat Plate Needle Plate (round	80	001
		needle hole)	20	331
11435	838	Throat Plate Needle Plate (oblong	05	990
		needle hole)	25	832
11436		Singer Driving Attachment complete. Nos. 9D, 135D, 8873, 8984, 8991,		
		8992, 11438, 11440, 11442, 11443,		
		11444, 11864, 15018, two 497E and		
		four 401E. Old No. 156 P. T. F1	0 00	
11/80	000	Balance Wheel with two 354c for	0 00	_
11438	896	11436	0 75	190
11400			2 00	190
11439	896	" Pulley 11439 with 11441 for	<i>4</i> 00	17/1
11440	080	I direy 11300 mini title 101	2 25	
11441	849	Friction Pulley Centre Plug for 11440	2 25	193
	896	"Washer for 11436	10	192
11442 11443	eno 896	WASHED OF LITU	1 25	194
11444	896	" Bracket for 11486	85	196
11446	890	Cord Eyelet for 11945	04	106
11447	874	" Pulley " 11945	35	107
11441	828	Guide Rod " 11945	30	108
11450	828	Slide Rod " 11945	75	102
11451	887	" " Collar with two 448c for	•.•	10~
11400		11945	25	103
11458	887	Slide Rod Spring Collar with two	~~	
11100	.	448g for 11945.	25	103

No.	Plate		Each.	Old No.
11459	897		I	
		for 11945	25	98
*11474		Arm (obsolete), No. 7-9 Machine	18 50	
11475	851	A		217
11476	850		1.75	226
11478	850		1 05	0.0.5
11479	852	145 Lifting Presser Bar Rock Shaft	1 25	225
11480	850		25	227
11400	000	justing Arm with 190	1 00	229
11481	851	Lifting Presser Bar Rock Shaft		~~0
		Bracket	1 50	230
11482	889	Lifting Presser Bar Rock Shaft		
		Bracket Dowel Pin, No. 7-9 Mach.		
		(obsolete)	05	231
11484	852	Lifting Presser Bar Rock Shaft		
		Crank with 4580 and 1850	75	228
11486	850	Lifting Presser Bar Rock Shaft Ec-		
		centric Strap with two each 141		
		and 1528	1 50	232
11487	853	Lifting Presser Bar Rock Shaft Ec-		
		centric Strap Hinge Screw Slide	10	234
11488	853	Lifting Presser Bar Rock Shaft Ee-		
		centric Strap Hinge Screw Slide	10	444
11400	050	Washer.	10	233
$11489 \\ 11490$	852 852		1 00	218
11490		" " " " (upper)	75	
11491 -		with 11492	1 00	219
11492	853	Lifting Presser Bar Sleeve (upper)		
		Cap	25	220
11493	825	Lifting Presser Bar Spring (flat)	60	2 21
11494	850	" " " Bracket	50	222
11495	852	26 62 68 2 8 66		
		Thread Eyelet	05	223
	852	· · ·	25	235
11497 -		Oil Cup.	80	
11498 -	_	" " complete (obsolete), use	05	
11100		11921, No. 7-9 Machine	25	
11499 -		Presser Bar Lifting Link (obsolete), use 11907, No. 7-9 Machine	75	940
11500	851	Shuttle Race Slide (back)	50	240
11500 11501 -		Tension (wheel) complete, Nos. 122D,	00	
11501 -		607D, 1560, 8791, 8905, 9525, 11044,		
		11423, 11502, 11506, 11936, 11937		
		and two each 190 and 8879 3	25	
11502	851	Tension Bracket and Vibrating		
		Presser Bar Cap with 11424 1	50	241
11503 -	_	Thread Retainer complete, Nos. 606D,		-
		1560, 2103, 8905 and two 2102	35	
11505 8	351	Thread Take-up Cam with 484c 5	00	242

29 Name -----

		- 30		
No.	Plate		Each.	Old No.
11506	853	Thread Take-up Spring	08	243
11507	875	" " Regulator		
		Plate (obsolete), No. 7-9 Machine	10	244
11508	850	Vibrating Presser Bar, No. 7-9 Mach.	1 00	247
11509	853	" " Cushion (raw-		
		hide)	01	252
11510	850	Vibrating Presser Bar Hinge Bracket	2 00	248
11511	853	66 26 26 66 66		
		Thread Eyelet (obsolete), No. 7-9		
		Machine	05	250
11512	851	Vibrating Presser Bar Spring	10	251
11513	852	" Foot	75	253
11743	889	Band Wheel Pitman Stud Washer for		
		25207	01	260
11748	889	Band Wheel Shaft Crank Stud		
		Washer for 25207	01	260
11743	889	Treadle Shaft Crank Stud Washer		
		for 25207	01	260
11750	891	Bobbin Winder Spindle for 11752	20	141
11752	891	" " (for Machine on Foot		
		Power Stand) complete, Nos. 164D,		
		284p, 2461, 8800, 11750 and 11753	75	144
11753		Bobbin Winder Frame for 11752	45	145
11754	855	(main, for machine		
		Bed) complete, Nos. 2269, 11756,		
		11758, 11759, 11760, 11761, 11763, 11764 and 11765. Old No. 100.		
		No. 11 Machine	2 00	
11755		Bobbin Winder Belt for 11756	~ 00 05	_
11756		" " " 11755 with 25028	00	_
11100	_	for 11754. Old No. 104, No. 11		
		Machine	05	
11758	858	Bobbin Winder Frame for 11754.	00	
11100	000	No. 101, No. 11 Machine	50	**
11759	858	Bobbin Winder Pulley for 11754.	00	
11100		Old No. 103, No. 11 Machine	25	
11760	892	Bobbin Winder Pulley Driving Wheel		
		for 11754 and 11766		366
11761	859	Bobbin Winder Pulley Driving Wheel		
		Handle complete, Nos. 8380, 8382		
		and 11762 for 11754 and 11766		369
11762	898	Bobbin Winder Pulley Driving Wheel	l	
		Handle Stud for 11761) (
11768	3 887	Bobbin Winder Pulley Driving Whee	l	
		Stud for 11754 and 11766	10	367
1176	1 888	Bobbin Winder Pulley Driving Whee		
		Stud Washer for 11754 and 11766.		368
1176	5 858	Bobbin Winder Spindle for 11754	,	
		Old No. 102, No. 11 Machine	- 40)

.	·	. .	
No. Plate		Each,	Old No.
11766 855	Bobbin Winder (Hand, for Wood		
	Table), complete, Nos. 528E, 2269,		4.14
	11760, 11761, 11763, 11764 and	0.00	nico
d i Por	11768 to 11771	2 00	862
	Bobbin Winder Belt for 11768	60	
11768	11101 00000	05	370
11800 000	for 11766 Bobbin Winder Frame for 11766	40	363
11769 892	" " Pulley " "	40	əcə 365
11770 859	" " Spindle " "	50	364
11771 858	Screw Driver, 5-in. blade	20	004
11831 895 11832 830	Screw Driver, 5-m. blade Shuttle Race Back, No. 7-9 Machine.		
	" " " Dowel Pin, No.	1 00	
11833 889	Dower Im, No.	01	
11834 830	7-9 Machine Shuttle Race Back Spring, No. 7-9	10	
11834 830	Machine	25	
11835	Shuttle Race Body, No. 7-9 Machine.		
11836 825	" " complete, Nos. 32D,	2 10	
11660 020	11832, 11834, 11835 and two 11833,		
	No. 7-9 Machine	4 00	
11837 825	Shuttle Race Frame with 11838, No.	1 00	
11004 040	7-9 Machine	2 00	
11838 889	Shuttle Race Frame Position Pin,	~ ~ ~	
11030 003	No. 7-9 Machine	03	
11841 827	Oscillating Rock Shaft (steel)	1 75	
11842	" " " 11841 with		
11010	6220, 11165, 11398 and two 1508	2 75	
11844	Thread Take-up Lever, No. 7-9		
11011	Machine	1 20	
11845 827	Thread Take-up Lever 11844 with		
1010 001	1518 and 1845, No. 7-9 Machine	1 50	321
11847 888	Needle Clamp with 245 and 11385	75	
11848	Oscillating Shaft Crank, No. 7-9		
11010	Machine	30	
11849 830	Oscillating Shaft Crank 11848 with		
	453c, 1513 and 1885, No. 7-9 Mach.	75	
11850 825	Oscillating Shaft, No. 7-9 Machine	1 25	
11851 833	Shuttle (cylinder), 3-in. diam., with		
	11910, No. 7-9 Machine	6 00	—
11852 833	Shuttle Cylinder, No. 7-9 Machine	2 50	
11853 833	" " Latch, No. 7-9		
	Machine	15	
11854 838	Shuttle Cylinder Latch Spring, No.		
	7-9 Machine	08	
11855 833	Shuttle Frame, No. 7-9 Machine	2 75	
11856 830	" Driver with 453c, No. 7-9		
	Machine	1 75	
11864 ——	Shaft Driving Pulley (sectional),		
	10-in. diam., 14-in. face, with two	-	000
	5970 for 11436. Old No. 294 P. T. F.	75	202

ş

į. Ţ.

Ì

à

Y i.

たいとう

č 1

Y

1

.....

s k

1251

.

*

		02		
No.	Plate	e Name	Each.	Old No.
11878	838	······································	7 00	
11907	842	9 8	75	
11908		Linter	1 00	-
11909	830			
11010		8761 and 8763	1 25	
11910	833			
11010		No. 7-9 Machine	25	
11919			25	
11917		Oil Cup Cover	25	
11918	888	11		
11010	000	for 11917	03	
11919		· · · · · · · · · · · · · · · · · · ·	05	
11921	825	outprote, 1000, 0100,		
		9084, 11497, 11917, 11918, 11919, two		
*11000		8953 and three 207 Bed, No. 7-25 Machine	1 25	
*11022		" Raising Block (front), (ob-	0 00	
11923	040	solete), No. 7-25 Machine	50	
11924	840	Bed Raising Block (back), (obsolete),	50	
11924	040	No. 7-25 Machine	50	
11925		Feed Dog. No 7-25 Machine	75	
11926	842	Lifting Presser Bar. No. 7-25 Mach.		_
11927	860	5	1 25	_
11921	842	Needle Bar. No. 7-25 Machine 1		_
11929		Oscillating Shaft. No. 7-25 Machine 1		
11930		" " Crank. No. 7-25	~~~	
		Machine	80	
11931		Oscillating Shaft Crank 11930 with		
		453c, 1513 and 1885. No. 7-25		
		Machine	75	—
11932	882	Shuttle Driver with 453c. No. 7-25		
		Machine 2	00	
11933	882		00	
11934	882	8	. 00	
11985	882	Thread Take-up Lever with 1518 and		
			50	
11986	852	Thread Take-up Spring Regulator		
		Plate	15	
11937	853	Thread Take-up Spring Staple	10	
11938	882	Vibrating Presser Bar. No. 7-25 Mach. 1	00	
11939	852	" " Spring Adjust-	٥r	
11040	896	ing Staple Belt Shifter Fork for 11945	05 75	
11940 11941	896 896	" " Frame with 8804 and two	75	
11941	090	4340 for 11945 1	75	
11942	828	Belt Shifter Slide Rod Spring for 11945	70 15	
11943	896	" " Pulley (fast) with two	10	
71240	000	3540 for 11945 1	10	_
11944	896	Belt Shifter Pulley (loose) for 11945. 1		_
11011	500	2011 Same a direy (10000/101 11010. 1	50	

		33		
No.	Plate	Name	Each	Old No.
11945		Belt Shifter complete, Nos. 567D, 5668,		
		5672, 6439, 11446, 11447, 11450,		
		11451, 11459, 11940 to 11944, two)	
		each 2117 and 11453 No. 7-25		
11050		Machine		-
11950	888	Thread Eyelet for 11503	05	
12002	833	Shuttle Cylinder Latch Pin. No. 7-9	• •	
12186		Machine Treadle for 15018, Nos. 2875 with	01	_
12100		2878 and 9082, for 15018	45	
15018		Treadle complete, Nos. 2988 and 12186.	45	
19010		for 11436	0=	
16901	883	Shuttle Bobbin (solid and hardened),	65	_
10.01	000	No. 7-25 Machine,	50	
* 19502		Arm		-
19649		" Side Plate for 11474 (obsolete),	10 00	_
1.010		No 7-9 Machine		
25013		Belt, size 3-in., length 865-in., with		
_		25030 for 25207	75	_
25028	889	Bobbin Winder Belt Hook	01	371
25030	890	Belt Hook for 25013	01	189
25087		Band Wheel (two speed), 12-in. and		
		14-in., with 25088 for 25207	3 00	258
25088	892	Band Wheel Pitman Stud for 25207.	10	259
25088	892	" " Shaft Crank Stud for 25091	10	259
25088	892	Treadle Shaft Crank Stud for 25091	10	259
25089	869	" " " Cotter Pin		
		for 25207	01	261
25089	869	Band Wheel Pitman Stud Cotter Pin		
0-000		for 25207	01	261
25089	869	Band Wheel Shaft Crank Stud Cotter		
05000	400	Pin for 25207	01	261
25090	460	Band Wheel Shaft for 25207	75	262
25091	892	" " Crank with 855p and 25088 for 25207		0.00
25091	892	Treadle Shaft Crank with 355p and	75	263
20001	692	25088 for 25207,	75	000
25093	460		$\frac{75}{250}$	263
25094	460		$\frac{2}{1}\frac{50}{75}$	264
25094 25095	460	Pitman for 25207	25	$\frac{267}{268}$
25096	892	Treadle for 25207	20 75	200 269
25097	460		1 75	270
25098	897	" " Bushing for 25207	25	271
25099	897	" " Collar with 4480 for	20	~11
		25207	25	272
25100 -		Stand Top (wood) for 25207	50	273
25121 -		Drawer for 25207	30	265
		" Runner for 25207	05	266
25207 -		Stand, complete (rotary treadle) 18	5 0 0	257
25881	894	Guide. No. 7-9 Machine	40	34

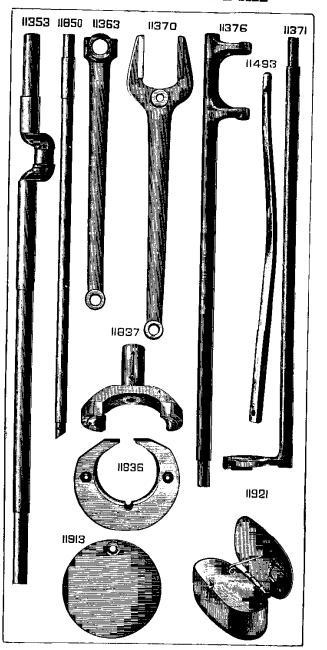
....

The Singer Manufacturing Company use and recommend exclusively the WILLIMANTIC SPOOL COTTON.

-

 $\mathbf{34}$





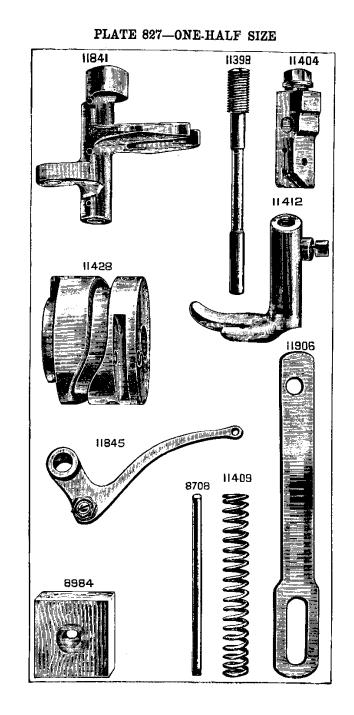



PLATE 825-ONE-FOURTH SIZE

2

*

1- **2** -



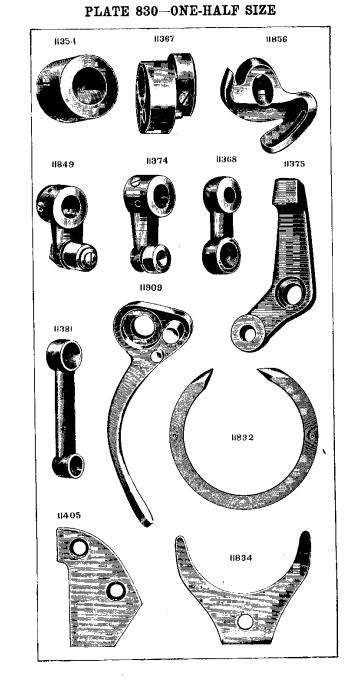
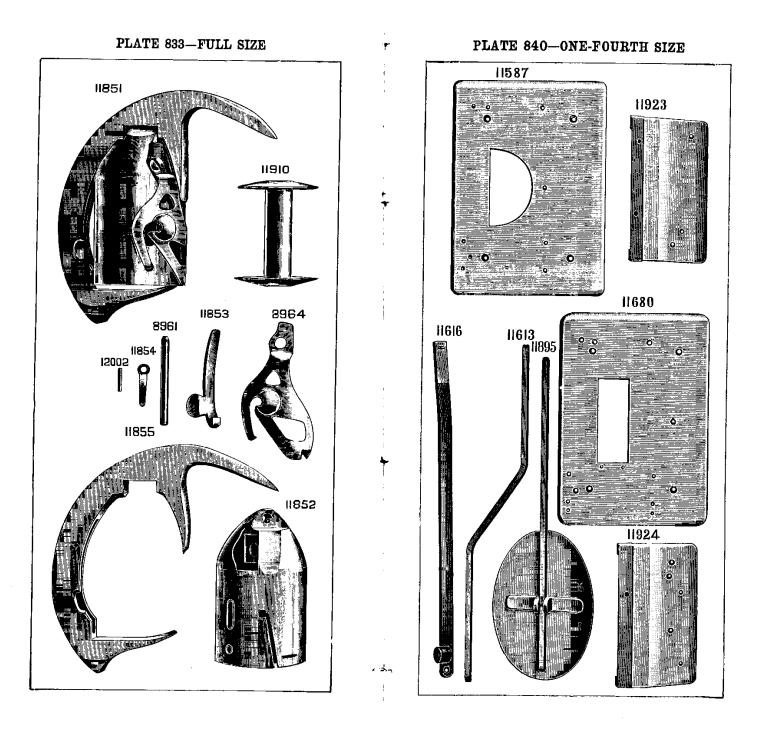

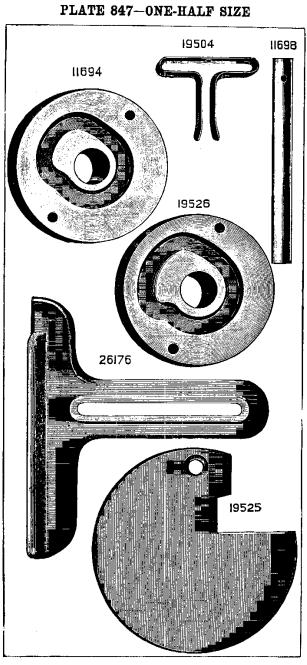


PLATE 828-ONE-HALF SIZE

1

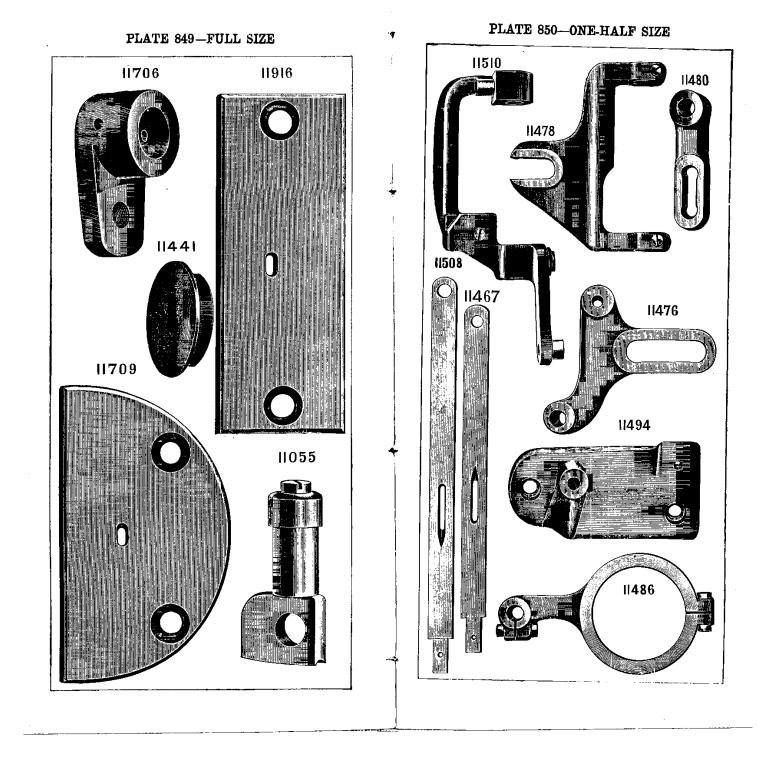


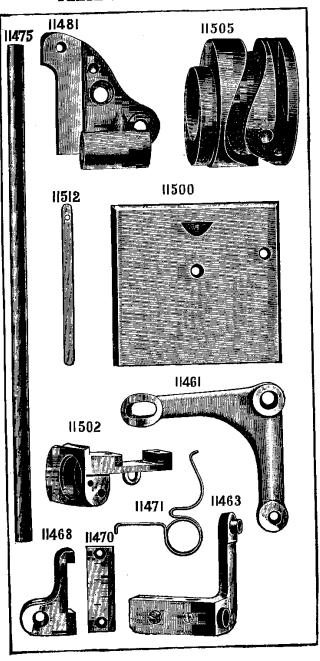




EV-

PLATE 842-ONE-HALF SIZE





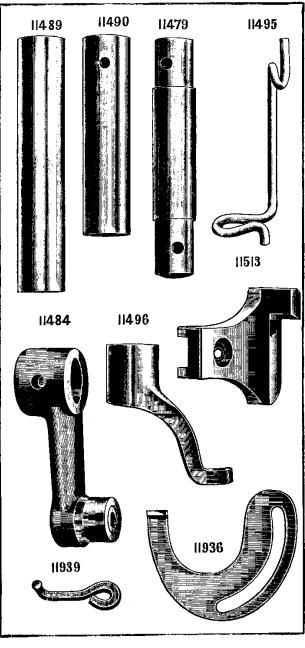
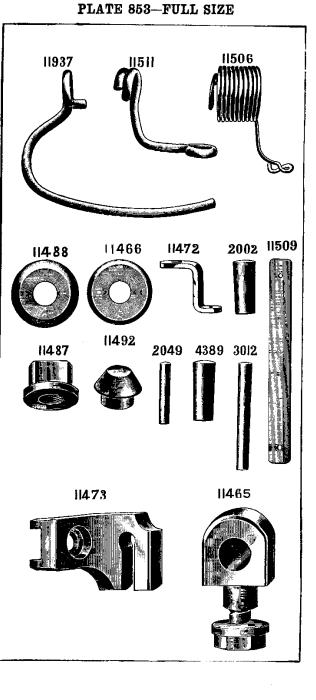
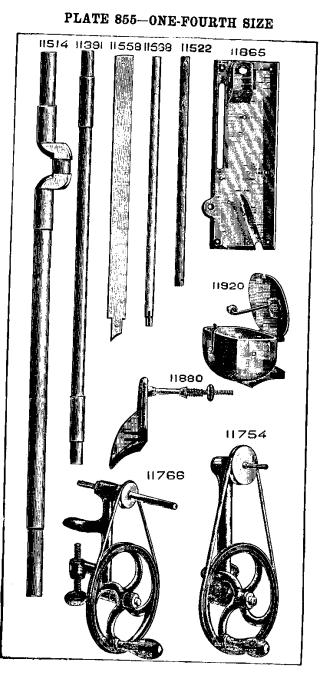


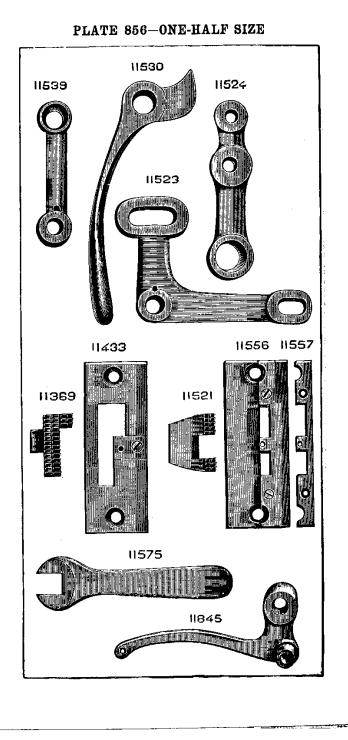
PLATE 851-ONE-HALF SIZE

PLATE 852—FULL SIZE

٠ģ







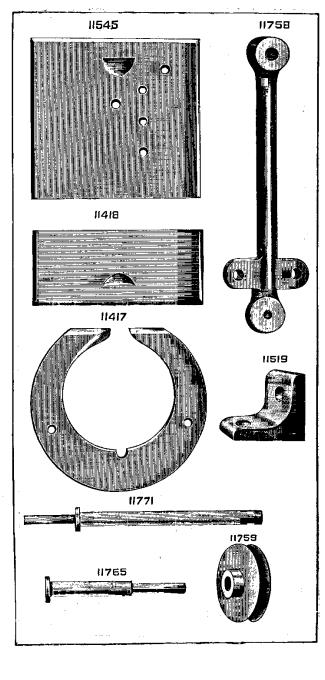
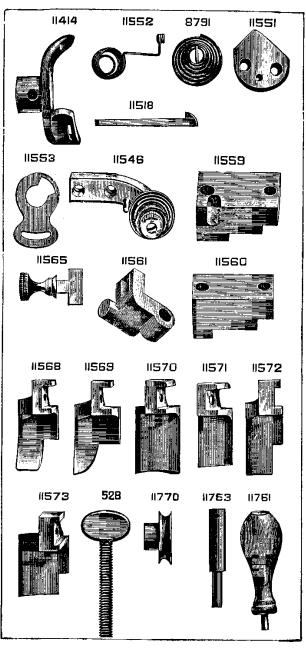


PLATE 858-ONE-HALF SIZE






PLATE 859-ONE-HALF SIZE

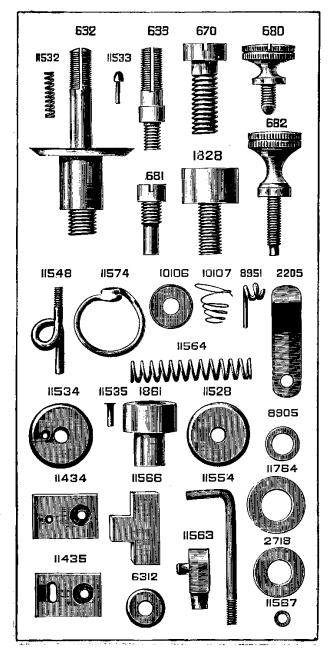


PLATE 862-FULL SIZE

1

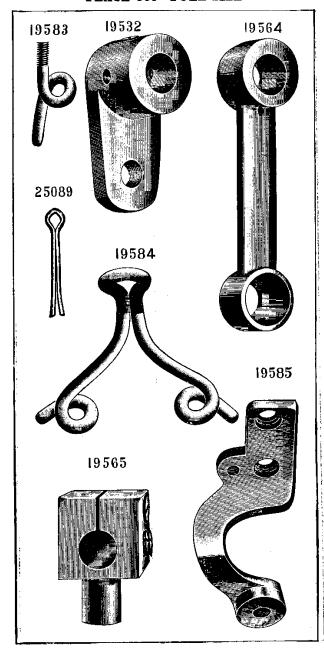


PLATE 869-FULL SIZE

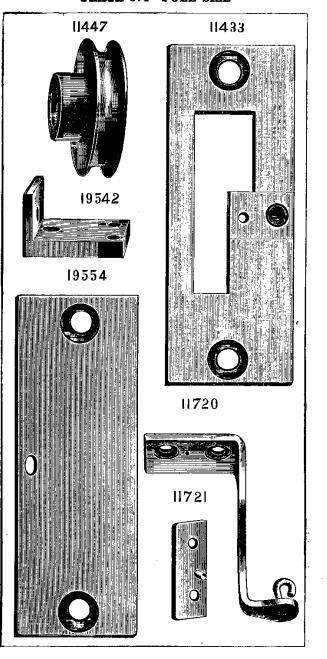
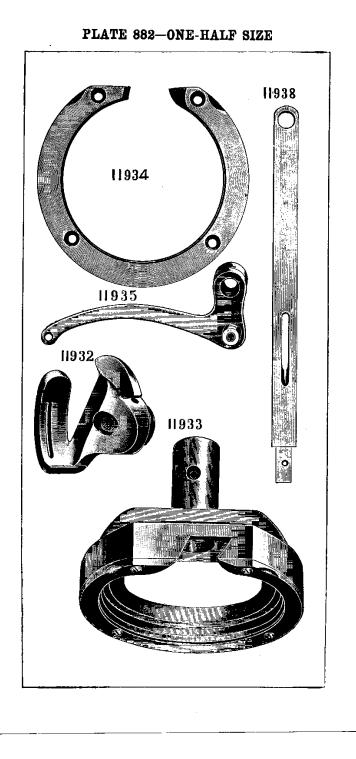
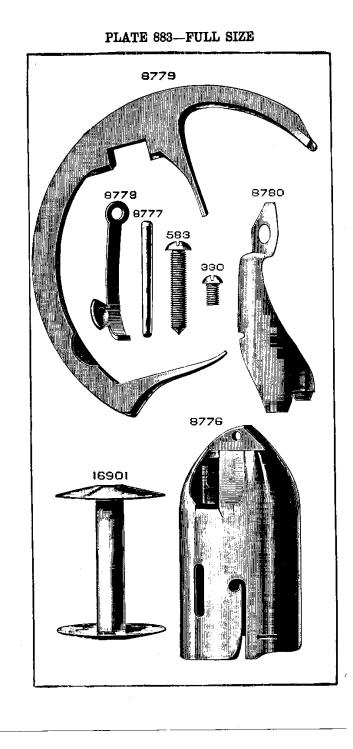
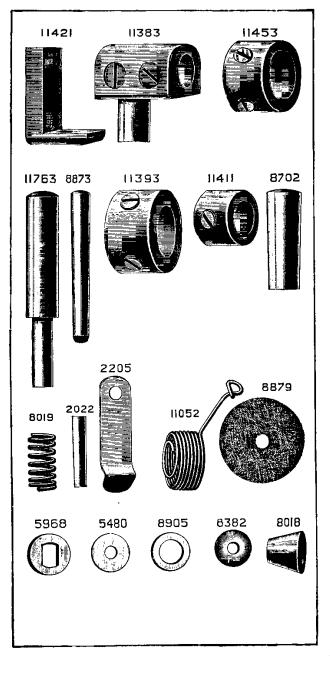


PLATE 874-FULL SIZE








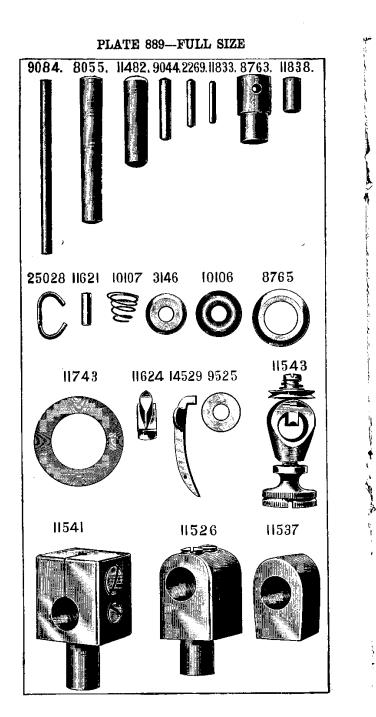
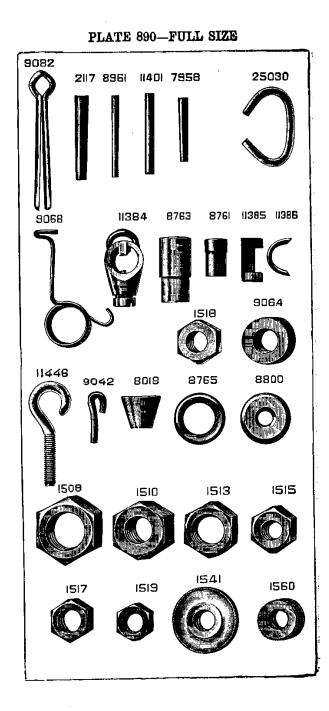
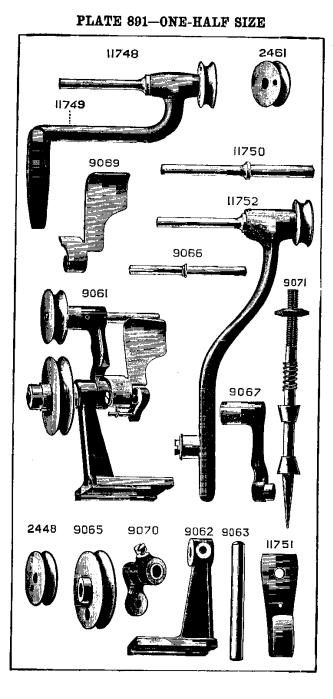


PLATE 887—FULL 8IZE

PLATE 888-FULL SIZE







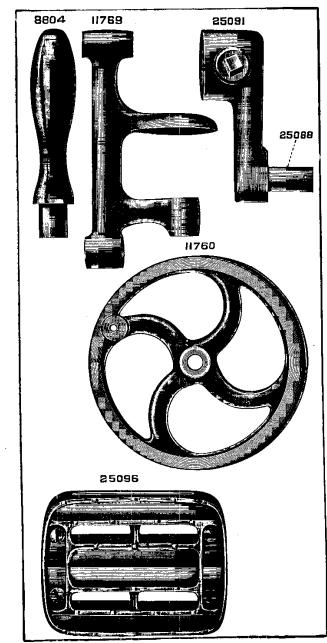


PLATE 892-ONE-HALF SIZE

i

1

à

÷

.

. . . .

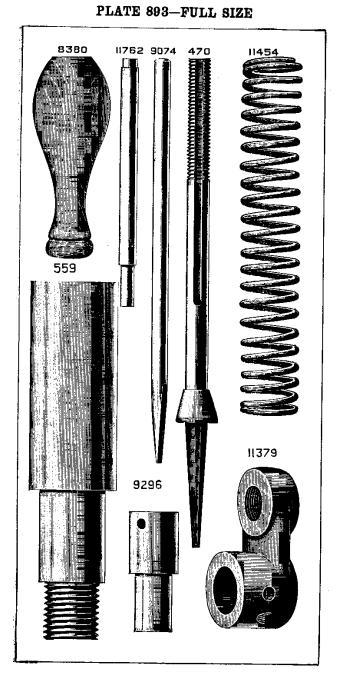
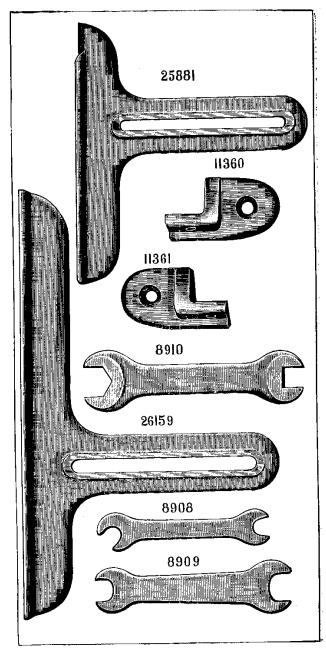


PLATE 894-ONE-HALF SIZE



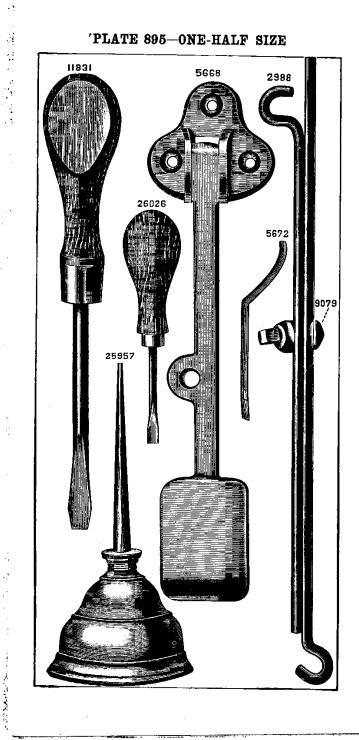
.

,

.

1000

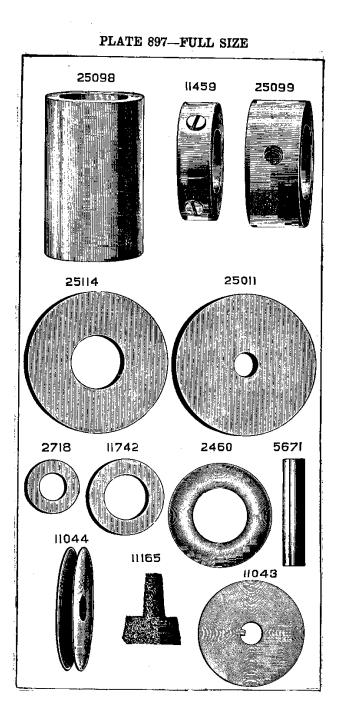
ì



...

ţ,

PLATE 896-ONE-EIGHTH SIZE



 3

~___~

.

.

ţ




PLATE 898-FULL SIZE





PLATE 900-FULL SIZE



ł

23

and the second se ī 1.1.1 ł





PLATE 902-FULL SIZE






PLATE 903-FULL SIZE

.

÷