Singer 78-2 Singer 78-3 Form 18942 October, 1935 Printed in U.S.A.

LIST of PARTS



SINGER"

MACHINES Nos. 78-2 and 78-3

THE SINGER MANUFACTURING COMPANY

INSTRUCTIONS FOR OILING

To ensure easy running and prevent unnecessary wear of the parts which are in movable contact, the machine requires oiling and when in continuous use, "TYPE B" or "TYPE D" OIL, sold by Singer Sewing Machine Company, should be applied at least twice each day to all oil holes marked "OIL", as instructed in Form 8348.

"TYPE D" OIL should be used when an oil is desired which will produce a minimum of stain on fabrics, even after a long period of storage.

Copyright, U. S. A., 1921, 1923 and 1935 by The Singer Manufacturing Company All Rights Reserved for All Countries

INDEX

F	ace
ittachments and Accessories	. ĭ
Sinders	. 1
oobbin Winders	1
Foot Lifter Parts	. 2
iemmers	2
mee Lifter Parts	2
Achine No. 78-2	
Achine No. 78-3	1
himerical List of Parts	9

لی

INSTRUCTIONS FOR ORDERING

In ordering from this list, use CNLY the part NUMBER in the FIRST column.

The number stamped on a Sewing Machine Part is in every case the number of the single part only.

Every combination of parts sent out as such has its specific number, which, although not stamped on the parts, must be used when ordering the combination.

Each number always indicates the SAME PART in whatever list it appears, or for whatever machine.

The letters after some of the numbers indicate the style of finish only, as follows:

A-Hardened, Polished, Nickel Plated and Buffed

B-Polished, Nickel Plated and Buffed

C-Hardened Only

D-Polished Only

E-Soft, Not Polished

F-Hardened and Polished

G-Bright Rumbled and Nickel Plated

H-Blued

J-Nickel Plated Only

K-Hardened and Nickel Plated

L-Brass Plated

M-0xidized

N-Japanned, Dull

P-Japanned, Bright

R-Merlized

T-Copper Plated

T.A-Hardened, Polished, Copper and Nickel Plated and Buffed

T.B-Copper and Nickel Plated and Polished

T.J-Copper and Nickel Plated Only

T.K-Hardened, Copper and Nickel Plated

T.M-Copper Plated and Oxidized

T.L-Copper and Brass Plated

U-Zinc Plated

V-Silver Plated

W-Polished and Nickel Plated

Y-Black Nickel Plated Only

Z-Chromium Plated

Z.B-Polished, Nickel Plated, Buffed and Chromium Plated

Z.J-Nickel and Chromium Plated

These letters MUST BE USED when they appear in the list; and AFTER the number as in the list.

In this series:


1 to 1500, 50001 to 51500 and 140001 to 142000 are Screw Numbers

1501 to 1600 and 51501 to 51600 are Nut Numbers 1801 to 2000 and 51801 to 52000 are Roller Numbers 2001 to 50000 and 52001 to 140000 and 142000 to 190000 are Sewing Machine Parts, 190001 and upward are numbers of Electrical Parts.

The figures in the second column refer only to the plates, illustrating the parts, and are NOT TO BE USED in ordering.

Parts marked with an asterisk (*) are furnished only when repairs are made at factory.

LIST OF PARTS COMPLETE - FOR



MACHINE NO. 78-2

FOR CLOSING FILLED MATTRESSES. ALSO FOR BINDING FILLED MATTRESSES AFTER THEY HAVE BEEN CLOSED. THE END OF THE MACHINE BED IS FLUSH WITH THE SHUTTLE RACE SO THAT THE MATTRESS CAN BE BROUGHT CLOSE TO THE NEEDLE. COMBINED UPPER AND NEEDLE FEED. NO UNDER FEED.

No.	Plate	Name
•37363		Arm with 15404 and two 15405
8582	6143	" Dowel Pin
11119	6143	" Oil Tube with 52045, for oiling 37343,
12454	6143	" " " 52045, for oiling 37344.
52045	6143	" " Packing (wick)
748E	6143	" Screw (back)
85 4E	6143	* * (front)
37377	6154	* Shaft
12357	6144	" Flanged Bushing (back)
448C	6143	" " Set Screw.
3 7303	6144	" " (front)
430C	6143	" Set Screw.
144D	6143	Screw
29505	6144	* Top Cover
29506	6144	Arm Top Cover complete, Nos. 29505, 29507
		and 29601

No.	Plate	Name
4430	6143	Arm Top Cover Friction Washer
790	6143	" " " Hinge Screw
29507	6143	" " Spool Pin and Thread Eyelet.
29601	6143	и 94 и 39 м и и и
		Washer (steel)
8879	6143	Arm Top Cover Spool Pin and Thread Eyelet
		Washer (cloth)
4370	6154	Balance Wheel, heavy rim, 2 3/4 in. pulley
		with two 448C
448C	6143	Balance Wheel Set Screw
•37410		Bed
20197	6144	Crank Connecting Rod with two 896C
896C	6143	" Cap Screw
908C	6143	* * Hinge Screw
1619E	6143	" " " Nut
37305		Face Plate with 37307
2827	6143	" " Thread Guard (lower) with 8505.
8505	6143	" " " " Rivet
37307	6143	" " (upper) with two
		8505
8505	6143	Face Plate Thread Guard (upper) Rivet
37306	6144	Face Plate complete, Nos. 2827 and 37305
219F	6143	" Screw
7299	6146	Feed Bar
37378	6103	" Bell Crank
37379	6103	" " " Bracket with 1497C
1497C	6103	" " " Set Screw
212D	6103	" " " Cap Screw
37310	6103	*
15170	6103	" " " Slide Block
212D	6103	" " " " Cap Screw.
37364	6103	* " Guide Bracket
37365		" " " Cap
37366	6103	" " " " 37365 with 37367
178F	6103	* * " " Screw
22372	6103	" " " Slide Block
37367		" " " " 22372
		with 37368
37368	6103	Feed Bar Guide Bracket Slide Block Stud
37314	6103	" Socket Joint
37315	6103	" " Cap
178F	6103	" " " Screw
37369	6144	* Forked Connection
37317	6144	* Regulator Crank with 1813
2049	6145	" Pin
1813	6145	* Roller and Stud
37318	61 44	Lever with 1057E

No.	Plate	Name
37319		Feed Regulator Lever 37318 with 330D and
		37320
165D	6145	Feed Regulator Lever Cap Screw
37320	6145	" " Clamp
330D	6145	" " " Screw
51224W	6145	" Thumb Screw
1057E	6145	" Clamping Screw
37370	6146	* " Segment
33 0D	6145	" Screw
37322	6145	" " Shaft
18055	6145	Feeding Foot Hinge Pin
37420		" Plate
37357		" * Shank
37421	6149	Feeding Foot (hinged) complete, Nos.18055,
		37367 and 37420
190J	6145	Feeding Foot Screw
284D	6145	Guide Thumb Screw
37023	6146	Lifting Presser Bar (hollow)
37327	6145	" " Connecting Link
212D	6145	Cap
		Screw
3 7310	6145	Lifting Presser Bar Connecting Link Cap
		Screw Washer
37380	6145	Lifting Presser Bar Lifter
17542	6145	Hinge Pin
373 28	6144	Til till Blacket with
		453C
4530	6145	Lifting Presser Bar Lifting Bracket Set
•		Screw
37408	6146	Lifting Presser Bar Spring
3702 5	6145	
37422	6149	root (Single)
190J	6145	Screw
5681	6146	Needle Bar
•37331	6112	" Connecting Link with 794E
37396		Needle Bar Connecting Link 37331 with
		37348
794E	6112	Needle Bar Connecting Link Adjusting Screw
775E	6112	Cap Borewilling
37332	6112	
37348		OVOS MICH SISD
		and 15170
155C	6112	Needle Bar Connecting Stud Set Screw
37333	6153	" Crank and Feed Cam with 858C
		and 1065C
1065C	6145	Needle Bar Crank and Feed Cam Position
	ar :-	Screw
858C	6145	Needle Bar Crank and Feed Cam Set Screw
4302	6147	Thread Guard
233J	6145	" " Screw

No.	Plate	Name
4303	6147	Needle Clamp with 808F
808F	6145	" Screw
37423	6147	" Plate (large needle hole) for 37381
37381	6147	" " " 37423
0,002		with 37384 and two 1161D
37424	6147	Needle Plate (medium needle hole) for
		37382
37382	6147	Needle Plate (medium needle hole) 37424
		with 37384 and two 1161D
37384	6147	Needle Plate Thread Guard
1161D	6147	" " Screw
691F	6145	* * Screw
44222	6146	011 Cup
44223	6146	" 44222 with 44005
44214		" Extension
44005	6146	" " 44214 with 24075
24075	6146	" " Post
44006	6146	" * Packing (felt)
44224	6146	" Thread Retainer
44225	6146	011 Cup complete, Nos. 44006,44223 and
		44224
24104	6153	Oscillating Rock Shaft
24105		Oscillating Rock Shaft complete, Nos.4784,
		12388 and 24104
12388	6146	Oscillating Rock Shaft Hinge Pin
878J	6149	" " " Oil Hole
		Stop Screw
12459	6149	Oscillating Rock Shaft Hinge Pin Oil Hole
		Stop Screw Washer (leather)
448C	6143	Oscillating Rock Shaft Hinge Pin Set Screw
4784	6146	" " 011 Pad
12389	6146	Shart
37385		" Crank
37386	6148	Oscillating Shaft Crank complete, Nos.457C
		1518E,19449 and 37385
2049	6145	Oscillating Shaft Crank Pin
457C	6149	Dea Dolow
19448	6148	Silde Block
226J	6148	cap
12424	6148	Screw Oscillating Shaft Crank Slide Block Cap
Torsors	0140	Screw Washer
9880	6148	Oscillating Shaft Crank Slide Block Screw
		Stud
1518J	6148	Oscillating Shaft Crank Slide Block Screw
1518J	6148	Oscillating Shaft Crank Slide Block Screw Stud Nut
1518J 19449	6148	

No.	Plate	Name
1210E	6149	Pressure Regulating Thumb Screw
2996	6148	Shuttle Bobbin
224840		" Case with 2523 and 7553
15140	6148	" Latch
2973	6148	" Lever
2974	6148	" " " " Fulcrum
		Pin
2975	6148	Shuttle Bobbin Case Latch Spring
592E	6148	" " Stop Screw
15141		Hinge, Nos. 2973, 2974
		and 15140
7553	6148	Shuttle Bobbin Case Position Finger
2523	6148	" Rivet
37411	6153	" " " Plate
391J	6148	" " Screw
224841	6148	Shuttle Bobbin Case complete, Nos. 591F,
		592E,2975,15141,234840 and 224842
37854	6148	Shuttle Body
591 F	6148	" Tension Regulating Screw
224842	6148	" Spring
37855	6148	Shuttle, 1 11/16 in. diam., Nos. 2996, 37854
		and 224841
•37371	·	Shuttle Driver
37372	6148	" 37371 with two 4620
2049	6145	* Pin
462C	6149	" Set Screw
2531	6109	Race Back
2532	6109	" " Position Pin
2533	-6109	" " Spring
648D	6109	" " Screw
373 60		" Body
37405	6153	" " 37360 with 37361 and two
		1053D
37361	6109	Shuttle Race Cap
1053D	6109	" " Screw
37413	6153	" Cover
1160D	6149	* * Screw
37412	6153	Shuttle Race complete, Nos. 648D,2531,2533
		37405,37411 and two each 391J and 2532.
145E	6109	Shuttle Race Screw
2102	6149	Tension Disc
1560C	6149	Regulating Thumb Nut
32572	6149	Releasing Disc
37375	6153	" Lever
37387	6153	Connection
37388	6153	Extension
190J	6145	• • • • • • • • • • • • • • • • • • • •
		Screw

No.	Plate	Name
7071	6149	Tension Releasing Lever Connection Exten-
		sion Screw Washer
8285	6149	Tension Releasing Lever Hinge Pin
24143	6149	" " Spring
32574	6149	" "Pin
1274C	6149	" Screw Stud
2103	6149	" Spring
12149	6149	" Thread Guard
37404		Tension complete, Nos. 1274C, 1560C, 2103,
		8511,32572,32574,37351 and two 2102
24078	6150	Thread Guard (side of arm)
52454	6150	" Retainer
910C	6150	" Set Screw
37389	6112	" Take-up Crank
3094	6112	" " Wedge
690E	6112	" " Screw
37343	6112	" Lever
12166	6112	" " " Hinge Pin
37344	6112	" " Link
11204	6112	" " Hinge Pin
430¢	6112	" " " Set
		Screw
37345		Thread Take-up Lever complete, Nos. 12166,
		37343 and 37344
8511	6150	Thread Take-up Spring
37351	6150	" " Regulator
44 6¢	6150	" " " Set Screw.
37414	6155	Drip Pan with four 1 in. wire nails
•15404		Trade Mark
15405		" Rivet

MACHINE NO. 78-3

FOR STITCHING AUTOMOBILE TOPS, CURTAINS, UPHOLSTERY; ALSO FOR PLAIN STITCHING IN FABRICS. COMBINED UPPER AND NEEDLE FEED. NO UNDER FEED.

This machine is the same as the 78-2 Machine with the following exceptions:

No.	Plate	Name
• 37304		Bed, in place of 37410
37326	6149	Feeding Foot, for automobile work
36253	6149	Lifting Presser Foot for 37326
37373	6153	Shuttle Bobbin Case Position Plate, in
		place of 37411
37374	6109	Shuttle Race complete, Nos. 648D,2531,2533
		37373,37405 and two each 391J and 2532,
		in place of 37412
12431	6153	Shuttle Race Slide
12432	6153	Shuttle Race Slide complete, Nos. 4307,
		12431 and two 725J
4307	6153	Shuttle Race Slide Spring
725J	6150	" " " Screw
44212	6154	Drip Pan with four 1 in. wire nails, in
		place of 37414

ATTACHMENTS AND ACCESSORIES		
No.	Plate	Name
12361	€150	Machine Hinge Connection
44139	6150	" Plate
44140		Machine Hinge complete, Nos. 12361, 44139
		and wood screw 1 1/4 in. No. 14
12405	6150	Machine Rest (felt)
41400	6120	" Pin (wood) 3 1/8 in. long
120342	6120	Oiler (copper plated) with 120343
120343	6120	" Spout, 3 1/2 in. long
26026	6120	Screw Driver (machine)
26485	6120	" (shuttle tension)
8909	6120	Wrench for 1518
19221	6120	" 1619
Section 1		
		BINDER ON SHANK
	1 201	FOR MATTRESS WORK
No.	Plate	Name
36235		Binder
220J	6151	* Adjusting Screw
7806	6151	" " Washer
36236		"Shank
36237	6122	Binder on Shank complete, Nos. 36235,36236
		and two each 220J and 7806
190J	6145	Binder Screw
7071	6149	" Washer
36238	6122	Feeding Foot
36239	6122	Lifting Presser Foot
		BINDER ON SHANK
		FOR FURNITURE SLIP COVERS
No.	Plate	Name
36240		Binder
220J	6151	" Adjusting Screw
7806	6151	" " Washer
36241		* Shank
36242	6122	Binder on Shank complete, Nos. 36240,36241
	614 5	and two each 220J and 7806 Binder Screw

		BINDER ON SHANK	13
N.	Dlata	Name	
No. 7071	Plate 6149	Binder Screw Washer	
36238	6122	Feeding Foot	
36239	6122	Lifting Presser Foot	
		BINDER ON SHANK	
	FOR ENAM	ELLED BINDING FOR CHAIR BOTTOMS,	
	SEAT C	URTAINS OR OTHER SIMILAR WORK.	
No.	Plate	Name	
36243		Binder	
233J	6123	" Adjusting Screw	
36244		" Shank	
36245	6123	Binder on Shank complete, Nos. 36	
		and two 233J	
190J	6145	Binder Screw Washer	
7071 37326	6149 6149	Feeding Foot	
36246	6123	Lifting Presser Foot	
0000	0120		
		en e	
		BINDER ON SHANK	
	FOR BIAS	BINDING, FOR TURNING UNDER BOTH	
	EDGES	OF BINDING FOR GENERAL WORK.	
No.	Plate	Name	
36247		Binder	
2331	6123	" Adjusting Screw	
36244		" Shank	
3624 8	6124	Binder on Shank complete, Nos. 3	-
		and two 233J	
190J	6145	Binder Screw Washer	
7071 37326	6149 6149	Feeding Foot	
36249	6124	Lifting Presser Foot	
00230	CIME	Extends 1100001 100001	
			7 G*
		and the second of the second o	1.00
	,	BINDER ON SHANK	
man	DIAC PT	שמים מסף שונים ומווים של שמים שמים שמים שמים	ONT V
		NDING, TO TURN UNDER THE TOP EDGE ENDER ENDS AND OTHER SIMILAR WORK.	ONL 1
·	ולפטפ אטי	MADEL MAD OTHER STRICKE ROLLS	e Pro-
		the state of the s	

Name

Binder....

36250

No.	Plate	Name
233J	6123	Binder Adjusting Screw
7806	6151	" " Washer
36251		" Shank
36252	6125	Binder on Shank complete, Nos. 233J, 7806,
		36250 and 36251
190J	6145	Binder Screw
7071	6149	" Washer
37326	6149	Feeding Foot
36253	6125	Lifting Presser Foot

BINDER ON SHANK

FOR BINDING WITH BRAID FOR GENERAL WORK.

No.	Plate	Name
36254		Binder
233J	6123	" Adjusting Screw
7806	6151	" " Washer
36255		" Shank
36256	6124	Binder on Shank complete, Nos. 233J, 7806,
		36254 and 36255
190J	6145	Binder Screw
7071	6149	" Washer
37326	6149	Feeding Foot
36249	6124	Lifting Presser Foot

BINDER ON SHANK

FOR LIGHT LEATHER OR OIL CLOTH BINDING FOR LEATHER.

No.	Plate	Name
36268		Binder
233J	6123	" Adjusting Screw
7806	6151	" " Washer
1835	6126	" Roller
1521D	6126	" Nut
36269		"Shank
36270	6126	Binder on Shank complete, Nos. 1521D, 1835,
		36268,36269 and two each 233J and 7806.
190J	6145	Binder Screw
7071	6149	" " Washer
36271	6126	Feeding Foot
36272	6126	Lifting Presser Foot

BINDER ON SHANK

FOR BINDING TICKET HOLDERS WITH IMITATION LEATHER BINDING.

No.	Plate	Name
36409		Binder
220J	6151	" Adjusting Screw
7806	6151	" " Washer
36255		" Shank
36410	6128	Binder on Shank complete, Nos. 220J, 7806, 36255 and 36409
190J	6145	Binder Screw
7071	6149	" Washer
36232	6159	Feeding Foot
36233	6159	Lifting Presser Foot

BINDER ON SHANK

FOR GENERAL WORK, FOR FIRST LINE OF STITCHING, FOR BINDING WITH TAPE, LOWER PART OF BINDING TO EXTEND UNDER FOR SECOND LINE OF STITCHING.

No.	Plate	Name
36411		Binder
220J	6151	" Adjusting Screw
7806	6151	" " Washer
36236		" Shank
36412	6129	Binder on Shank complete, Nos. 36236,36411
		and two each 220J and 7806
190 J	6145	Binder Screw
7071	6149	" Washer
18055	6145	Feeding Foot Hinge Pin
37356		" " Plate
37357		" " Shank
37358	6129	Feeding Foot (hinged) complete, Nos. 18055
		37356 and 37357
37329	6129	Lifting Presser Foot

BINDER ON SHANK

FOR BINDING TWO PIECES OF LEATHER WITH THIN LEATHER BINDING.

No.	Plate	Name
36406		Binder

36233

6159 Lifting Presser Foot.....

And the second s

36233,121482,121483,121486 and two 207J

16		BINDER ON SHANK					17
No.	Plate	Name					BINDER (ENGLISH)
220J	6151	Binder Adjusting Screw	.1	M			
7806	6151	" " Washer				FOR IMI	TATION BINDING OF SUITCASE WORK.
36236		" Shank					
36407	6130	Binder on Shank complete, Nos. 36236,36406			No.	Plate	Name
		and two each 220J and 7806	,1	4	121475	6158	Binder Folder
190J	6145	Binder Screw			1442J	6158	" " Screw
7071	6149	" " Washer			121476	6158	" Plate
37326	6149	Feeding Foot			26617	6158	" Ribbon Tension Pin (bent)
36249	6124	Lifting Presser Foot			26618	6158	" Plate
	·	222 2210 11 20 20 1 7 20 1 1 1 1 1 1 1 1 1 1 1 1 1 1 1 1 1 1			26486	6158	" " Pin (straight)
					25734	6158	
					20104	0100	Binder Ribbon Tension complete, Nos. 26617 26618 and seven 26486
		BINDER ON SHANK			190J	6145	Binder Ribbon Tension Screw
		DINDBIT ON BIRMIT			7071	6149	" " Washer
		FOR HEAVY SEAMS.			50004B	6158	" Screw
		POR HEAVI SERME,		-	121478	6157	Feeding Foot
No.	Plate	Name			121479	6157	Lifting Presser Foot
121470	6156	Binder			121480	6157	Needle Plate for 121481
233J	6123	" Adjusting Screw	r)		121481	6157	" 121480 with 37384 and two
7806	6151	" " Washer	•	_	101701	0107	1161D
121471	6156				37384	6147	Needle Plate Thread Guard
121471	6156	" Shank			1161D	6147	" " " Screw
121472	0136				121477		
		121470,121471 and two each 233J and			1214//		Binder (English) complete, Nos. 1442J,
190J	6145	7806					25734,121475,121476,121478,121479,
7071	6149	Binder Screw					121481 and two each 190J,7071 and 50004B
36232		" Washer					00004B
36233	6159	Feeding Foot					
30233	6159	Lifting Presser Foot					
					•		BINDER (ENGLISH)
			v	;•			
		BINDER ON SHANK					FOR CANVAS WORK.
-		V 1					
		FOR OILCLOTH.	6.	-	No.	Plate	Name
				-	121482	6159	Binder
No.	Plate	Name			2 07J	6159	" Adjusting Screw
121473	6157	Binder			121483	6159	" Plate
220J	6151	" Adjusting Screw			228J	6159	" Screw
7806	6151	" Washer			36232	6159	Feeding Foot
36236		" Shank			36233	6159	Lifting Presser Foot
121474	6157	Binder (adjustable) on Shank, complete,			121485	6159	Needle Plate
		Nos. 36236,121473 and two each 220J and			121486	6159	"
		7806					11617
190J	6145	Binder Screw			37384	6147	Needle Plate Thread Guard
7071	6149	washer.			11610	6147	" " Screw
36232		Feeding Foot			121484		Binder (English) complete, Nos. 228J, 36232
26022		Tifting Dungen Post	į.	*			78077 101490 101497 101496 and bee 0077

BINDER (TRANSVERSE)

FOR BINDING LEATHER SHOES.

No.	Plate	Name
121487	6160	Binder (transverse)
50163J	6160	" Adjusting Screw
121488	6160	" Plate
1423J	6160	" Screw
36232	6159	Feeding Foot
36233	6159	Lifting Presser Foot
121490	6160	Needle Plate
121491	6160	Needle Plate 121490 with 37384 and two
		1161D
37384	6147	Needle Plate Thread Guard
11610	6147	" Screw
121489		Binder (transverse) complete, Nos. 1423J,
_		36232,36233,121487,121488,121491 and
		two 50163J

BOBBIN WINDER

(SWINGING AUTOMATIC, RIGHT HAND)

No.	Plate	Name
27540	6152	Base
15072	6150	Bobbin Position Pin
27302	6152	Frame
503560	6150	" Hinge Screw
1620J	6150	" Nut
27303	6149	" Spring
27541	6152	Pulley
•27849	6152	Spindle
27538	6152	" 27849 with 15072,27850 and 41828
•27850	6150	" Collar
41828	6150	" Pin
27306	6152	Spool Pin
27307	6152	" Stand
27308	6152	Spool Stand complete, Nos. 413E, 1562J, 2106
		10141,11241,27306,27307 and two each
		2455 and wood screws 1 in. No. 10
11241	6150	Spool Washer (cloth)
27312	6152	Stop Latch
35D	6150	" Hinge Screw
2455	6151	Tension Disc
1562J	6151	Regulating Thumb Nut
418E	6151	" Screw Stud

No.	Plate	Name
10141	6151	Tension Spring
2106	6151	* Thread Guide
27647		Bobbin Winder, Nos. 350,1620J,27302,27303, 27312,27538,27540,27541,50356D and two wood screws 1 in. No. 7
27544		Bobbin Winder (swinging automatic, right hand) complete, Nos. 27308 and 27647

BOBBIN WINDER

(SWINGING AUTOMATIC, RIGHT HAND)

FOR POWER TABLE

No.	Plate	Name
225433	3469	Bobbin Winder and Tension Bracket Base
225453	3470	Frame with 202277 and 225438
225454	3471	" Hinge Pin
202277	3471	" Oil Packing (wick)
225438	3471	" Well Cap
225455	3471	" Spring
225456	3471	" "Plunger
202473	3471	Pulley with 200380C
200380C	3471	" Set Screw
225381	3470	Spindle
225444	3471	Stop Latch
200056E ~	3471	" " Screw
225458	3471	" " Thumb Lever
225459	3471	" " " Hinge Stud
202478	3471	" " Trip Lever
200299H	3471	" " " Hinge Screw
225461	3471	Tension Bracket with 201499B
200082D	3471	" " Screw
228026		" " Washer
5105	3471	* Disc
202407	3471	" Spring
201499B	3471	" Stud
201572B	3471	" Thumb Nut
225462		Tension Bracket complete, Nos. 201572B, 202407,225461 and two 2102
22 5382	3469	Bobbin Winder (swinging automatic, right hand) complete, Nos. 200056E,200082D, 200299H,202473,202478,225381,225433, 225444,225453 to 225456,225458,225462, 228028 and two each 225459 and wood screws 3/4 in. No. 12 R.H.B

HEMMER ON SHANK

FOOT LIFTER PARTS

No. 55 9 6	Plate	Name			FOR	CANVAS,	ENAMELLED CLOTH, THIN LEATHER, ETC.
	6152	Bell Crank					
56848		" 5596 with 5599 and 5601			No.	Plate	Name
5599	6152	" " Bracket	.*	*	36262		Hemmer
178E	6150	" " Screw			220J	6151	" Adjusting Screw
5601	6151	" " Hinge Pin					" Washer
5735	6152	" "Spring			7806	6151	
5598					3 6236		* Shank
-	6152	Bell Crank complete, Nos. 5735 and 56848			3 6263	6134	Hemmer on Shank complete, Nos. 36236,36262
5670		Chain, length 26 in. to 35 in., with 56864					and two each 220J and 7806
		and 56865			190 J	6145	Hemmer Screw
No	te: W	nen ordering No. 5670, state length required			7071	6149	" Washer
4879	6151	Chain Connecting Link			37326	6149	Feeding Foot
56864	6151	" Hook (large)			36264	6134	Lifting Presser Foot
56865	6151	" (small)			30204	0104	Lifting Presser Foot
37346	6155		23	7			
		Lifting Lever with 453C					
12415	6144	Connecting Rod					
12416	6151	" " Joint				HE	MAMER (ADJUSTABLE) ON SHANK
76D	6151	" " " " Hinge		*			
		Screw					FOR CANVAS WORK.
1521E	6150	Lifting Lever Connecting Rod Lock Nut					TOTAL STREET
802D	6150	" Hinge Screw			N.	77	Nome
37390	6151	" Link			No.	Plate	Name
766D	6151				121492	6156	Hemmer Folder (lower)
		" " Hinge Screw			121493	6156	" (upper)
4727	6151	P1n			725J	6150	* (adjusting) Screw
453C	6145	" " Set Screw			121494	6156	" Shank
2763	22161	Rock Shaft			121495	6156	Hemmer (adjustable) on Shank complete, Nos.
12242	22161	" Hanger with two wood screws 1			202.00	0100	121492 to 121494 and four 725J
		in. No. 10		_	190J	~ 61 4 5	Hemmer Screw
6337	22161	Rock Shaft Lifting Bracket with two 356C.					
12243	22161	H 0 4 4	*1		7071	6149	" Washer
7125					36232	6159	Feeding Foot
	22161	Hook			36233	6159	Lifting Presser Foot
356C	6151	" " Set Screw.					
356¢	6151	" " " Set Screw		•			
2770	22161	" Stop Dog with 356C	.,	•			
356C	6151	" " " Set Screw					KNEE LIFTER PARTS
4880	22161	Rock Shaft complete, Nos. 2763,2770,7125,					TOTAL PROPERTY OF THE PROPERTY
		12243 and two each 6337 and 12242			M.	7 77 - 4 -	Mama
4881	6155	Treadle			No.	Plate	Name
4882	6152				5596	6152	Bell Crank
		" Shaft			56848		pose with soas and sont
4883	6152	" Spring			5599	6152	" " Bracket
4884	6155	" Stand			178E	6150	" " * Screw
4885	6155	Treadle complete, Nos. 4879,4881 to 4884			5601	6151	" " Hinge Pin
		and two wood screws 1 in. No. 16			5735	6152	" Spring
37392		Foot Lifter complete, Nos. 76D, 766D, 802D,			5598		
		1521E,4727,4880,4885,5598,5670,12415,				6152	Bell Crank complete, Nos. 5735 and 56848
		12416,37346,37390 and two 178E	p.	*	37346	6155	Lifting Lever with 453C
		19410,07040,07080 and two 1705			12415	6144	" Connecting Rod
					12416	6151	" " " Joint

No.	Plate	Name
76D	6151	Lifting Lever Connecting Rod Joint Hinge
		Screw
1521E	6150	Lifting Lever Connecting Rod Lock Nut
802D	6150	" " Hinge Screw
37390	6151	" Link
766D	6151	" " Hinge Screw
4727	6151	" " Pin
453C	6145	" Set Screw
2763	22161	Rock Shaft
7539	22161	" " Hanger with two wood screws 1
		in. No. 10
2765	22161	Rock Shaft Knee Arm
2766	22161	" " " Hub with 356C
356C	6151	" " " Set Screw
2768		Rock Shaft Knee Arm complete, Nos. 2765 to
		2767
2767	22161	Rock Shaft Knee Plate with 356C
356C	6151	" " " Set Screw
6337	22161	" Lifting Bracket with two 356C
2778	22161	" " " Hook
356C	6151	" " " " Set Screw.
356C	6151	" " " Set Screw
2770	22161	" " Stop Dog with 356C
3560	6151	* * " Set Screw
12250	22161	Rock Shaft complete, Nos. 2763,2768,2778,
		6337 and two each 2770 and 7539
37393		Knee Lifter complete (power table or
		stand) Nos. 76D,766D,802D,1521E,4727,
		5598,12250,12415,12416,37346,37390 and
		two 178E

NUMERICAL LIST OF PARTS

No.	Plate	Name
35D	6150	Bobbin Winder Stop Latch Hinge Screw for
		27647
76D	6151	Lifting Lever Connecting Rod Joint Hinge
		Screw for 37392 and 37393
79C	6143	Arm Top Cover Hinge Screw
144D	6143	" Shaft Screw
145E	6109	Shuttle Race Screw
155C	6112	Needle Bar Connecting Stud Set Screw for
		37332
165D	6145	Feed Regulator Lever Cap Screw
178F	6103	" Bar Guide Bracket Cap Screw
178F	6103	" Socket Joint Cap Screw
178E	6150	Bell Crank Bracket Screw for 37392 and
		37393
190J	6145	Binder Ribbon Tension Screw for 121477
190J	6145	" Screw for 36237,36242,36245,36248,
		36252,36256,36270,36407,36410 and 36412
190J	6145	Feeding Foot Screw
190J	6145	Hemmer Screw for 36263 and 121495
190J	6145	Lifting Presser Foot Screw
190J	6145	Tension Releasing Lever Connection Exten-
		sion Screw
207J	6159	Binder Adjusting Screw for 121484
212D	6103	Feed Bar Bell Crank Cap Screw
212D	6103	" " " Slide Block Cap Screw
	•	for 37348
213D	6145	Lifting Presser Bar Connecting Link Cap
	<u>_</u>	Screw
219F	6143	Face Plate Screw
220J	6151	Binder Adjusting Screw for 36237,36242,
		36407,36410,36412 and 121474
220J	6151	Hemmer Adjusting Screw for 36263
226J	6148	Oscillating Shaft Crank Slide Block Cap
		Screw for 19449
228J	6159	Binder Screw for 121484
233J	6123	" Adjusting Screw for 36245,36248,
	-	36252,36256,36270 and 121472
2331	6145	Needle Bar Thread Guard Screw
284D	6145	Guide Thumb Screw
330D	6145	Feed Regulator Lever Clamp Screw for 37319
330D	6145	pegment perem
356C	6151	Rock Shaft Lifting Bracket Hook Set Screw
2000	03.53	for 6337
3 560	6151	Rock Shaft Lifting Bracket Set Screw for
		6337

No.	Plate	Name
356C	6151	Rock Shaft Stop Dog Set Screw for 2770
356C	6151	" " Knee Arm Hub Set Screw for 2766
356C	6151	" " Plate Set Screw for 2767
391J	6148	Shuttle Bobbin Case Position Plate Screw
0010	0.1.20	for 37374 and 37412
418E	6151	Bobbin Winder Tension Screw Stud for 27308
430C	6143	Arm Shaft Flanged Bushing (front) Set
	72.10	Screw
430C	6112	Thread Take-up Lever Link Hinge Pin Set
		Screw
446C	6150	Thread Take-up Spring Regulator Set Screw.
448C	6143	Arm Shaft Flanged Bushing (back) Set Screw
448C	6143	Balance Wheel Set Screw for 4370
448C	6143	Oscillating Rock Shaft Hinge Pin Set Screw
453C	6145	Lifting Presser Bar Lifting Bracket Set
		Screw for 37328
453C	6145	Lifting Lever Pin Set Screw for 37346
457C	6149	Oscillating Shaft Crank Set Screw for
		37386,
4 620	6149	Shuttle Driver Set Screw for 37372
591F	6148	" Tension Regulating Screw for
		224841
592E	6148	Shuttle Bobbin Case Latch Stop Screw for
0405	03.00	224841
648D	6109	Shuttle Race Back Spring Screw for 37374
690 E	6112	and 37412 Thread Take-up Crank Wedge Screw
691F	6145	Needle Plate Screw
725J	6150	Hemmer (adjusting) Screw for 121495
725J	6150	Shuttle Race Slide Spring Screw for 121433
1200	0100	for 78-3 Machine
748E	6143	Arm Screw (back)
766D	6151	Lifting Lever Link Hinge Screw for 37392
7002	0101	and 37393
775E	6112	Needle Bar Connecting Link Cap Screw
794E	6112	" " Adjusting Screw
	V110	for 37331
802D	6150	Lifting Lever Hinge Screw for 37392 and
	••••	37393
808F	6145	Needle Clamp Screw for 4303
85 4E	6143	Arm Screw (front)
858C	6145	Needle Bar Crank and Feed Cam Set Screw
		for 37333
878J	6149	Oscillating Rock Shaft Hinge Pin Oil Hole
		Stop Screw
896C	6143	Crank Connecting Rod Cap Screw for 20197
908C	6143	" " Hinge Screw
910C	6150	Thread Retainer Set Screw

No.	Plate	Name
988C	6148	Oscillating Shaft Crank Slide Block Screw
		Štud for 19449
1053D	6109	Shuttle Race Cap Screw for 37405
1057E	6145	Feed Regulator Lever Clamping Screw for 37318
1065C	6145	Needle Bar Crank and Feed Cam Position
10000	0140	Screw for 37333
1160D	6149	Shuttle Race Cover Screw for 78-2 Machine.
1161D	6147	Needle Plate Thread Guard Screw for 37381, 37382,121481,121486 and 121491
1210E	6149	Pressure Regulating Thumb Screw
1274C	6149	Tension Screw Stud for 37404
1423J	6160	Binder Plate Screw for 121489
1442J	6158	" Folder Screw for 121477
1497C	6103	Feed Bar Bell Crank Bracket Set Screw for 37379
1518J	6148	Oscillating Shaft Crank Slide Block Screw
10100	02.0	Stud Nut for 37386
1521E	6150	Lifting Lever Connecting Rod Lock Nut for
		37392 and 37393
1521D	6126	Binder Roller Nut for 36270
1560C	6149	Tension Regulating Thumb Nut for 37404
1562J	6151	Bobbin Winder Tension Regulating Thumb Nut
		for 27308
1619E	6143	Crank Connecting Rod Hinge Screw Nut
1620J	6150	Bobbin Winder Frame Hinge Screw Nut for 27647
1813	6145	Feed Regulator Crank Roller and Stud for
1010	0140	37317
1835	6126	Binder Roller for 36270
2049	6145	Feed Regulator Crank Pin
2049	6145	Oscillating Shaft Crank Pin
2049	6145	Shuttle Driver Pin
2102	6149	Tension Disc for 37404
2102	3471	Bobbin Winder Tension Disc for 225462
2103	6149	Tension Spring for 37404
2106	6151	Bobbin Winder Tension Thread Guide for
		27308
2455	6151	Bobbin Winder Tension Disc for 27308
2523	6148	Shuttle Bobbin Case Position Finger Rivet
		for 224840
2531	3109	Shuttle Race Back for 37374 and 37412
2532	6109	" Position Pin for 37374
		and 37412
2533	6109	Shuttle Race Back Spring for 37374 and 37412
2763	22161	Rock Shaft for 4880 and 12250
2765	22161	" Knee Arm for 2768

No.	Plate	Name
2766	22161	Rock Shaft Knee Arm Hub with 356C, for
		2768
2767	22161	Rock Shaft Knee Plate with 356C, for 2768.
2768		Rock Shaft Knee Arm complete, Nos. 2765 to
		2767, for 12250
2770	22161	Rock Shaft Stop Dog with 356C, for 4880
		and 12250
2778	22161	Rock Shaft Lifting Bracket Hook for 12250.
2827	6143	Face Plate Thread Guard (lower) with 8505,
		for 37306
2973	6148	Shuttle Bobbin Case Latch Lever for 15141.
2974	6148	Fulcrum
		Pin, for 15141
2975	6148	Shuttle Bobbin Case Latch Spring for
2996	6148	224841
3094	6112	Shuttle Bobbin for 37855
4302	6147	Thread Take-up Crank Wedge
4303	6147	" Clamp with 808F
4307	6153	Shuttle Race Slide Spring for 12432, for
4007	0100	78-3 Machine
4370	6154	Balance Wheel, heavy rim, 2 3/4 in. pulley
40,0	0.104	with two 448C
4430	6143	Arm Top Cover Friction Washer
4727	6151	Lifting Lever Pin for 37392 and 37393
4784	6146	Oscillating Rock Shaft Oil Pad for 24105
4879	6151	Chain Connecting Link for 4885
4880	22161	Rock Shaft complete, Nos. 2763,2770,7125,
		12243 and two each 6337 and 12242, for
		37392
4881	6155	Treadle for 4885
4882	6152	" Shaft for 4885
4883	6152	" Spring for 4885
4884	6155	" Stand for 4885
4885	6155	Treadle complete, Nos. 4879,4881 to 4884
		and two wood screws 1 in. No. 16, for
		37392
5596	6152	Bell Crank for 56848
5598	6152	Bell Crank complete, Nos. 5735 and 56848,
		for 37392 and 37393
5599	6152	Bell Crank Bracket for 56848
5601	6151	" Hinge Pin for 56848
5670		Chain, length 26 in. to 35 in., with 56864
Egot	6140	and 56865, for 37392
5681	6146	Needle Bar
5735	6152	Bell Crank Spring for 5598
6337	33191	Rock Shaft Lifting Bracket with two 356C,
		for 4880 and 12250

PLATE 6109-FULL SIZE

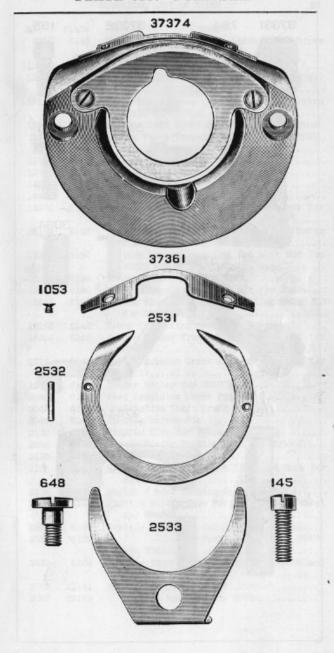


PLATE 6112-FULL SIZE

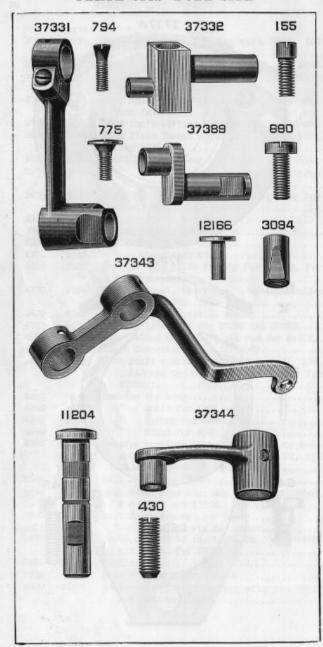



PLATE 6120-ONE-HALF SIZE



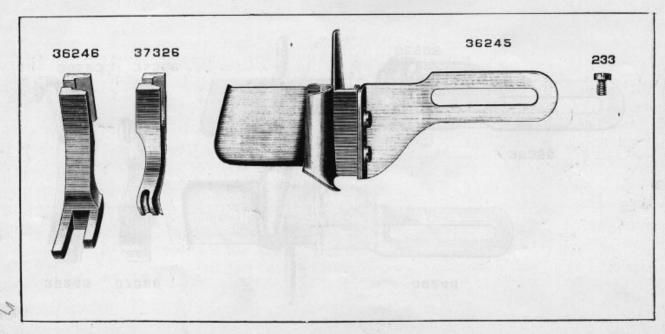
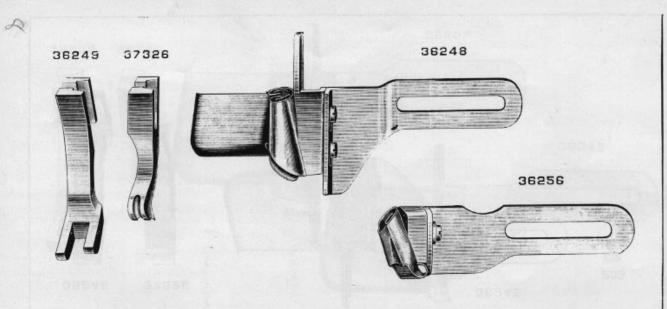
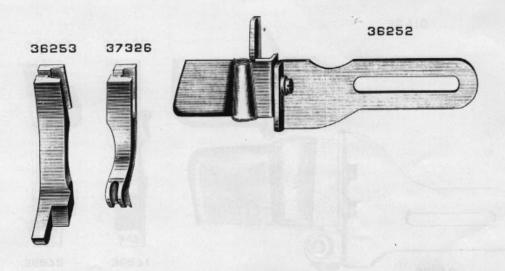
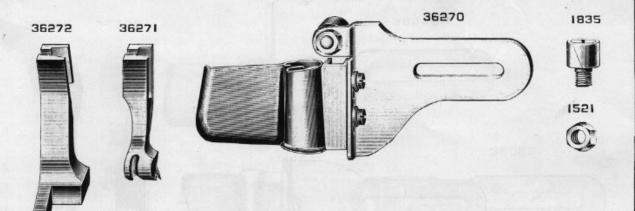
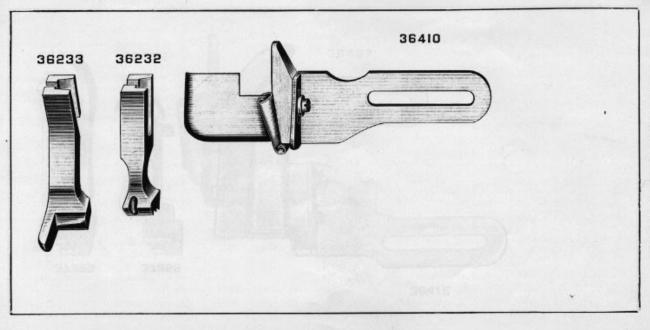


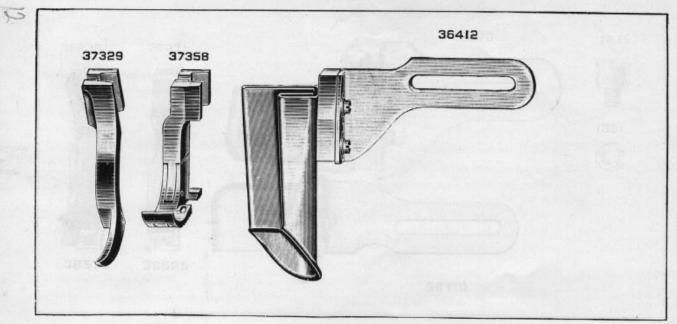
PLATE 6123-FULL SIZE

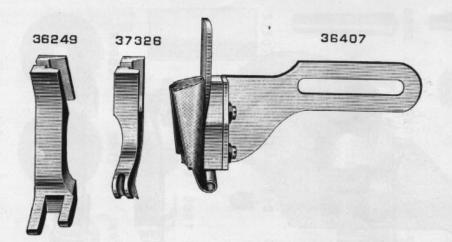












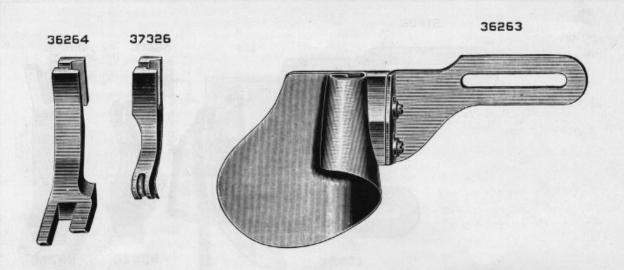

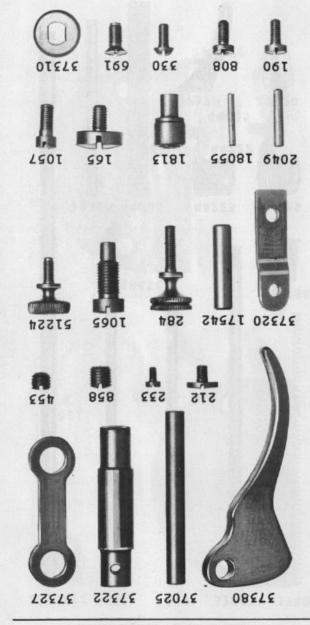
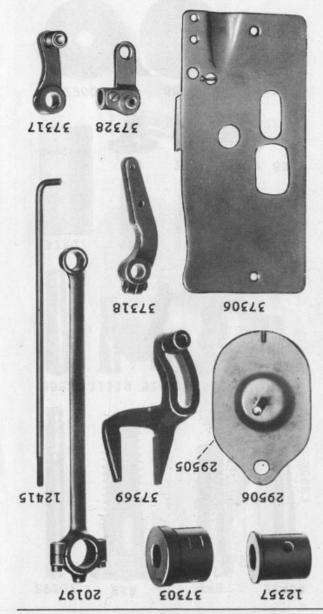



PLATE 6143-FULL SIZE








41














PLATE 6150-FULL SIZE




PLATE 6151-FULL SIZE




PLATE 6152-ONE-HALF SIZE



PLATE 6153-ONE-HALF SIZE





PLATE 6154-ONE-FOURTH SIZE



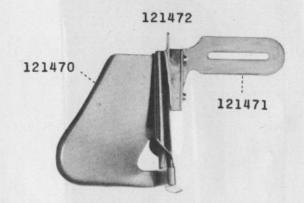
4370



PLATE 6155-ONE-FOURTH SIZE



PLATE 6156-ONE-HALF SIZE




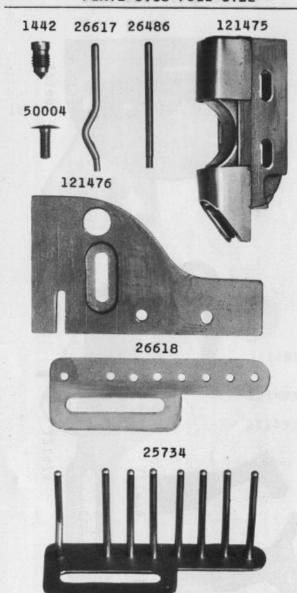


PLATE 6158-FULL SIZE



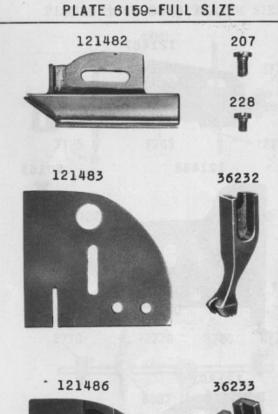





PLATE 6160-FULL SIZE

121487



V




PLATE 22161-ONE-FOURTH SIZE

